


NO MIC

YOUR FLOORING GUIDE

To make choosing your new floor as straightforward as possible, every Colonia image has been given a design reference code for easy identification and a 1-3 star rating. These ratings have been developed to give you an indication of the complexity of each design, and the level of pre-cutting required.


Whether you are looking to add details and highlights, mix and match multiple shades, or push boundaries with a bespoke design floor, Colonia Luxury Vinyl Tiles are ideal! The flooring designs shown throughout the brochure are only a snapshot of what you can achieve. If you have your own unique concept in mind, your flooring provider will be able to offer further advice.



STANDARD

(no cutting)

 (\bigstar)



ST (ba

**


you're at home

Colonia has been carefully designed to ensure you feel at home. We have carried out extensive design, trend and performance research to ensure we offer a range of beautiful, desirable and practical floor coverings. Ideally styled for a wide range of home interiors, this brochure contains lots of ideas and creative photography to inspire an array of styles and tastes. Even more inspiration can be found online at **polyflor.com**.

Colonia has been constructed to withstand the demands of busy lifestyles. Each plank and tile features a protective polyurethane reinforcement treatment to ensure any inevitable spills and crumbs can be easily wiped or swept away. What's more, free product samples of the Colonia shades are available, see page 76 for further details.

Front couer: 4438 Cliff Top Oak Straight laid (Design ref: 103) Back couer: 4433 New England Elm Straight laid (Design ref: 102)





BESPOKE (complex cutting)







WOOD

06

Presenting a carefully balanced palette of classic and contemporary timber designs.

STONE

38

Combining beauty and practicality with a choice of stunning man-made and natural designs.



CREATE YOUR LOOK

62

Choose your favourite Colonia shades, select any additional inlay accessories and start planning your flooring layout.

YOUR COLONIA FLOOR

76

Here we guide you through the final selection process. Order samples, find your local Colonia retailer and learn how to care for your floor after installation.







Cliff Top Oak 4438









WOOD

This design intentionally features a strong pattern and/or colour variation to accurately replicate natural timber



Hampton Oak 4439







WOOD

11

This design intentionally features a strong pattern and/or colour variation to accurately replicate natural timber





Nordic White Oak 4436







WOOD



Winchester Oak 4452







WOOD



New England Elm 4433








WOOD



Coastal Driftwood 4453









WOOD



Oxford Maple 4431








WOOD



Mountain Alder 4401









WOOD



Golden Koa 4403






WOOD 24

WOOD



English Oak 4435







WOOD



Schoolhouse Oak 4434







WOOD 28

WOOD



Woodland Oak 4411








WOOD



Virginia Walnut 4432





WOOD



Fired Oak 4454





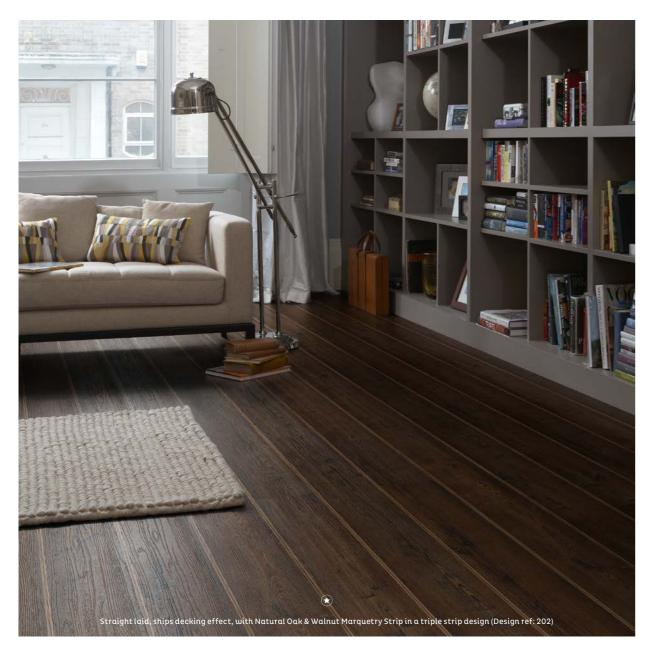


WOOD 35

This design intentionally features a strong pattern and/or colour variation to accurately replicate natural timber



Kings Oak 4437






WOOD 36

WOOD








Stencilled Concrete 4526



STONE

This design features a strong pattern and/or colour variation






Silvered Concrete 4527



STONE





Natural Limestone 4536




STONE





Balmoral Grey Slate 4534



STONE 46

STONE








STONE 48

Cottage Yorkstone 4531

STONE






Fossil Limestone 4537



STONE







Glazed Metalstone 4533



STONE 52

STONE





Quarried Millstone 4532



STONE





Refined Concrete 4528




STONE





Welsh Raven Slate 4535



STONE 58 STONE



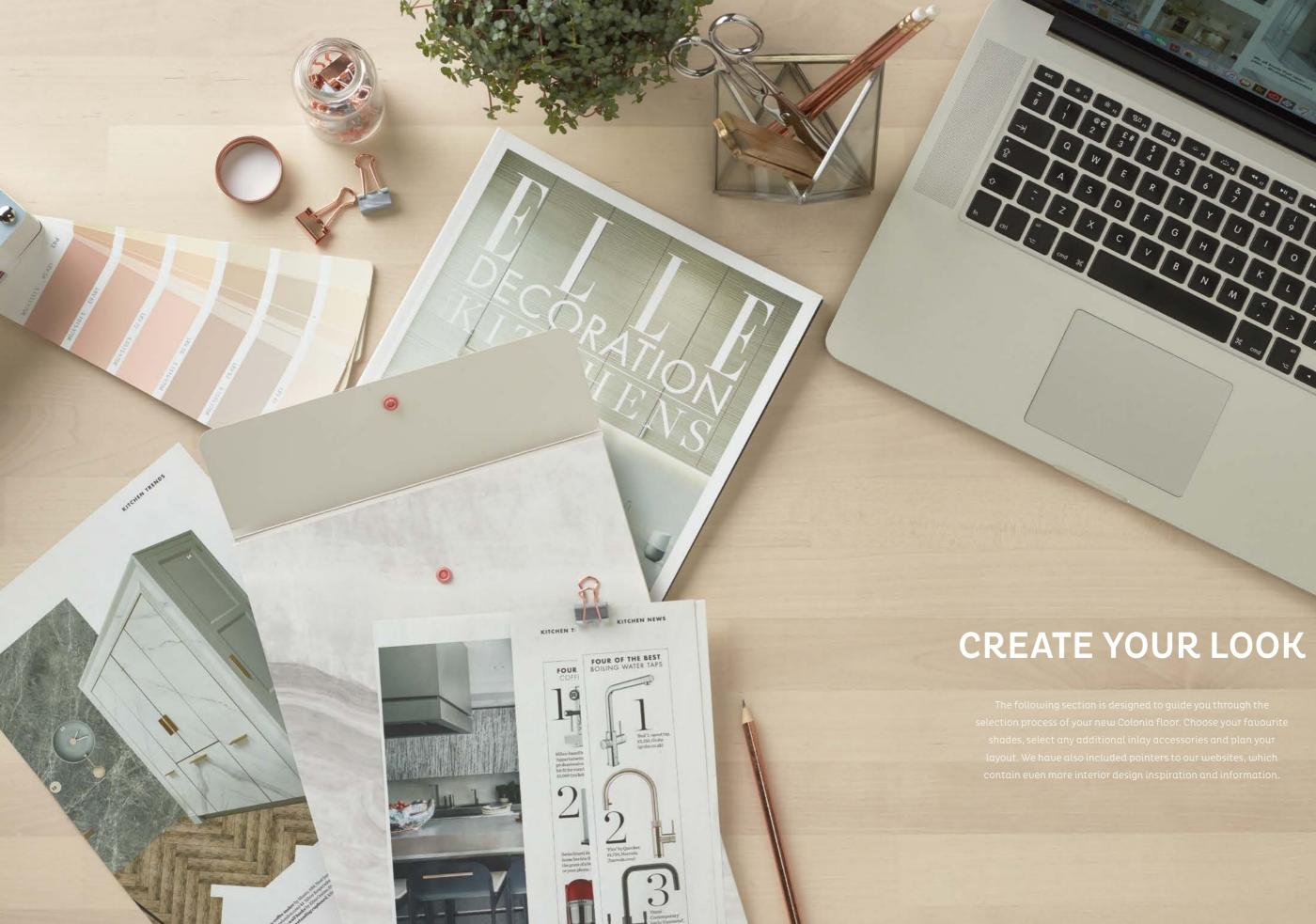


Imperial Black Marble 4515



60

STONE



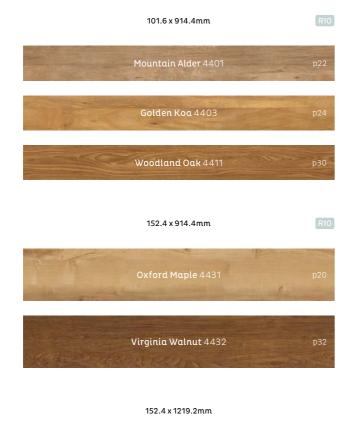
The R values shown denote a ramp test result, which is an ex-factory measure of slip resistance. For safety flooring with sustainable wet slip resistance, refer to the Polysafe and Expona Control ranges.



WOOD

Accurate authenticity is at the heart of the Colonia wood collection, representing the allure, distinction and unpredictability of natural timber. To replicate these materials, the products may contain knots and variation in markings as part of their design.

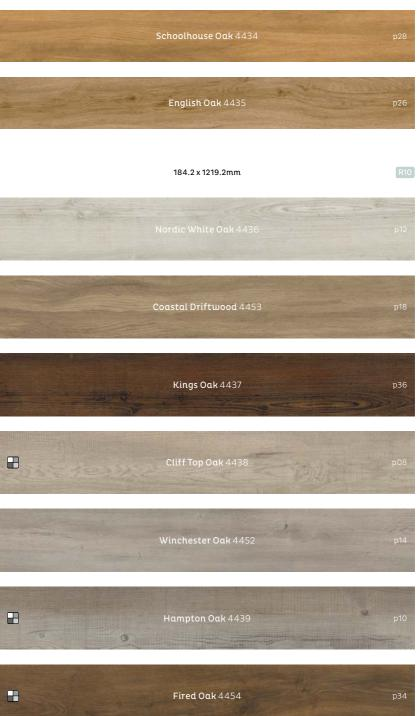
Although we endeavour to ensure our brochure print process represents the true colour of the products, we recommend you view an original sample of your selected designs which we shall be pleased to supply, free of charge. Either visit polyflor.com and follow the samples link or call the dedicated Polyflor Samples Hotline on +44 (0)161767 2551.




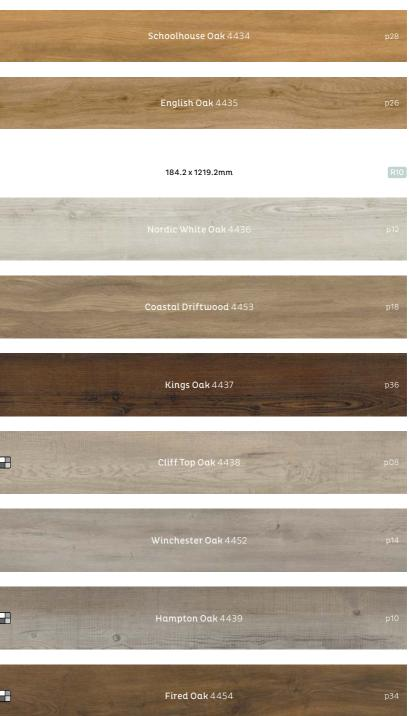


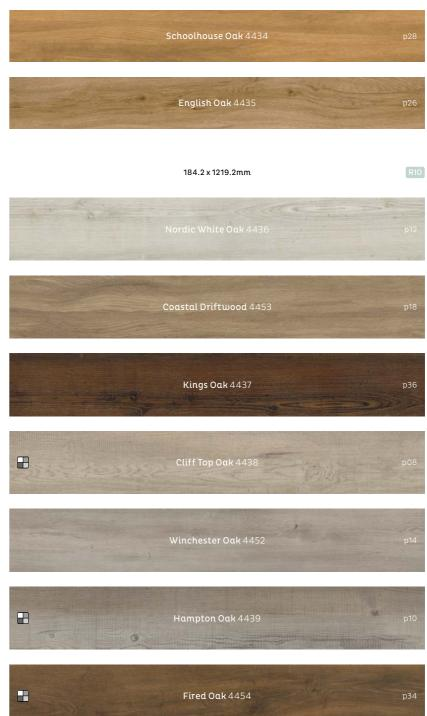
R10

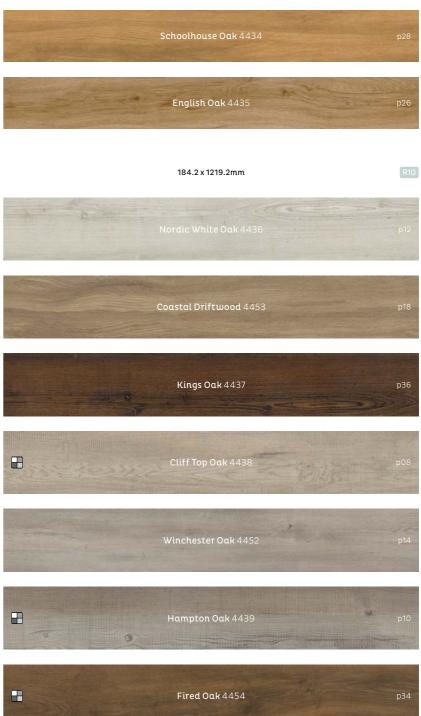


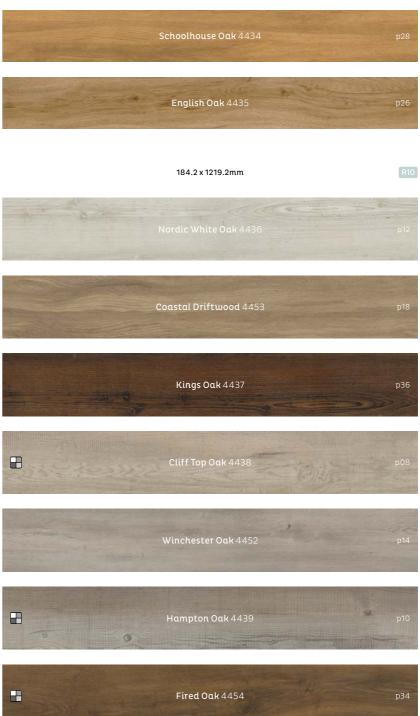


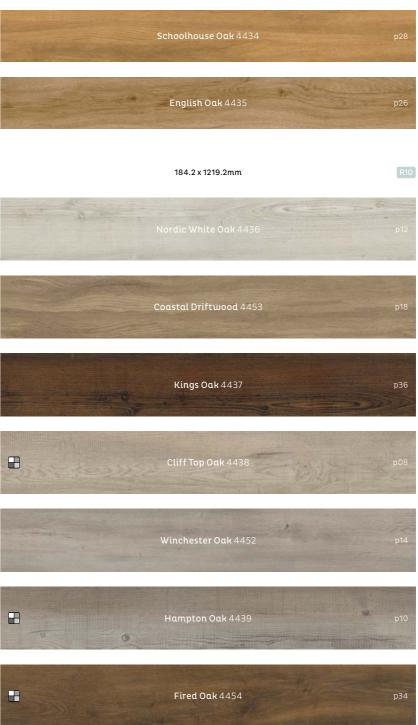












CREATE YOUR LOOK


CREATE YOUR LOOK 64

152.4 x 1219.2mm (Continued)



The R values shown denote a ramp test result, which is an ex-factory measure of slip resistance. For safety flooring with sustainable wet slip resistance, refer to the Polysafe and Expona Control ranges.





Although we endeavour to ensure our brochure print process represents the true colour of the products, we recommend you view an original sample of your selected designs which we shall be pleased to supply, free of charge. Either visit polyflor.com and follow the samples link or call the dedicated Polyflor Samples Hotline on +44 (0)161767 2551.

CREATE YOUR LOOK



STONE

Colonia reflects the undoubted beauty of stone, slate and man-made materials with a sophisticated and tailored collection of tiles. The detailing and natural intricacies are sympathetically represented to ensure authenticity, therefore the products may contain variation in markings as part of their design.



304.8 x 304.8mm

R10



CREATE YOUR LOOK

304.8 x 304.8mm (continued)




457.2 x 457.2mm

R10



INLAY ACCESSORIES

We offer an exclusive selection of inlay accessories that have been purposefully designed to enhance each shade within the Colonia collection.













CREATE YOUR LOOK

Cross Grain Marquetry Strips

Grouting Strips

Typically laid between stone tiles, grouting strips can be used as a subtle close-to-tile colour addition to your floor, or you can select a lighter or darker shade to create a contrasting effect.



1011 Classic Oak **1012** Walnut Strip size: 25mm x 914mm



Marquetry Strips

These strips are ideal for laying between planks to create designs such as ships decking, perimeter borders or highlighting room features like fireplaces and island units.



Design Tip:	It is worth noting that although the Grouting Strips are ideal for the stone tiles and the Marquetry Strips
	suit the wood planks, they can be mixed and matched between tiles and planks to further create a unique look.
Note:	As the Grouting, Marquetry & Cross Grain Marquetry Strips are cut from natural wood and stone designs,
	there will be variation in markings and decoration.


Feature strips bring a bold statement look to both planks and tiles. Create a focal point or use as a metallic highlight for a striking luxurious finish.

0026 Gold 0025 Silver

0032 Cream

Running across the natural wood grain, these eye catching strips create a distinct effect when used individually or in varied combinations.

Strip size: 10mm x 914mm



2512 Walnut

Feature Strips

Strip size: 5mm x 1000mm

0028 Black

0031 Brown

CREATE YOUR LOOK

Key:

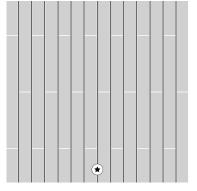
DESIGN FLOOR LAYOUTS

WOOD DESIGN FLOORS

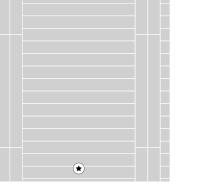
These linear drawings show a selection of creative designs to help inspire you when choosing your new Colonia floor. From straight laid designs to bespoke flooring patterns, you can put your ideas into practice down to the last detail.




As with the wood design floors, the Colonia stone designs provide the ultimate in versatility, offering exciting format, colour and texture combinations. The below illustrations provide you with a wide creative scope to help you achieve a beautiful floor installation.




Straight laid plank with strip between each length ('ships decking' effect) Laid either formal or staggered



Double plank tramlines



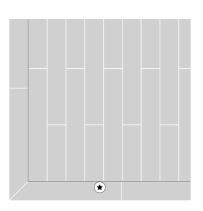
Straight laid




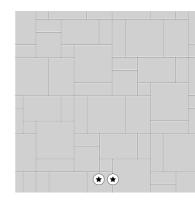



Half cut tiles in brickwork, with inlay strip











Random stone design with inlay strip


Third length plank herringbone

Full plank perimeter with inlay strip

Basket weave design

CREATE YOUR LOOK 72

STONE DESIGN FLOORS



Three tiles installed together, with an inlay strip surround

5 STEP GUIDE TO YOUR PERFECT FLOOR

1 BE INSPIRED

The first stage of designing an interior is refining your ideas and planning your finished look.

2 SELECT YOUR FLOOR

Browse our brochure, shadecards and retail presenters at your leisure and make a shortlist of your favourite designs. Our room visualiser is also available to help you picture any design instantly, in every room of your home.



3 ORDER FREE SAMPLES


Free samples of each shade are available to order through our website **polyflor.com** or call the dedicated Polyflor Samples Hotline on +44 (0)161 767 2551.

4 DISCUSS YOUR PROJECT

It is always useful to be prepared when visiting your local flooring retailer. Start by providing a rough guide of the room shape and measurements. Be sure to bring your shortlist of chosen designs, including shade name and number.

5 FNJOY YOUR NEW FLOOR

We want you to enjoy your floor for years, so we have prepared a list of top tips to help you keep your floor looking as good as new, see full brochure for more details.



Simply take a photo of the area you are renovating and select your new floor at the touch of a button. Visualise any of the Colonia range now. Visit polyflor.com/visualiser



CREATE YOUR LOOK 74

ONLINE SUPPORT

View even more Colonia interiors along with other inspiring Polyflor flooring ranges for the home on our website **www.polyflor.com** You can browse through several pages of inspirational photography in our downloadable brochures, as well as order samples on the go!

> More detailed product and technical information on all collections within the Polyflor portfolio is also available.

PICTURE IT INSTANTLY




CREATE YOUR LOOK

ORDERING SAMPLES

Although we endeavour to ensure the highest quality in our brochure print process, it is only possible to give a provisional representation of the true product colour. For final shade selection we highly recommend you view an original sample of your favourite designs, which is why we offer a complimentary sample service.

Sampling your choice of flooring before you buy and trying it out in your home also ensures you find the exact product you are looking for. To order a free sample of any Colonia colour, visit either of our websites or call the dedicated Polyflor Samples Hotline on +44 (0)161 767 2551.

www.polyflor.com



YOUR COLONIA FLOOR 76

ORDERING YOUR COLONIA FLOOR

Polyflor products are readily available worldwide through our wide network of supporting agents and wholesale partners. Your flooring retailer or supplier should be able to source your selected Colonia product through their existing supply chain. Should you have any issues finding a local stockist feel free to email us at pahteam@polyflor.com and we will be happy to help.



Tip: It's always useful to be prepared when you visit your Colonia retailer, so why not draw up an outline of your project providing a rough guide to room shape and measurements. Be sure to bring along a short list of your favourite Colonia designs, including both the shade names, numbers and any design floors that have caught your eye.

For general information on your specific project, speak with your local Colonia provider. If you require detailed technical data, contact Polyflor Customer Technical Services on +44 (0)161767 1912 or email tech@polyflor.com

General enquiries

FLOORCARE

Each product in the Colonia collection features a polyurethane reinforcement (PUR), providing protection against everyday wear ensuring long-term performance of your floor. We want your new Colonia floor to be a design and functional feature for many years to come, so below we have laid out the following quidelines:

Do:

Don't:

- ✓ Install barrier mats at entrances to pick up grit and moisture. (Note, some rubber-backed mats may discolour the floor)
- Ensure your furniture is fitted with protective pads where necessary to prevent scratches.
- Vse protective cups under heavy furniture to prevent indentation.
- Remove spillages as quickly as possible to reduce risk of staining and causing slip hazards.
- Always use clean equipment when maintaining your floor.
- Regularly trim pets claws as these can cause fine scratches.

Initial cleaning after your new floor has been installed:

- Avoid walking on the floor for at least 24 hours following completion of installation.
- Sweep or vacuum to prevent loose dirt or grit from scratching the floor.
- Polishing your floor can be beneficial to help prevent slight surface scratches and to provide further protection.

Day to day cleaning:

the floor.

• Sweep or vacuum the floor to remove loose dirt, grit or dust.

X Use abrasive liquids or metal scouring pads as

detergents, washing up liquids, soap powders, bleach, furniture polishes, petroleum based

products, pine gels, stain removers or highly

coloured products. Such products may make

X Drag furniture with unprotected feet across

the floor slippery or cause permanent damage.

these can damage the floor.

X Clean the floor with solvents, caustic

- Use clean mops and neutral cleaning solutions to regularly clean your floor.
- Mop the floor evenly.
- Collect any excess liquid in a mop bucket.
- Rinse the floor with clean water and allow to dry.



Colonia is resistant to everyday dirt, dust and soil.



Crumbs can be simply swept away.



accidental splashes and temporary surface water.



Polyflor at Home Floor Care Kits are available to order through your retailer.





The Colonia collection of luxury vinyl tiles has been developed to meet the highest technical specification of its type. Ideal for all areas of the home, the products ensure high performance and optimum style. Compared with many alternative flooring options, Colonia will under normal conditions resist household stains, will not crack, chip or splinter. The manufacturers of Colonia are confident that the high quality products will provide many years of valuable service. All products purchased from the range are guaranteed for 7 years against normal wear and tear in the recommended environment, provided that they have been fitted correctly and maintained in accordance with the manufacturer's instructions. Full terms and conditions of the guarantee are available on request from your flooring wholesaler or Polyflor Ltd.

GUARANTEE







7 Year Product Guarantee

YOUR COLONIA FLOOR

BEAUTIFULLY SUSTAINABLE

Beautiful, stylish and sustainable; Colonia ticks all the boxes, achieving small footprint design. From the sustainable materials used, which are safe, non-toxic and responsibly sourced, through to its low maintenance regime (using less water, energy and chemicals) which is better for the environment and your pocket. Colonia is completely recyclable: Offcuts can be recycled back into new Polyflor flooring, whilst used uplifted flooring can be repurposed into traffic cones.



Good to Know

Polyflor is ISO 14001, ISO 9001 and SA 8000 certified, ensuring the best environmental, quality and ethical performance. Furthermore, Polyflor is the only floor covering manufacturer to achieve BES 6001 certification for Responsible Sourcing.

Colonia is environmentally accredited and achieves a BRE (Building Research Establishment) A rating for its performance and minimal effect on the environment.

Colonia luxury vinyl tiles include 40% recycled content, 76% natural content and are phthalate-free. Our packaging also contains recycled content and can be recycled.


The whole collection is certified very low for VOC emissions, for healthier indoor air quality and comfort.



For more information on our pledge to sustainability and our ongoing performance, visit www.polyflor.com/sustainability

YOUR COLONIA FLOOR





The following table features technical details, if you require any further information contact Polyflor Customer Technical Services on +44 (0)161 767 1912, or email tech@polyflor.com

CHARACTERISTICS	COLONIA	CHARACTERISTICS	COLONIA	
General performance ISO 10582 (EN 649)	Conforms	Light fastness* ISO 105-B02 (Method 3)	≥6	
Finish	PUR	Reaction to fire	Class Bfl-S1	
Total weight ISO 23997 (EN 430)	3680 g/m ²	EN 13501-1 Static Electrical Propensity		
Use area ISO 10874 (EN 685)	22	EN1815 Slip resistance**	≤2.0kV Classified as 'antistatic'	
Gauge ISO 24346 (EN 428)	2.0mm	EN 13893 DIN 51130 / DIN EN 16165 Ann. B AS 4586	Class DS R10 R10	
Wear layer thickness ISO 24340 (EN 429)	0.2mm	For safety flooring with sustainable wet slip resistance, refer to Expona Control or the Polysafe ranges		
Plank size ISO 24342 (EN 427) and packaging details	36 @ 101.6 x 914.4mm = 3.34m ² 24 @ 152.4 x 914.4mm = 3.34m ² 18 @ 152.4 x 1219.2mm = 3.34m ² 15 @ 184.2 x 1219.2mm = 3.37m ²	VOC emissions	Indoor Air Comfort Gold - Eurofins Certified product AgBB - Pass FloorScore - Certified	
Tile size ISO 24342 (EN 427) and packaging details	36 @ 304.8 x 304.8mm = 3.34m² 18 @ 304.8 x 609.6mm = 3.34m² 16 @ 457.2 x 457.2mm = 3.34m²	Responsible Sourcing BES 6001	Finnish M1 - Certified Very good	
Residual indentation	≤0.05mm	SA 8000	Approved factory	
ISO 24343-1 (EN 433)	20.031111	Resistance to chemicals ISO 26987 (EN 423)	Good***	
Abrasion resistance EN 649	Group T	Castor chair (continuous use)	Suitable	
Dimensional stability ISO 23999 (EN 434)	<0.10% max	ISO 4918 (EN 425) Underfloor heating	Suitable, max. 27°C	

** For clarification regarding slip resistance, consult Polyflor.

*** Resistant depending on concentration and time of exposure. In case of increased impact of oils, grease, acids, alkalis and other aggressive chemicals, please contact us.

Product construction



(1) The Polyurethane Reinforcement (PUR)

Thanks to a factory-applied polyurethane reinforcement (PUR), there is less work for you to do to care for your floor.

2 The Wear Layer

This transparent, extremely dense layer is hard-wearing and protects the decoration of the product. This allows the surface embossing to create a highly authentic effect.

(3) The Decoration Layer

Each design has been specifically developed for Colonia by means of extensive trend research and the commissioning of experienced product designers.

(4) The Stabilisation Layer

Improved dimensional stability is achieved by minimising the effect of surrounding physical properties (e.g. temperature fluctuations).

5 The Load-Bearing Layer

The basis for the long service life and high performance of Colonia.

Colonia is a top quality vinyl flooring in tile and plank formats. Each layer has been thermally pressed by means of innovative technologies for ultimate performance.

Sample Service +44 (0)161 767 2551



YOUR COLONIA FLOOR

COLONIA

POLYFLOR™ INTERNATIONAL

Polyflor India Pvt Ltd. Tel: +91 22 4023 2485 E-mail: info@polyflor.co.in

Ireland Polyflor Ireland Tel: +353 (1) 864 9304 E-mail: salesireland@polyflor.com

Malaysia Polyflor Martex Tel: 1300 80 7788 F-mail: sales@polyflor

.130 mail: sale Middle East Polyflor FZE Tel: +971 50 406 811 E-mail: aelwakil@pr W Zealand For New 7 0 76

Norway Tel: +47 23 00 84 00 E-mail: firmapost@polyflor.no

Polflor Sp. Z.o.o Tel: +48 (0) 61 820 3155 E-mail: polyflor@polflor.com.p

South Africa Poly Sales Africa (Pty.) Ltd. Tel: +27 (0) 11 609 3500 E-mail: info@polyflor.co.za

Spain Polyflor Ltd. Tel: +34 619 949 054 E-mail: info@polyflor.c Sweden FalckDesign AB Tel: /46 (0) 300 1582/ E-mail: info@talck.doci



POLYFLOR[™] HEAD OFFICE

POLYFLOR LTD

UK SALES DIRECT: +44 (0)161767 112

+44 (0)161 767 1913 +44 (0)161 767 1912 RECEPTION: E-MAIL:

+44 (0)161 767 1111 INFO@POLYFLOR.COM



mesHali FLOORING

