amtico signature Achieve Original Premium LVT flooring UK made to order 1 mm wear layer

Contents The Signature Story 8 10/ New Palettes Ways to Specify 14 The Signature Collection 16 Signature Planks and Tiles 18 Wood 20 Stone 34 Abstract 54 66 Entryway **Laying Patterns** 68 Fusion Parquet 70 Block Parquet 76 82 Wave Parquet Parquet 88 94 Pleat 100 Halcyon Pleat Ribbon Pleat 106 Basket Weave 112 Castel Weave 118 French Weave 124 Arrow 130 Polygon Key 136/ 142 Frame 148 Staggered Block 154 Key Stone Check 162 Flagstone 168 Woven 174 180 Edge Aspekt 186 Random Stone 194 Passo/ 200 Muralist 206 Simple Patterns 212 214 Projects Bespoke 222 **Technical Information** 232

Fulfil your creative ambition with Amtico Signature.

A collection of extraordinary floors ready to bring your space to life.

Extended palettes including unique laying patterns, colours and textures.

And the technical support to follow wherever your imagination leads.

The Signature Collection.

3

Unique Palettes

Signature Laying Ways to Specify Patterns





Continuous improvement

For more than 50 years, we've been combining design innovation with the highest-quality manufacturing.

Amtico Signature continues to push the boundaries, to help you achieve original.







BRITISH

We're not just made in Britain, we're designed, innovated, and manufactured here. From our proud heritage comes an agile service and sustainable supply chain.



Why choose Amtico Signature?

Three reasons why Amtico is the ultimate creative partner.

1 UK manufacturing excellence

Every Amtico Signature floor is made to order by our expert teams in Coventry, UK. We continually invest in new technology so our floors remain of the highest quality, and we can introduce more intricate and detailed laying patterns. We also invest in our workforce, upskilling our specialists to international standards and developing new apprenticeship schemes.

2 British design innovation

Because our in-house design team constantly analyse commercial design trends and specifier feedback, they can develop useable flooring designs that will ignite your imagination and meet the ever-shifting challenges of your sector.

Experienced service and support

At every stage of our collaboration, we speak your language. From product selection to on-site installation and maintenance advice, a dedicated specialist with experience in your sector will make sure your project runs smoothly.

Making an impact, just not on the environment

We've built our name pioneering innovative manufacturing and design solutions for modern living, and a sustainable business practice underpins that.

As industry leaders, it's natural we would set the standard for continuous product efficiency, waste reduction and material innovation.



You can see how we're revolutionising our working practices and challenging the industry norm at:

amtico.com/commercial/sustainability



Embrace perfect imperfections Discover unrefined beauty Our Treated Grains celebrate the unique qualities Rustic Grains' honest features and pronounced of timber through the process of hand working textures evoke the tactile nature of salvaged, colour and texture into the grain, resulting in reclaimed woods. a range of colourful tones and contemporary From the defined brushy grain of time-worn wood finishes. timber to the man-made marks of cross-sawn Products range from monochromatic, weathered wood, Rustic Grains bring a sense of movement and authenticity, with hand-worked designs pines, to colour stained and revived timber, with variations designed to be mixed and crafted to achieve luxurious simplicity. contrasted. A brand new ceramic-wood Featuring the brand new Rustic Wood emboss, hybrid also features Trace – which translates the impact of these palettes comes from the beautifully into either a tile or a plank format. seemingly endless natural grain variations, See page 32 for the full Treated Grains palette. and a raw organic weightiness. We've added the new Rustic Grains to our existing Wood palettes. Look out for the products marked with a * or see them all together in the new Signature Additions folder. 1. Solar Pine 2. Rotterdam Oak 3. Dockland Oak 4. Trace Raku 5. Alpine Oak 6. Toulouse Oak 7. Bordeaux Oak 8. Lunar Pine





See colour differently

Amtico's in-house designers have poured all of their knowledge and skill into creating and designing these 25 products which will change the way you see, experience and ultimately use colour.

Colour Edit's broad spectrum of tones perform beautifully as part of a pattern, as subtle accents or flooded across a floor. Four different designs add depth and variety to the colourways, from aged plaster and subtle watercolours, to more architectural tonal shades.

The carefully curated interaction between the infinite colour and texture combinations will redefine your vision of colour.

See pages 46-53 for the four Colour Edit palettes.



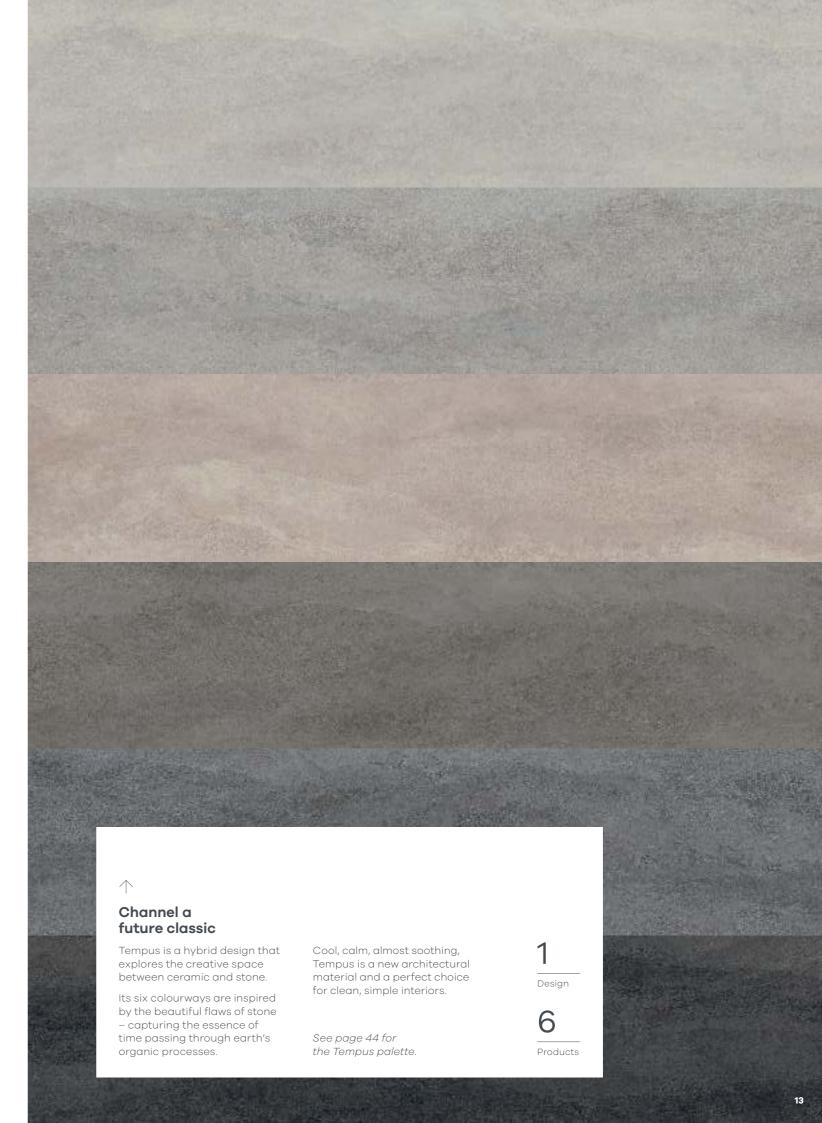
Palettes





An extraordinary range of products, palettes and patterns that give you the design choices to realise your creative vision.

INSPIRING POSSIBILITY





Three ways to achieve original.



Begin with Product

The Signature palettes begin on page 20

Discover the unlimited possibilities in Signature's extensive palettes.
Let the variety of tones and textures inspire your scheme.



Begin with Pattern

For laying pattern inspiration start at page 70

Explore our ever-evolving range of unique laying patterns. Personalise them with your own product combinations. Or choose from more than 100 predefined floors, crafted by Amtico's in-house design teams.



Begin with Your Imagination

Learn more about bespoke design from page 222

Create completely bespoke flooring in collaboration with our passionate experts. Drawing on over 50 years of manufacturing expertise, Amtico has the technical ability to follow wherever your imagination leads.

Choose any of our Signature planks and tiles in a single colour and size to create a floor with simple elegance. Or design your own combinations of colours and sizes to make something that will deliver real impact.

Signature Planks



Xtra 184.2 x 1219.2 mm



Xtra 228.6 x 1219.2 mm



76.2 x 914.4 mm



114.3 x 914.4 mm



152.4 x 914.4 mm








Xtra 457.2 x 914.4 mm

304.8 x 609.6 mm

304.8 x 457.2 mm

and Tiles







304.8 x 304.8 mm

457.2 x 457.2 mm 152.4 x 457.2 mm





Cirrus Air AROW8100 White Wash Wood AROW7680 36⁺



Cirrus Mist AROW8110 Limed Grey Wood AROW7670



Verbier Oak * AROW8320

Shibori Jasmine AR0W7800



Shore Oak AROW8180




Nomad Oak AR0W8140



Wharf Oak 36⁺ AROW8190







Pearl Wash Wood – Stripwood



Pearl Wash Wood AR0W8220

Dockland Oak * AROW8350

Cirrus Shadow AROW8080

Lock Oak * AROW8360

Neutral

Available with an Acoustic backing

Signature & Signature 36+ are dryback LVT products

* Featured in Signature Additions folder $36^{^{+}}$ Also available in Signature 36+ Enhanced Slip Resistance LVT



Chalked Pine AROW7750 **AROW7660** 36⁺



Lime Washed Wood Parisian Pine AR0W7860

Salted Oak



Toulouse Oak * AR0W8430 36⁺



Fumed Oak AR0W7900





Classic Walnut Manor Oak AR0W7610



Regency Walnut

Pilgrim Oak – Woven & Stripwood





PERFORMANCE ASSURED

Thanks to the exceptional quality and durability our manufacturing excellence brings, we're so confident in the performance of our products we offer a 20 year commercial warranty.

Cornish Oak AROW8150

Neutral Pine

Golden



Rotterdam Oak – Herringbone

Available with an Acoustic backing







Warm





Blonde Oak AROW7460 French Oak AROW7830



Worn Oak AROW7390

Brushed Oak AROW7910



Aged Oak AROW7710

Dry Teak AROW7810



Union Oak * AROW8370




36⁺

Varnished Oak AROW7840



Farmhouse Oak AROW7630



Union Oak – Stripwood

Rich



Teak - Stripwood







Dark

Available with an Acoustic backing

Signature & Signature 36+ are dryback LVT products

* Featured in Signature Additions folder $36^{^{+}}$ Also available in Signature 36+ Enhanced Slip Resistance LVT





Quill Gesso AROW8060



Quill Sable AROW8040



Pier Oak AROW7890

36⁺





Script Maple Silver AROW8120





Galleon Oak AROW8170




Ink Wash Wood AROW8230



Quill Kohl AROW8050

Shibori Lapsang AROW7790





Industrial Oak * AROW8340





Aspen Oak * AROW8310

Treated



 ${\it Trace Raku \& Modernist Frame Stripping - Uniform Block}$

Available with an Acoustic backing



 * Featured in Signature Additions folder 36^{+} Also available in Signature 36+ Enhanced Slip Resistance LVT



Pale



DC382 Abula – Stucco Quartz, Encaustic Mineral, Modernist Spire (p87)

Available with an Acoustic backing



Signature & Signature 36+ are dryback LVT products

* Featured in Signature Additions folder $36^{\scriptscriptstyle +}$ Also available in Signature 36+ Enhanced Slip Resistance LVT




Honed Limestone Natural AROSLH11



Stucco Quartz * AR0AUC15





Basilica Salt AROSBS12





Mirabelle Creme AROSMB14



Jura Grey AROSJA34



Alchemy Haze AROAAL14



Basilica Shale AROSBS31



Fossil Limestone AROSFL33



Kura Kala AROSKU31



Mirabelle Bleu AROSMB34



Stucco Putty * AROAUC30



Stucco Sage * AROAUC81





Limestone AROSLK14



Crema Marfil AROSMF47



Riverstone Chalk AROSRS14



Jura Yellow AROSJA75



Travertine Honey AROSTV32



Riverstone Tundra AROSRS40



Stria Sediment AROSMS14



Travertine Romano AROSTV33




Stria Sand AROSMS47





Signature & Signature 36+ are dryback LVT products



Riverstone Tundra & Stria Basalt Stripping – Uniform Block

37

Neutral



DC175 Plaza – Kura Juniper, Kura Anise, Kura Cassia (p141)

Available with an Acoustic backing



Signature & Signature 36+ are dryback LVT products

 $36^{\scriptscriptstyle +}$ Also available in Signature 36+ Enhanced Slip Resistance LVT







Stria Basalt AROSMS43



Kura Cassia AROSKU41



Lulworth Stone AROSST41



Stria Rock AROSMS33





Buckland Stone AROSST42



Cadence Dune AROSPB44



Stria Lava AROSMS44







Modernist Spire * AROAMN38



Stucco Pebble * AROAUC38



Kura Caraway AROSKU38



Stria Ash AROSMS13



Basilica Shell AROSBS41

Alchemy Atmosphere AROAAL30

Doric Marble AROSTV14

Kura Anise AROSKU39

Worn Concrete AROSTL39



Exposed Concrete AROSEC30



Cadence Aeria AROSPB31





Signature & Signature 36+ are dryback LVT products

* Featured in Signature Additions folder $36^{\scriptscriptstyle +}$ Also available in Signature 36+ Enhanced Slip Resistance LVT



Exposed Concrete & Concrete Pale Stripping – Linear Block

Dark



DC408 Park – Modernist Spire, Modernist Lintel, Modernist Vault & Modernist Vault Stripping (p146)

Available with an Acoustic backing



Signature & Signature 36+ are dryback LVT products

* Featured in Signature Additions folder 36° Also available in Signature 36+ Enhanced Slip Resistance LVT



Stucco Cave * AR0AUC13



Modernist Lintel * AROAMN31



Modernist Frame * AR0AMN30



Welsh Slate AROSSL21



Cumbrian Slate AROSSL32



Alchemy Storm AROAAL20



Modernist Vault * AROAMN13



Stria Volcanic AROSMS42



Diffusion Charcoal *
AR0ADF13



Kura Opium AROSKU49



Cadence Montis AROSPB22



Graphite Slate AROSSL23

Tempus





Tempus Soothe * AROSTE31



Tempus Restore * AROSTE29



Tempus Harmony * AROSTE41



Tempus Pause * AROSTE37



Tempus Embrace * AROSTE30



Tempus Echo * AROSTE13



Read more about Tempus on page 13

Available with an Acoustic backing



* Featured in Signature Additions folder $36^{\scriptscriptstyle +}$ Also available in Signature 36+ Enhanced Slip Resistance LVT



DC395 Marina – Tempus Harmony, Tempus Pause, Tempus Soothe, Tempus Embrace (p184)

Available with an Acoustic backing



* Featured in Signature Additions folder

Colour Edit – Stucco



Stucco Quartz * AR0AUC15



Stucco Putty * AR0AUC30




Stucco Sage * AROAUC81



Stucco Hay * AROAUC17



Stucco Clay * AR0AUC47



Stucco Pebble * AROAUC38



Stucco Cave * AROAUC13



Stucco Flax * AROAUC39



Stucco Indigo * AR0AUC91



DC385 Gotthard – Stucco Flax, Stucco Indigo, Tempus Soothe (p87)

Read more about Colour Edit on page 12

Colour Edit – Modernist



DC373 Mercury – Diffusion Chambray, Modernist Vault, Modernist Spire (p192) | Modernist Vault – Linear Block

Available with an Acoustic backing



Signature & Signature 36+ are dryback LVT products



* Featured in Signature Additions folder

Modernist Lintel * AROAMN31



Modernist Spire * AROAMN38



Modernist Atrium * AROAMN81



Modernist Vault * AROAMN13

Modernist Frame * AROAMN30



Read more about Colour Edit on page 12

Colour Edit – Encaustic



DC347 Acer – Encaustic Umber, Stucco Clay, Stucco Flax, Tempus Pause & Stucco Quartz (p99)

Available with an Acoustic backing



Signature & Signature 36+ are dryback LVT products

* Featured in Signature Additions folder



Encaustic Calcite *
AROAEN11



Encaustic Mineral * AROAEN25



Encaustic Kyanite * AROAEN83



Encaustic Tourmaline * AROAEN89



Encaustic Umber * AROAEN44



Encaustic Jasper * AROAEN45

ead more abo

Read more about Colour Edit on page 12

Colour Edit – Diffusion



Diffusion Lux * AROADF38



Diffusion Blush * AROADF15



Diffusion Verdigris * AR0ADF81



Diffusion Chambray * AR0ADF39



Diffusion Charcoal * AROADF13



Read more about Colour Edit on page 12

Available with an Acoustic backing


Signature & Signature 36+ are dryback LVT products

* Featured in Signature Additions folder

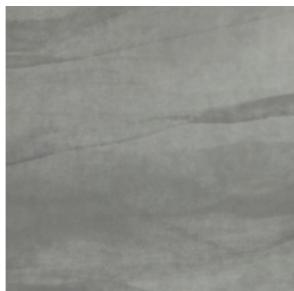


DC397 Tailor – Diffusion Lux, Diffusion Chambray, Stucco Flax (p204) | Diffusion Lux – Broken Bond

Umbra



Umbra Eclipse AROAUA33



Umbra Veil AROAUA13



Umbra Dusk AROAUA24

Available with an Acoustic backing




Signature & Signature 36+ are dryback LVT products



Umbra Veil – Broken Bond | Amtico Entryway Force Kinetic – Brick

Chroma



Chroma Black AROACH22



Chroma Blue AROACH99



Chroma Gold AROACH79

18_{dB} Available with an Acoustic backing





Chroma Blue – Broken Bond

Alchemist



Patina Atom, Patina Vapour – Bespoke

Available with an Acoustic backing




Signature & Signature 36+ are dryback LVT products


 $36^{\scriptscriptstyle +}$ Also available in Signature 36+ Enhanced Slip Resistance LVT







Metal Tin AROAME32



Patina Atom AROAPT33













Fragment Nova AROSFR11


Patina Vapour AR0APT31



Metal Pewter AROAME39



Fragment Abyss AROSFR22



Metal Shot AROAME33



Fragment Comet AROSFR78



Metal Gold Leaf AROAME71

Visionist



EP303 Check – Composite Calcium, Composite Pumice, Composite Flint (p164)

Available with an Acoustic backing





Mica Mix Eggshell AR0SMM41



Mica Mix Earth AROSMM44



Shimmer Felt AROASE34



Composite Calcium AROSGN11



Composite Pumice AROSGN31



Shimmer Metal AROASE33



Marcasite AROAMR30



Composite Flint AROSGN32



Shimmer Denim AROASE39

ridian





Equator Flow AROAEQ13



Equator Tide AR0AEQ40



Equator Wave AR0AEQ39



Infinity Spark AROA1131



Infinity Strobe AR0A3120



Infinity Pulse AR0A2048



Linear Chalk AROALA11

Back To Black Vamp AROABB22



Linear Graphite AROALA33



Linear Metallic Steel AROALA21



Back To Black Envy AROABB28




36⁺

Linear Metallic Spice AROALA24





 $36^{^{+}}$ Also available in Signature 36+ Enhanced Slip Resistance LVT




Infinity Strobe – Herringbone & Plank Border
























Paris AROACF92








Marrakech, Diffusion Blush, Stucco Quartz, Stucco Putty - Bespoke Parquet Design | Cornish Oak - Stripwood

Leave a lasting first impression

Amtico Entryway is tough, resilient and protective, featuring reinforced scraper fibres to remove grit and moisture. Choose from six design styles with a choice of colourways to complement and protect your Amtico flooring.





Entryway Inertia Static – Brick | Exposed Concrete – Broken Bond



Charge Kinetic EECH011360



Kinetic EEFR011360



Force Vector EEFR014362



Vector EEIN014362



Charge Vector EECH014362




Recoarse Traverse Tan EERC008413



Ruffian Tan Tetons EERF008404



Take Back Convert EETB001419



Kinetic EEIN011360



Force Static EEFR034365



Charge Static EECH034365



Inertia Static EEIN034365



Charge Slide EECH034368



Inertia Slide EEIN034368



Force Slide EEFR034368



Redeem EETB003520





Recoarse Bypass Black

Begin with Pattern

Explore our extended range of exclusive laying patterns, crafted to reflect the refined beauty of our Signature products. Personalise them with your own choice of colours and textures, or select from more than 100 predefined floors in the Designers' Choice Collection.






Fusion Parquet

Number of sizes available

1

Fusion Parquet is a clever twist on an enduring classic. The combination of mixed-width tiles and herringbone slices in this unique pattern offers a fast-track to distinctive design.



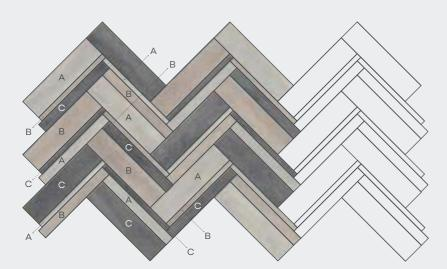
Fusion Parquet


Signature's updated palettes give parquet a sophisticated reboot. Use Fusion Parquet with contrasting products for a youthful statement which works perfectly in busy social spaces, bars and high-traffic areas.

There are endless possibilities for combining Signature products in Fusion Parquet. Make your selection, then arrange them using the wireframes below.

SIZES: 114.3 x 457.2 mm 50.8 x 457.2 mm 25.4 x 457.2 mm

3 Products Code: EP388





Fusion Parquet

Designers' Choice

A collection of predefined, ready to use combinations created by the Amtico Design Team.



Allegro DC390

This heavily textured collection of grey tones delivers a contemporary mixed parquet.

Laying Pattern Fusion Parquet

Fusion Parque 3 Products

Product Trace Kaolin

Trace Raku Trace Scree

Adagio DC388

Three softly blended pastel tones combine to create a fresh ceramic parquet.

Laying PatternFusion Parquet 3 Products

Product Tempus Soothe Tempus Harmony Tempus Pause



Staccato DC389

A trio of bold, monochromatic pine textures create a distinctive contemporary parquet.

Laying Pattern

Fusion Parquet 3 Products

Product Solar Pine

Solar Pine Lunar Pine Halo Pine




All Designers' Choice patterns can be ordered using the simple DC code.



Block Parquet

Number of sizes available	Ways to lay
1	3

A modern but authentic update to parquet that offers stunning simplicity using a single shape. Block Parquet has been expertly balanced to offer versatility across product and laying options.



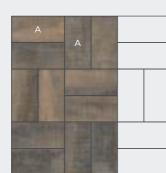
Block Parquet

Block Parquet is an expandable design which gives a completely different feel depending on whether it's laid as a full floor or a decorative rug feature.

Explore our Signature product range and try different combinations in the Block Parquet wireframes below.

SIZE: 114.3 x 228.6 mm

1 Product Code: EP409



1 Product Code: EP411


Block Parquet Pave Achieve a classic staggered block pave effect with this design.

Block Parquet Lay the tiles this way to produce a traditional reclaimed woodblock floor effect.

1 Product Code: EP413



Block Parquet Weave This layout produces a clever weave to add interest and movement to a floor.





The cross-cut marks of Union Oak, one of the new Sawn Woods, bring an authentic hand-crafted feel to this classic Block Parquet.

Block Parquet

Designers' Choice

A collection of predefined, ready to use combinations created by the Amtico Design Team.

Sable DC410

A simple one-colour wood block brings reclaimed charm to this small-scale versatile pattern.

Laying Patternock Parquet Pave 1 Product

Product Aspen Oak



Studio DC411

The rich tones of sawn oak work beautifully alongside this perfectly balanced block pattern.

Laying PatternBlock Parquet
1 Product

ProductDockland Oak





Linen DC412

This fresh, cool woven marble feel provides the ideal backdrop for a calm, relaxing environment.

Laying Pattern Block Parquet

1 Product

Product

Tempus Embrace



Linseed DC413

Create a warm, rustic look using reclaimed textures in this simple woven block pattern.

Laying PatternBlock Parquet Weave 1 Product

Product Aged Oak



Show off this deceptively simple Block Parquet Weave pattern with the smoky tones of Chateau Oak for cool Scandinavian style.

Laying Pattern

Block Parquet Weave 1 Product

Product

Chateau Oak



Atelier DC409

Create simple authenticity using the limed qualities of Manor Oak in this decorative block parquet.

Laying Pattern

Block Parquet Pave 1 Product

> **Product** Manor Oak





All Designers' Choice patterns can be ordered using the simple DC code.




Wave Parquet

Number of sizes available

1

Parquet reimagined. The carefully considered ratio of parallel lines in Wave Parquet provides opportunity to feature accent colours and create an overall graphic effect.



Wave Parquet

Wave Parquet is a route to elevating spaces by using unexpected product combinations. Experiment with tones and colours to create luxury commercial schemes.

Pick your perfect Signature products for Wave Parquet and arrange them using the wireframe below.

SIZES: 114.3 × 457.2 mm 50.8 × 457.2 mm 25.4 × 457.2 mm

3 Products Code: EP382





Achieve this floor



DC38



Stucco Putty AROAUC30



Encaustic Um AROAEN44



Modernist Frame AROAMN30

Wave Parquet

Designers' Choice

A collection of predefined, ready to use combinations created by the Amtico Design Team.

Bonnette DC387

Cool blue-grey tones are elevated by a surprising flash of deep teal.

Laying PatternWave Parquet 3 Products

Product
Diffusion Lux
Encaustic Kyanite
Modernist Lintel



Abula DC382

Soft warm tones are highlighted among luxurious blush pigments.

Laying Pattern Wave Parquet 3 Products

Product Stucco Quartz Modernist Spire Encaustic Mineral





Gentelly DC386

A trio of grey and blue stones come together to create a cool, graphic pattern.

Laying Pattern

Wave Parquet 3 Products

Product

Modernist Spire Modernist Lintel Diffusion Lux



Susten DC383

Contrasting Tempus tones make a striking monochromatic statement to evoke bold decadence.

Laying Pattern Wave Parquet

3 Products

Product
Tempus Soothe
Tempus Echo
Tempus Restore



A rich heather seam runs through warm neutral tones to emphasise this large graphic pattern.

Laying PatternWave Parquet 3 Products

Product Stucco Putty Encaustic Umber Modernist Frame



Gotthard DC385

A pinstripe of chalky white stands out against a duo of intense blues for a bold statement.

Laying Pattern Wave Parquet 3 Products

Product
Stucco Flax
Stucco Indigo
Tempus Soothe






All Designers' Choice patterns can be ordered using the simple DC code.



Parquet

Number of sizes available

Delivering sophistication and performance in equal measure, there's a reason this pattern has endured. Timeless single-colour designs celebrate the varied beauty of woods, while multiple shades introduce a contemporary edge.



Parquet

With laying patterns for up to three colour combinations, Amtico Parquet is your canvas to create something unique. Intricate Small Parquet feels exquisite in large spaces, while Large Parquet flows effortlessly, lending itself to retail, residential, hotel and leisure.

There are endless possibilities for combining Signature products in Parquet. Make your selection, then arrange them using one of the wireframes below.

SIZE: Small — 76.2 x 228.6 mm

1 Product Small Code: EP113 2 Products Small Code: EP110



3 Products Small Code: EP112



SIZE: Large — 114.3 x 457.2 mm


1 Product Large Code: EP107

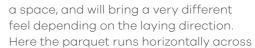


1 Product Large with stripping Code: EP225



For complete instructions on how to lay this pattern please go to: **amtico.com**





the room for a more quirky feel.

Large Parquet

Designers' Choice

A collection of predefined, ready to use combinations created by the Amtico Design Team.



Natural, rich hues and a rustic sawn texture gives this classic pattern a handcrafted twist.

Laying Pattern 1 Product Large

Product Union Oak





Beam DC336

Create contrast by using minimal, modern slate with light, pearlescent stripping.

Laying Pattern

1 Product Large with stripping

Graphite Slate Cirrus Air (stripping)



Rose quartz tones ripple across this large parquet pattern, defined by soft grey stripping.

Laying Pattern

Parquet 1 Product Large with stripping

Product

Tempus Harmony Tempus Embrace (stripping)





Oslo DC110

Subtle shifting tones from two modern grains give an artisan feel.

Laying Pattern

2 Products Small

Product

White Wash Wood Limed Grey Wood

Delft DC338

Familiar oak textures with hints of pastel blue mix through this parquet for a striking, sophisticated look.

Laying Pattern Parquet

1 Product Small

Product

Pacific Grain



DC339

Batiste

The cool, silvery tones of Alpine Oak work beautifully with parquet for a modern take on this familiar pattern.

Laying Pattern

1 Product Small

Product

Alpine Oak

Mantle DC337

Rustic Aged Oak celebrates the timeless charm of parquet to create a warm, inviting feel.

Laying Pattern Parauet 1 Product Small

Product



Timber DC112

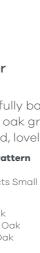
Beautifully balanced classic oak grains create a varied, lovely movement.

Laying Pattern

3 Products Small

Product

Brushed Oak Fumed Oak









All Designers' Choice patterns can be ordered using the simple DC code.




Pleat

Number of sizes available

-1

Pleat is beautiful in its simplicity. With perfectly precise angles and neatly balanced design, this is a contemporary take on traditional parquet.



Pleat

The brilliance of Pleat is that for such a seemingly simple design, there is boundless opportunity to create a truly unique floor. The balanced geometry of the pattern allows surprising combinations of colours and textures, creating lively backdrops for social spaces.

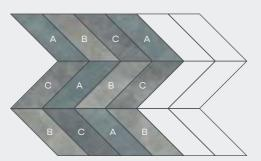
There are endless possibilities for combining Signature products in Pleat. Make your selection, then arrange them using one of the wireframes below.

SIZE: 114.3 x 457.2 mm


1 Product Code: EP126







5 Products Code: EP129





 \wedge

Pleat creates a simple elegance in this boutique retail unit. The direction of the pattern lengthens the space, while the colour variations in the new Tranquil Grain add tonal dimension.

Pleat

Designers' Choice

A collection of predefined, ready to use combinations created by the Amtico Design Team.

Venture DC344

Beautifully balanced soft grey and mid-blue tones create a sophisticated palette.

Laying Pattern Pleat 3 Products

Product
Diffusion Chambray
Modernist Lintel
Modernist Spire



4

Tilt DC346

Light and sophisticated cool grey tones work perfectly with clean, precise angles.

Laying Pattern

3 Products

Product

Tempus Soothe Tempus Embrace Tempus Pause

Almond DC343

Beautiful warm grey wood tones flow through this simple and versatile Pleat.

Laying PatternPleat 1 Product

Product Tranquil Grain



AcaciaDC345

A contemporary canvas of greys perfectly complements Pleat's angular geometry.

Laying Pattern

3 Products

3 Froducts

ProductModernis

Modernist Spire Modernist Lintel Modernist Vault



All Designers' Choice patterns can be ordered using the simple DC code.

Acer DC347

A carefully combined palette adds a level of visual intricacy to this simple geometric pattern.

Laying PatternPleat 5 Products

Product
Encaustic Umber
Stucco Quartz
Stucco Clay
Stucco Flax
Tempus Pause



√ Whitewash DC209

Simple and sophisticated, the Scandinavian white hues are a perfect match for the precise, angular lines of this design.

Laying Pattern

Pleat 1 Product

Product

White Wash Wood

Raffia DC348

Deep rich browns and teal combine to create a dramatic sumptuous statement.

Laying Pattern

Pleat 5 Products

Product Kura Juniper

Trace Petrify
Trace Raku
Trace Ferric
Encaustic Kyanite



● Dwell DC126


The smooth grain and sun-kissed tones bring soft modern texture to the usable pattern.


Laying Pattern

1 Product

Product Cornish Oak








Halcyon Pleat

Number of sizes available

1

Celebrate the grain of characterful woods in a simple rustic style. Halcyon Pleat is a large-scale chevron pattern that creates a laid-back flow and an artisan feel.



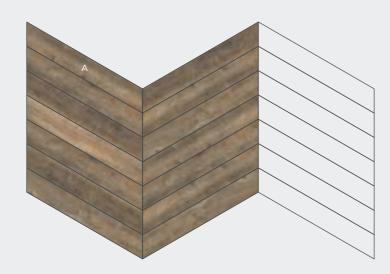
Halcyon Pleat

This is a pattern that works beautifully in large open-plan spaces. Developed for use with a single product, it delivers an authentic wood finish and creates a warm, welcoming environment – ideal for residential settings and expansive offices.

There are endless possibilities for combining Signature products in Halcyon Pleat. Make your selection, then arrange them using the wireframe below.

SIZE: 152.4 x 914.4 mm

1 Product Code: EP421





 \wedge

Rustic Halcyon Pleat showcases the natural features and tonal variations of Aged Oak perfectly, bringing a warm and cosy feel to this meeting room.

Halcyon Pleat

Designers' Choice

A collection of predefined, ready to use combinations created by the Amtico Design Team.

Alder DC421

Create a truly authentic look by pairing rustic Aged Oak with this large-scale pleat pattern.

> **Laying Pattern** Halcyon Pleat 1 Product

> > **Product** Aged Oak






A large-scale pleat boasting smoky industrial tones and a cross-cut texture to create an impactful floor.

> **Laying Pattern** Halcyon Pleat 1 Product

Product Industrial Oak





Arbor DC423

Golden hues and a rustic surface texture create a warm and versatile oak pattern.

Laying Pattern

1 Product

Product

Rotterdam Oak



Hazel DC425

The reclaimed, grey-flecked grain gives this usable pattern a heavier slant.

Laying Pattern

Halcyon Pleat 1 Product

Product Reclaimed Oak



The scale of this single product pleat showcases the breadth of rich cocoa tones with a subtle hint of blue for a rich moody look.

Laying Pattern Halcyon Pleat 1 Product

Product Sanctuary Grain



Willow DC422

This warm salted grain celebrates the simplicity of Halcyon Pleat, creating a laid-back flow.

Laying Pattern Halcyon Pleat 1 Product

> **Product** Aspen Oak





All Designers' Choice patterns can be ordered using the simple DC code.




Ribbon Pleat

Number of sizes available

1

The long, skinny planks of Ribbon Pleat harness the trend for large-scale chevron parquets – an exercise in pure simplicity.



Ribbon Pleat

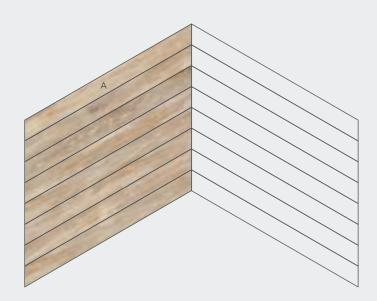
Choose classic, rich tones for a familiar home-like feel, or greys for a contemporary laid-back vibe. Ribbon Pleat was designed to show off the grain movement in our wood designs.

Its updated 30° geometry creates a relaxed, sprawling feel which is perfect for large open-plan areas.

Pick your perfect Signature products for Ribbon Pleat and arrange them using the wireframe below.

SIZE: 76.2 x 609.6 mm

1 Product Code: EP415





The narrow Pleat design emphasises the linear wood grain of this contemporary pine floor.

Ribbon Pleat

Designers' Choice

A collection of predefined, ready to use combinations created by the Amtico Design Team.



Bright lime washed tones bring a fresh look to this lively pleat pattern.

Laying PatternRibbon Pleat
1 Product

Product Lime Washed Wood





Rich heritage grey tones flow effortlessly through this contemporary chevron pattern.

Laying PatternRibbon Pleat
1 Product

Product Chateau Oak






Saffron DC416

Authentic honey tones combine with a natural grain and relaxed pleat pattern to create a warm, home-like feel.

Laying PatternRibbon Pleat
1 Product

ProductYork Oak



Annatto DC417

This colourful pine with multi-tonal qualities adds variety and texture to this mid-scale pleat.

Laying Pattern Ribbon Pleat 1 Product

ProductParisian Pine



This classic oak grain with a feathery finish brings a sophisticated feel to this versatile pattern.

Laying PatternRibbon Pleat
1 Product

Product Toulouse Oak





This elegant pleat pattern is perfect for showcasing the sunset hues in Aurora Grain.

Laying PatternRibbon Pleat
1 Product

Product Aurora Grain





All Designers' Choice patterns can be ordered using the simple DC code.




Basket Weave

Number of sizes available

1

Proportionally balanced
Basket Weave is a fine
example of Amtico's precision
cutting capabilities, with a
decorative layering effect that
makes it a design classic.



Basket Weave

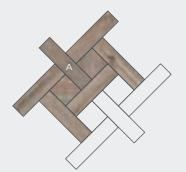
This is a pattern with depth.
The beauty of directional grains shine through in single coloured woods, while contemporary four-colour patterns become the focal point of any room. Combine stones or concretes with wood to achieve an inlaid look.

Explore our Signature product range and try different combinations in the Basket Weave wireframes below.

SIZES: 76.2 x 304.8 mm 114.3 x 114.3 mm (key)

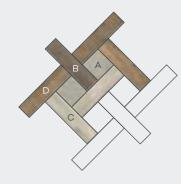
1 Product Code: EP101







4 Products Code: EP106





Basket Weave

Designers' Choice

A collection of predefined, ready to use combinations created by the Amtico Design Team.

Limerick DC101

Blended tones and lively rustic feathering create a classic weave pattern.

Laying PatternBasket Weave 1 Product

ProductParisian Pine



Hamelin DC331

Directional grains and deep chocolate tones flow across this classic weave pattern for a rich, luxurious feel.

Laying Pattern
Basket Weave
1 Product

Product Sanctuary Grain





Legend DC106

Three rustic woods with a stone key tile produce an illusion of depth in this bold open weave.

Laying PatternBasket Weave 4 Products

Product

White Wash Wood Harbour Pine Aged Oak Stria Ash (key)



Hansel DC332

Warm grey oak tones are complemented with a neutral putty texture for a sophisticated inlaid look.

Laying Pattern Basket Weave

2 Products

Product Nomad Oak Stucco Putty (key)



With its delicate, sandy grain, this is the perfect design for chic rustic interiors.

Laying PatternBasket Weave

1 Product

Product Worn Oak



Fable DC333

Three rustic woods work together with an inlaid neutral stone for an impactful, decorative weave.

Laying Pattern Basket Weave 4 Products

Product
White Wash Wood
Versailles Oak
Verbier Oak
Stucco Putty (key)





All Designers' Choice patterns can be ordered using the simple DC code.




Castel Weave

Number of sizes available

-1

Inspired by the beauty of traditional parquetry, Castel Weave is designed to champion wood grains and textures. Rich and indulgent, this pattern can feel either rustic or refined, depending on product choice.




Castel Weave

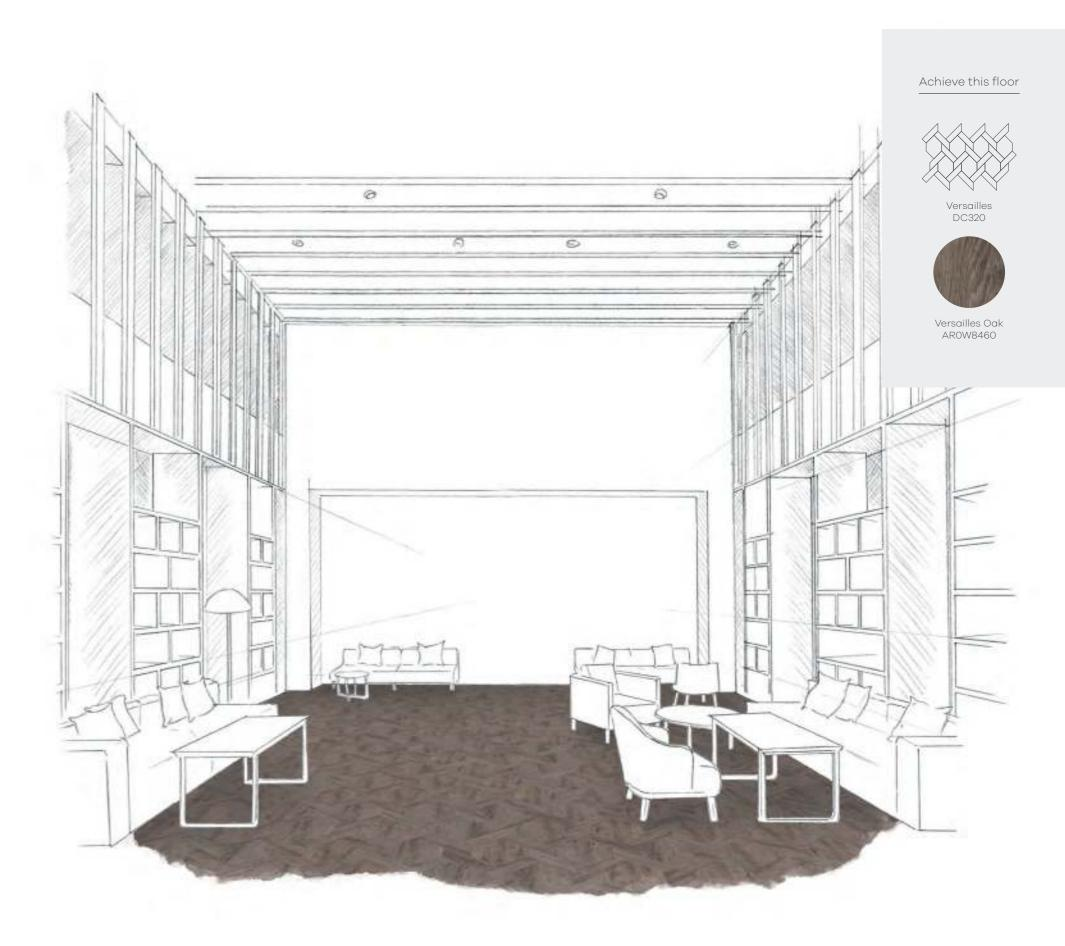
Castel Weave is a statement piece, decorative and luxurious in nature. An accessory of a floor made for large event spaces or places of ceremony – this artisan weave demands attention.

Explore our Signature product range and try different combinations in the Castel Weave wireframe below.

SIZES: 304.8 x 457.2 mm 107.7 x 431.0 mm

1 Product Code: EP263







This open-plan bar is given a high-end feel with highly decorative Castel Weave. The defined grain of Versailles Oak gives an authentic feel when cut into this elegant weave.

Castel Weave

Designers' Choice

A collection of predefined, ready to use combinations created by the Amtico Design Team.

Washed DC266

A delicate washed rhythm creates an effortless look and subtle geometry.

Laying PatternCastel Weave 1 Product

ProductWhite Wash Wood



Elysee DC317

Warm golden hues and a familiar oak grain create an inviting refined feel with this decorative weave.

Laying Pattern
Castel Weave
1 Product

Product Farmhouse Oak





Gala DC318

Cool grey tones and solid oak textures blend to give weight to this artisan weave.

Laying PatternCastel Weave

1 Product

Product Alpine Oak



Waltz DC316

A classic, heritage oak grain provides a rich backdrop to warm, high-end spaces.

Laying Pattern

Castel Weave 1 Product

Product Bordeaux Oak



The deep inky tones in this classic oak grain are drawn out for a luxurious feel.

Laying PatternCastel Weave
1 Product

Product Versailles Oak



Imperial DC319

A rich, weathered oak provides a stunning contrast against the artisan parquetry of Castel Weave.

Laying Pattern Castel Weave 1 Product

Product Dockland Oak





All Designers' Choice patterns can be ordered using the simple DC code.






French Weave

Number of sizes available

1

From a foundation of parquetry, we've adapted classic wood floor geometry for modern day use. Both elegant and robust, French Weave is a crafted, woven pattern with the strength and balance for large spaces.



French Weave

French Weave works particularly well in characterful wood grains. The strength and symmetry of the individual squares leads the eye to a secondary pattern which expands into larger spaces. French Weave also makes an off-beat choice for cosy bars when paired with a dark rustic wood.

Create your perfect French Weave with Signature product combinations and arrange them using the wireframe below.

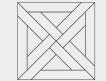
SIZE: 609.6 × 609.6 mm

1 Product Code: EP272





Achieve this floor



Retreat DC322



AROW8320



AROW8320 Stripwood

French Weave is used as a rug feature in this open-plan social space, enclosed within a single plank border which neatly defines the area.

French Weave

Designers' Choice

A collection of predefined, ready to use combinations created by the Amtico Design Team.

Hall DC324

Warm limed tones combine with elegant geometry for an authentic, manor-like feel.

Laying PatternFrench Weave
1 Product

Product Manor Oak



Retreat DC322

The modern geometry of French Weave accentuates the characterful grain of this warm, rustic wood.

Laying PatternFrench Weave
1 Product

Product Verbier Oak





Mansion DC277

Traditional oak tones create a luxurious, timeless style.

Laying PatternFrench Weave
1 Product

Product Brushed Oak



Palais DC272

Effortless European style in a neutral oak makes for a modern pattern.

Laying Pattern French Weave 1 Product

Product Chateau Oak



The feathery grain in this neutral oak beautifully highlights the symmetry of French Weave.

Laying Pattern French Weave 1 Product

Product Toulouse Oak




Palazzo DC323

Tonal variations in this rich grey wood give the illusion of movement weaving through this pattern.

Laying Pattern
French Weave
1 Product

Product Tranquil Grain





All Designers' Choice patterns can be ordered using the simple DC code.




Arrow

Number of sizes available

-1

A striking and confident pattern, Arrow brings directionality to any space – offering a vehicle for subtlety in monochrome, and for expressive design when used with colour mixes.



Arrow

Arrow's strength is that it enables you to embrace linear pattern and grain. Applied to spaces which support wayfinding and direction - corridors, open floors, breakout spaces – Arrow offers energy and freedom of design.


Explore our Signature product range and try different combinations in the Arrow wireframes below.

SIZE: 114.3 x 457.2 mm

2 Products Code: EP160




3 Products Code: EP163



4 Products Code: EP164



Arrow's angular pattern is being shown off to great effect in this contemporary bar apron, using a cleverly balanced combination of four Kura stones.



Achieve this floor





AROSKU31



Kura Cassia AROSKU41



Kura Caraway AROSKU38



Kura Anise AROSKU39

+ Field



Kura Caraway AROSKU38 Broken Bond

Arrow

Designers' Choice

A collection of predefined, ready to use combinations created by the Amtico Design Team.

Temple DC160

Two contemporary stones highlight the striking angles and produce a feel of modern masonry.

Laying PatternArrow 2 Products

ProductBasilica Salt
Basilica Shell



Florence DC356

Deep warm dusky mauve, pink and blue tones come together to subtly highlight the directional nature of this pattern.

Laying Pattern
Arrow
3 Products

Product
Encaustic Umber
Stucco Cave
Kura Anise





Crypt DC354


Cool greys and inky blue tones create an understated modern aesthetic.

Laying Pattern

3 Products

Product

Modernist Vault Stucco Indigo Modernist Spire



Genoa DC357

A muted mix of gentle stone textures lend a luxury twist to this abstract pattern.

Laying Pattern

Arrow 3 Products

Product

Tempus Echo Tempus Embrace Tempus Restore



Four cleverly balanced tones offer an injection of practical colour and texture.

Laying PatternArrow 4 Products

Product
Kura Kala
Kura Cassia
Kura Caraway
Kura Anise



Renaissance DC355

Contrasting rustic wood tones demonstrate a fresh take on this directional pattern.


> Laying Pattern Arrow 3 Products

Product Aspen Oak White Wash Wood Verbier Oak





All Designers' Choice patterns can be ordered using the simple DC code.




Polygon Key

Number of sizes available

-1

Confident, dramatic and memorable, the large-scale polygon and key tiles in this pattern make for strong, impressive spaces.




Polygon Key

The bold geometry of Polygon
Key makes it easy to flood large
spaces with pattern, without being
fussy or difficult to lay. Polygon
Key's proportions are perfect
for creating a striking impact in
vast public spaces such as retail,
offices and hotel lobbies.

Choose your Signature products and tailor Polygon Key to your scheme by arranging them in the wireframe below.

SIZES: 431.8 x 863.6 mm 304.8 x 304.8 mm

3 Products Code: EP175





1

The clean lines of this modern store are reflected in the strong simple shapes of Polygon Key.

Polygon Key

Designers' Choice

A collection of predefined, ready to use combinations created by the Amtico Design Team.

Chain

This large-scale abstract pattern is grounded with three strong concrete greys.

Laying Pattern Polygon Key 3 Products

Product Modernist Lintel Modernist Spire Modernist Vault (key)



Purl DC358

Swathes of beautiful stone textures flow freely through this large-scale decorative pattern.

Laying Pattern

Polygon Key 3 Products

Product Tempus Soothe Tempus Pause Tempus Embrace (key)





Cast DC360

Indulgent grey and heather tones combine with classic cream to make a dramatic statement in this large-scale pattern.

Laying Pattern


Polygon Key 3 Products

Product

Encaustic Umber Tempus Restore Kura Kala (key)



All Designers' Choice patterns can be ordered using the simple DC code.



Plaza DC175

Decadent colour blends and stunning deep-dyed texture bring glamour to Polygon Key.

Laying Pattern

Polygon Key 3 Products

Product

Kura Cassia Kura Juniper Kura Anise (key)

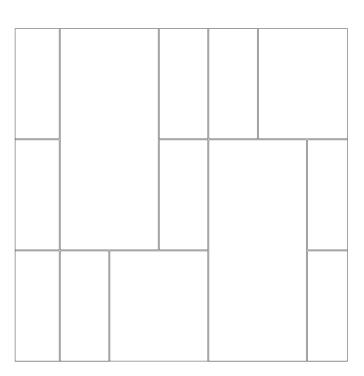


Frame

Number of sizes available

2

Modern and architectural,
Frame is a contemporary take
on a familiar flagstone. This
balanced mid-scale pattern
offers new opportunities for
designing big spaces.



Frame

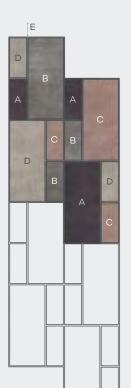
With echoes of Mondrian, Frame is influenced by the trend for blocks and grids in modern architecture and interiors. Use for zoning large open spaces where the floor needs to remain the focus.

Stripping is essential to the pattern's geometry, giving a defining grid effect or a more natural grout-like finish, depending on the product selected.

Create your perfect Frame pattern with Signature product combinations and arrange them using the wireframes below.


SIZE: Small — 304.5 x 457.2 mm module

4 Products Small with stripping Code: EP403




SIZE: Large — 609.6 x 914.4 mm module

1 Product Large with stripping Code: EP405



3 Products Large with stripping Code: EP407



Achieve this floor Amtico's Colour Anchor carpet and Signature LVT are combined in this bright modern workspace. The rectangular shapes in Frame perfectly echo the architecture of the individual booths, bringing a coherent design language to the overall scheme. \downarrow DC404 Modernist Spire AROAMN38 Modernist Lintel Modernist Atrium AROAMN81 Modernist Vault Stripping AROAMN13

Frame Large

Designers' Choice

A collection of predefined, ready to use combinations created by the Amtico Design Team.

Column DC405

Softly blended tones of grey are given a modern platform with complimentary stripping.

Laying Pattern

1 Product Large with stripping

Product

Tempus Embrace Modernist Frame (stripping)



Boulevard DC407

Delicate pastel tones contrast with defined lines for a softer take on this contemporary pattern.

Laying Pattern

3 Products Large with stripping

Product

Tempus Soothe Tempus Harmony Tempus Embrace Tempus Soothe (stripping)



The architectural shadows of this product are accentuated when defined with a strong grey framework.

Laying Pattern

1 Product Large with stripping

Product

Modernist Lintel Modernist Vault (stripping)





Park DC408

Three shades of concrete work together to produce a graphic modern feel.

Laying Pattern

3 Products Large with stripping

Product

Modernist Spire Modernist Lintel Modernist Vault Modernist Vault (stripping)



All Designers' Choice patterns can be ordered using the simple DC code.



Muted greys and greens give this pattern a statement ceramic feel.

Laying Pattern

4 Products Small with stripping

Product

Modernist Vault Modernist Spire Modernist Lintel Modernist Atrium Modernist Vault (stripping)





Scape DC403

Softly coloured neutrals are elevated by the placement of rich pink and purple tones.

Laying Pattern

4 Products Small with stripping

Product

Encaustic Umber Modernist Frame Encaustic Mineral Stucco Putty Tempus Echo (stripping)

Frame Small

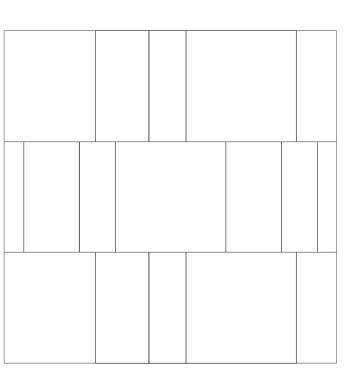


Staggered Block

Number of sizes available

1

Panoramic and architectural, Staggered Block is a large-scale pattern designed to shine in big spaces. It's confident and defined, creating a seamless backdrop.



Staggered Block

The varying tile sizes in Staggered Block help to create subtle beauty on a large scale. Use ceramic and marble style products to create a blank canvas ideal for vast commercial spaces, and introduce contrasting stripping for added impact.

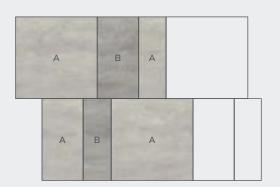
Choose your Signature products and tailor Staggered Block to your scheme by arranging them in the wireframes below.

SIZES: Tiles — 457.2 x 457.2 mm 228.6 x 457.2 mm 152.4 x 457.2 mm

1 Product with stripping Code: EP143



2 Products Code: EP148







Busy communal spaces like self-service canteens and cafés need to withstand high traffic and keep people moving. Staggered Block has been used to introduce simplistic pattern into an open-plan space, with two contrasting concrete colours helping to clearly define the zones.

Staggered Block

Designers' Choice

A collection of predefined, ready to use combinations created by the Amtico Design Team.

Fortified DC236

Urban and cool, this steely grey stone with a skimmed surface is perfect for creating a chic industrial vibe.

Laying Pattern Staggered Block 1 Product with stripping

Product Exposed Concrete



Hush DC353


A harmonious pair of pale chalky greys run through this simple pattern for clean, effortless style.

Laying Pattern

Staggered Block 2 Products

Product Tempus Soothe Tempus Embrace





Cygnet DC352

Warm concrete neutrals combine to make a subtle statement with this simple proportional pattern.

Laying Pattern

Staggered Block 2 Products

Product

Stucco Putty Modernist Frame



All Designers' Choice patterns can be ordered using the simple DC code.



Sensory DC147

The cross-grain in this modern concrete style mixes with the tile stack to create movement and flow.

Laying Pattern

Staggered Block 1 Product with stripping

Product

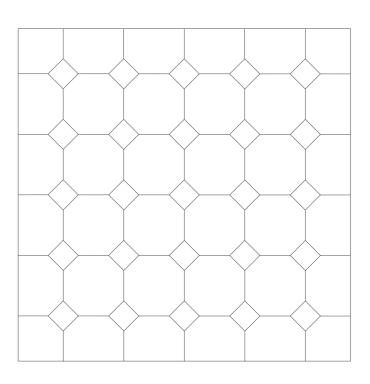
Cadence Aeria Cadence Montis (stripping)



Key Stone

Number of sizes available

Unashamedly influenced by Victorian style, Key Stone is an iconic pattern that delivers timeless elegance and classic geometry.



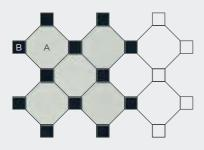
Key Stone

The beauty of Key Stone is its versatility. Key Stone Mini's proportions make a bold graphic statement, whereas Key Stone Small achieves a more classic Victorian look. Choose elegant stone product combinations for grand lobbies and dining rooms or pick a complementary palette for modern living and retail spaces.


Explore our Signature product range and try different combinations in the Key Stone wireframes below.

SIZES: Mini — 152.4 x 152.4 mm 50.8 x 50.8 mm (key)

2 Products Mini Code: EP305

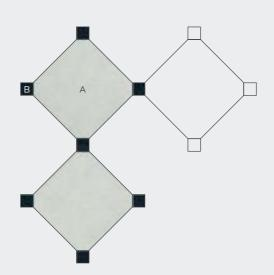


3 Products Mini Code: EP309



SIZES: Small — 304.8 x 304.8 mm 50.8 x 50.8 mm (key)

2 Products Small Code: EP216





Key Stone Mini

Designers' Choice

A collection of predefined, ready to use combinations created by the Amtico Design Team.

Quartz DC369

A soft quartz inlaid with a jewel-blue accent creates a rich ceramic feel for inviting spaces.

Laying Pattern Key Stone Mini

Product

Stucco Quartz Stucco Flax (key)




Composite DC305

Speckled white and grey slate combine for a perfect Key Stone pattern.

Laying Pattern Key Stone Mini 2 Products

Product

Composite Calcium Graphite Slate (key)





Soothe DC368


Chalky white tones are complemented by a sage-grey key for an understated, modern take on a classic pattern.

Laying Pattern

2 Products

Product

Tempus Soothe Stucco Pebble (key)



Mirabelle DC308

Soft stones in complementary pale neutral tones are a beautiful combination for warmer interiors.

Laying Pattern Key Stone Mini

2 Products Product

Mirabelle Creme Stria Basalt (key)



A classic pattern combined with soft warm neutrals provides a reclaimed ceramic feel.

Laying Pattern Key Stone Mini

2 Products

Product

Kura Kala Modernist Frame (key)



Graphite DC306


A strong black-grey with pale grey key tiles makes for a defined and bold monochromatic pattern.

Laying Pattern Key Stone Mini

2 Products

Product

Graphite Slate Composite Calcium (key)



159



All Designers' Choice patterns can be ordered using the simple DC code.

Key Stone Mini

Designers' Choice

A collection of predefined, ready to use combinations created by the Amtico Design Team.


Terrace DC371

With the considered placement of terracotta tones, light neutrals and a rich graphite accent, this pattern exudes Victorian elegance.

Laying Pattern Key Stone Mini 3 Products

Product

Encaustic Jasper Stucco Quartz Graphite Slate (key)



Monotone DC309

Three complementary neutrals create a balanced, monochromatic combination.

Laying Pattern

Key Stone Mini 3 Products

Product

Basilica Salt Kura Opium Kura Caraway (key)

Kura

Laying Pattern

Product



Contrast DC216


This cool, urban tile is given a monochrome twist with the addition of dark graphite.

Laying Pattern

Key Stone Small 2 Products

Product

Composite Calcium Graphite Slate (key)




DC310

Greys, blues and pale metallic highlights in Kura stones, this is a modern geometric.

Key Stone Mini 3 Products

Kura Anise Kura Opium Kura Caraway (key)





All Designers' Choice patterns can be ordered using the simple DC code.

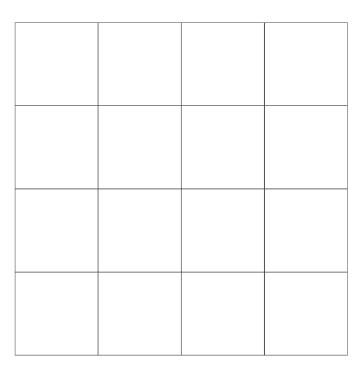


Check

Number of sizes available

1

The power of this pattern comes from its simplicity.
Bold and graphic Check echoes classic Victorian design but also offers opportunity for impactful colour updates.




Check

Check is a timeless pattern that works brilliantly across any space. Choose classic monochrome or opt for a bolder, brighter ceramic feel with our fresh new colour combinations.

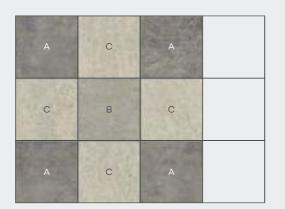
There are endless possibilities for combining Signature products in Check. Make your selection, then arrange them using one of the wireframes below.


SIZE: 152.4 x 152.4 mm

2 Products Code: EP299



3 Products Code: EP303





The new colours in the Signature collection allow for bolder and brighter combinations in Check, like this modern twist on the classic bar design.

Check

Designers' Choice

A collection of predefined, ready to use combinations created by the Amtico Design Team.


Tartan DC303

Three complementary grey-toned stones with metallic highlights bring contemporary glamour.

Laying Pattern

Check 3 Products

Product Kura Caraway Basilica Shell Basilica Salt



Chess DC364

Indigo and cream stones offer a glazed ceramic twist on a classic.

Laying Pattern Check 2 Products

Product Stucco Quartz Stucco Indigo



Knight DC365

Make an impression with this fun and fresh colour combination.

Laying Pattern

2 Products

Product

Encaustic Kyanite Diffusion Lux



GinghamDC304

Modern style in a trio of perfect monochromatic tones.

Laying Pattern

3 Products

Product


Graphite Slate Basilica Salt Kura Caraway



A traditional two-tone look for perfect geometric balance in dark graphite and white-grey.

Laying Pattern Check 2 Products

Product omposite Calcium Graphite Slate




Rook DC366

Deep heather and dusty blue-violet tones combine to create an impact with this timeless pattern.

Laying Pattern Parquet 2 Products

Product Kura Cassia Encaustic Umber



∙ Plaid DC302

Two modern stones coordinate in Check for an injection of style into any space.

Laying Pattern


Check 2 Products

Product

Kura Kala Kura Opium



All Designers' Choice patterns can be ordered using the simple DC code.



Jute DC367

Modern neutrals are brought together in a sophisticated variation of the traditional Check pattern.

Laying Pattern

Check 3 Products

Product

Diffusion Charcoal Stucco Putty Kura Caraway






Flagstone

Number of sizes available

-1

The classic juxtaposition of rectangular and square tiles gives Flagstone a charming, engaging elegance all of its own.



Flagstone

Flagstone delivers the weighty impact you'd expect from a stone or ceramic. Lay it at a 45° angle for a more contemporary look.

Create your perfect Flagstone pattern with Signature product combinations and arrange them using the wireframe below.

SIZES: 152.4 x 152.4 mm 152.4 x 304.8 mm 304.8 x 304.8 mm 152.4 x 457.2 mm 304.8 x 457.2 mm 457.2 x 457.2 mm

1 Product with stripping Code: EP137







The striations in our elegant new stone-ceramic hybrid, Tempus, are showcased in the varying directions of Flagstone tiles. Laid at a 45° angle, this space gets a modern twist with a traditional pattern.

Flagstone

Designers' Choice

A collection of predefined, ready to use combinations created by the Amtico Design Team.

Muse DC350

The complementary mix of a softly stippled putty tone with a mid-grey strip provides an urban solution in this traditional pattern.

Laying PatternFlagstone 1 Product with stripping

Product

Stucco Putty Tempus Restore (stripping)



Fusion DC203

Soft amethyst, grey tones and deep textures produce a modern and characterful finish.

Laying Pattern

1 Product with stripping

Product Kura Anise Kura Kala (stripping)





Concerto DC351

Achieve a subdued, restorative backdrop to calm, warm spaces by combining a familiar pattern with the beauty of marble textures.

Laying Pattern


1 Product with stripping

Product

Tempus Restore Stria Volcanic (stripping)



All Designers' Choice patterns can be ordered using the simple DC code.



Palladium DC349

A sharp pale concrete is defined by dark stripping to give a modern twist to a classic stone pattern.

Laying Pattern

Flagstone 1 Product with stripping

Product

Modernist Spire Stria Volcanic (stripping)




Woven

Number of sizes available

-1

Woven is a contemporary take on traditional ceramics and marquetry. The subtle twisted weave brings together mixed materials for a modern, abstracted look.



Woven

A versatile pattern with striking graphic impact, Woven is perfect for feature areas. Because it works on a larger scale than traditional ceramics can accommodate, it can be used in bigger commercial spaces.


Create your perfect Woven pattern with Signature product combinations and arrange them using the wireframes below.


SIZES: 228.6 x 228.6 mm 107.6 x 323.3 mm

1 Product Code: EP119



2 Products Code: EP124





Woven

Designers' Choice

A collection of predefined, ready to use combinations created by the Amtico Design Team.


Spotlight DC124

Two shimmering Abstracts gloriously contrast and complement the dynamic geometry.

Laying Pattern

2 Products

Product Glint Void Glint Orb




Batten DC340

A soft, smoky oak grain is showcased by this decorative twist on a classic.

Laying Pattern 1 Product

Product Toulouse Oak





Stage DC342

Create graphic impact by contrasting rich charcoal against chalky pale stone textures.

All Designers' Choice

Laying Pattern

2 Products

Product

Tempus Echo Tempus Soothe



Gallery DC341

The pearlescent tinted grain is accentuated by the twisted marquetry on display.


Laying Pattern

1 Product

Product

Pearl Wash Wood

patterns can be ordered using the simple DC code.




Edge

Number of sizes available

1

With a simple, surprising geometry, Edge was created to be bold. This pattern nods to modern ceramic interior trends and is designed for strong colour combinations.



Edge


A bold, highly-useable pattern which has been cleverly designed to be laid in simple 9" x 9" modules, positioning colours together to create extended angular shapes.


Edge works well in contemporary stones, bringing a fashionable feel to modern residential and hospitality schemes.

Pick your perfect Signature products for Edge and arrange them using the wireframe below.

SIZE: 228.6 x 228.6 mm module

4 Products Code: EP391





Edge

Designers' Choice

A collection of predefined, ready to use combinations created by the Amtico Design Team.

Marina DC395

Soft harmonious pastels cleverly contrast in this soothing geometric pattern.

Laying Pattern 4 Products

Product Tempus Embrace Tempus Harmony Tempus Pause Tempus Soothe



Nubuck DC393

Rich suede tones balance with contrasting cream for a unique, high-end feel.

Laying Pattern 4 Products

Product Stucco Indigo Stucco Clay Modernist Vault Stucco Quartz





Tower DC392

Fresh, cool blues and greys celebrate the precise, angular lines of this pattern.

Laying Pattern

Edge 4 Products

Product

Diffusion Chambray Modernist Spire Stucco Flax Diffusion Lux



Mason DC394

Colourful concrete tones mixed with deep teal makes a unique and useable statement.

Laying Pattern

Edge 4 Products

Product

Modernist Lintel Stucco Pebble Encaustic Kyanite Stucco Putty



A modern ceramic feel is created with considered placement of cool neutrals and deeper blush tones.

Laying Pattern Edge 4 Products

Product Encaustic Mineral Tempus Embrace Kura Anise Tempus Soothe



Pier DC396

Contrasting textures of black, grey and salt create a bold statement piece.

Laying Pattern 4 Products

Product Tempus Echo Tempus Restore Graphite Slate





All Designers' Choice patterns can be ordered using the simple DC code.

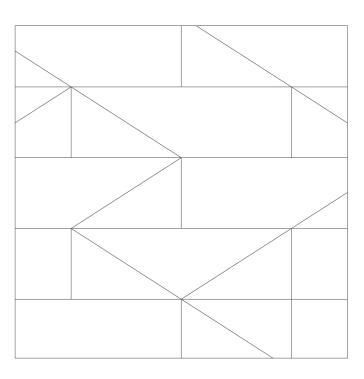


Aspekt

Number of sizes available

2

The innovative geometry of Aspekt creates illusions of scale and offers new and exciting ways to apply seemingly randomised colour and flow.



Aspekt

Aspekt is an incredibly versatile pattern. Equally scaled parquet-style blocks are split into shards and triangles, delivering a bespoke ceramic feel suited to many commercial spaces.

Choose your Signature products and tailor Aspekt to your scheme by arranging them in the wireframes below.

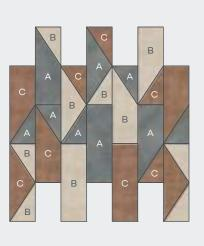
SIZE: Small — 152.4 x 457.2 mm module


3 Products Large


Code: EP376

SIZE: Large — 292.1 x 889.0 mm module

3 Products Small Code: EP372







Aspekt Large

Designers' Choice

A collection of predefined, ready to use combinations created by the Amtico Design Team.

Zodiac DC380

Warm metallic and concrete tones combine to give a muted backdrop to open-plan environments.

Laying Pattern Aspekt Large 3 Products

Product Stucco Putty Diffusion Charcoal Patina Vapour



Aquarius DC378

An architectural mix of steel blue hues create this large-scale faceted geometry.

Laying Pattern Aspekt Large 3 Products

Product Diffusion Lux Modernist Lintel Diffusion Chambray





Cosmos DC379

Decadent shards of marble textures give a contemporary edge to large open spaces.

Laying Pattern

Aspekt Large 3 Products

Product

Tempus Soothe Tempus Echo Tempus Embrace



Carina DC377

Contrast the angular modernity of Aspekt with a delicate balance of warm and cool neutrals.

Laying Pattern Aspekt Large

3 Products

Product Stucco Putty Modernist Frame Stucco Pebble



Stones imbued with organic colour provide warmth and texture to any space.

Laying Pattern Aspekt Large 3 Products

Product Kura Juniper Kura Anise



Equinox DC376

Contrasting earthy tones in this large pattern make a bold ceramic inspired statement.


Laying Pattern Aspekt Large 3 Products

Product Modernist Lintel Stucco Quartz Stucco Clay





All Designers' Choice patterns can be ordered using the simple DC code.



Aspekt Small

Designers' Choice

A collection of predefined, ready to use combinations created by the Amtico Design Team.

Gravity DC372

A surprising combination of pink and blue tones create a bespoke, modern feel.

Laying Pattern

Aspekt Small 3 Products

Product Diffusion Chambray Diffusion Lux Encaustic Mineral



Lyra DC374

Muted neutrals combine perfectly with a surprising pop of colour.

Laying Pattern

Aspekt Small 3 Products

Product

Stucco Quartz Stucco Putty Stucco Hay





Mercury DC373

Deep blue-greys are balanced within this modern ceramic graphic.

Laying Pattern

3 Products

Product

Modernist Spire Diffusion Chambray Modernist Vault



All Designers' Choice patterns can be ordered using the simple DC code.



Orion DC375

Light terracotta, deep blues and soft neutral grey stones combine to convey a sumptuous suede-like feel.

Laying Pattern

3 Products

Product

Stucco Putty Stucco Flax Stucco Clay



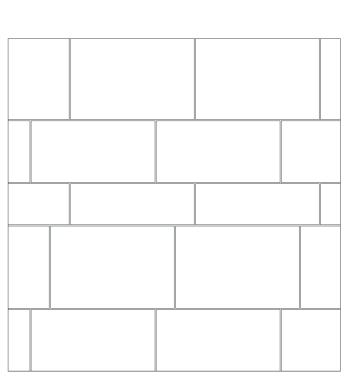


Random Stone

Number of sizes available

-1

Versatile Random Stone has an impact on spaces of all sizes. A contemporary shifting block pattern created with three tile widths, it delivers uniformity and grandeur.




Random Stone

Its ability to throw unbroken lines across a space makes Random
Stone sympathetic to a variety of architectural styles. Highly useable, this pattern works hard in shopping centre circulation areas, airports and other vast spaces.

Choose your Signature products and tailor Random Stone to your scheme by arranging them in the wireframe below.


SIZES: 152.4 x 457.2 mm 228.6 x 457.2 mm 304.8 x 457.2 mm

1 Product with stripping Code: EP179





Achieve this floor



Aura DC362



Tempus Pause AROSTE37 with Modernist Vault Stripping



Cable Dove
YDCABLT12362
Monolithic



Zoning is key to the successful planning of vast communal spaces and can be achieved by using colour and pattern, but also material finish. The directional Random Stone pattern adds visual interest to this large area, running alongside a comfortable carpeted seating area.

Random Stone

Designers' Choice

A collection of predefined, ready to use combinations created by the Amtico Design Team.

Nebula DC361

This simple block pattern aquires an urban street feel when combined with a heavily textured concrete.

Laying Pattern

Random Stone
1 Product with stripping

Product

Exposed Concrete Cadence Aeria (stripping)



Stratus DC363

A soft concrete texture adds interest to this cleverly proportioned stone pattern.

Laying Pattern

Random Stone 1 Product with stripping

Product

Stucco Putty Modernist Frame (stripping)





Atmosphere DC179

Ambient movement and veiled tones bring contemporary beauty to geometry.

Laying Pattern

Random Stone 1 Product with stripping

Product

Umbra Eclipse Basilica Shell (stripping)



All Designers' Choice patterns can be ordered using the simple DC code.



Aura DC362

The delicate blue tones in Tempus Pause are celebrated across the mixed proportions of this striking architectural pattern.

Laying Pattern

Random Stone 1 Product with stripping

Product


Tempus Pause Modernist Vault (stripping)



Passo

Number of sizes available

Passo is a modern, graphic and balanced pattern. The clean lines create real impact when placed across a room, or eye-catching detail when used as a stand-out feature.



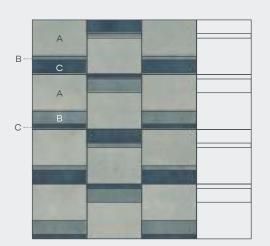
Passo

Available in two sizes, this versatile pattern's colour and impact can be dialled up or down. Inspired by modern ceramics, Passo is great for bold residential schemes and striking features in modern hospitality and retail environments.

Create your perfect Passo pattern with Signature product combinations and arrange them using the wireframes below.


SIZES: Mini — 101.6 x 152.4 mm 38.1 x 152.4 mm 12.7 x 152.4 mm

3 Products Mini Code: EP397



SIZES: Small — 152.4 x 228.6 mm 50.8 x 228.6 mm 25.4 x 228.6 mm

3 Products Small Code: EP399





 \wedge

The three colours used in the new Passo laying pattern harmonise across this small café space, resulting in a modern stone effect floor.

Passo Mini

Designers' Choice

A collection of predefined, ready to use combinations created by the Amtico Design Team.

Tailor DC397

Three fresh blue tones combine to create a cool, contemporary look.

Laying Pattern 3 Products Mini

Product Diffusion Lux Diffusion Chambray Stucco Flax



Mode DC398

Soft neutrals are brought to life with a subtle flash of yellow.

Laying Pattern

3 Products Mini

Product

Stucco Putty Stucco Hay Stucco Quartz



All Designers' Choice patterns can be ordered using the simple DC code.

Guise DC399

Contemporary grey stones deliver simple, modern style.

Laying Pattern

3 Products Small

Product Modernist Spire Modernist Lintel Tempus Pause



Couture DC400

Sharp neutrals juxtapose against deep teal for striking impact.

Laying Pattern

3 Products Small

Product

Modernist Spire Stucco Putty Encaustic Kyanite

Torsade DC401

Warm neutral textures, punctuated with metallic accents combine familiar ceramics with modern style.

Laying Pattern Passo

Product Stucco Putty Kura Caraway Modernist Frame



Fresco DC402

Deep indigo tones offset against contrasting neutrals provide a colourful luxury feel.

Laying Pattern

Passo 3 Products Small

Product

Stucco Indigo Stucco Putty Tempus Pause



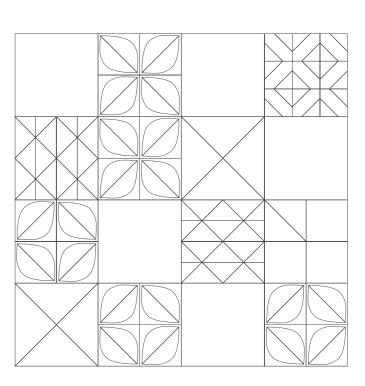


Muralist

Number of sizes available

1

Muralist's curved geometry and ornate details are inspired by European and British ceramic design. A modern take on mid-century, this delicate pattern is small in scale but big on impact.



Muralist

Muralist brings decorative style to highlight areas such as bar aprons, boutique changing rooms, feature entrances and bathrooms. Use alone for an all-over decorative floor, or employ it as a feature within a field of complementary planks and tiles.

Design with Muralist in a variety of ways. Use alone for an all-over decorative floor, or configure it as a feature within a field of standard planks and tiles.

SIZE: 228.6 x 228.6 mm module









Highly decorative Muralist makes a perfect detail feature around this entrance desk.

Muralist

Designers' Choice

A collection of predefined, ready to use combinations created by the Amtico Design Team.

Bacchus DC330

Dusky mauves and warm greys make this a richly decadent choice.

Laying Pattern 3 Products

Product Diffusion Charcoal Encaustic Umber Modernist Frame



Gaia DC328

Neutral hues and fresh clay tones, combined with the modern ceramic styling, create a surprising take on a traditional colour combination.

Laying Pattern Muralist

Modernist Frame







Forum DC325

Ideal for use over a larger area, Forum is a softer, more subtle take on the motif.

Laying Pattern

Muralist 3 Products

Product

Basilica Salt Basilica Shell Kura Caraway



Colosseum DC327

Cool, layered blue-grey tones complement the delicate ceramic-inspired intricacy of Muralist.

Laying Pattern

3 Products

Product

Modernist Spire Diffusion Lux Modernist Lintel



Bold and well-defined, this is front and centre in any space.

Laying Pattern Muralist 3 Products

Product

Basilica Salt Kura Caraway Graphite Slate



Olympia DC329

Deep, opulent blue tones make for a saturated, moody statement

Laying Pattern Muralist 3 Products

Product

Stucco Indigo Stucco Flax Modernist Vault



211



All Designers' Choice patterns can be ordered using the simple DC code.

Create your Signature Style

Choose from our unrivalled range of designs to create your Signature style.

Pick any of our standard planks and tiles in one colour and size to create simple elegance or use imaginative combinations of colours and sizes to create floors that deliver real impact. These are just a few examples, discover more at amtico.com/commercial/layingpatterns



Herringbone Tile



A directional grain in long elegant planks creates lovely flow.

Stripwood



Solar Pine




Uniform Block



 \leftarrow

Contemporary Abstracts work brilliantly in classic large-scale patterns.



Esszimmer Zoller Häfele



Location: Esslingen, Germany Sector: Hospitality & Leisure Products & Laying Patterns:

EP101 Basket Weave – Lime Washed Wood EP309 Key Stone Mini – Graphite Slate, Composite Flint & Composite Calcium EP129 Pleat – Kura Anise, Wharf Oak, Stria Basalt, Stria Lava & Cirrus Dawn "For the project, we were looking for a characteristic and high-quality floor, which can withstand a high volume of customers. With Amtico's product variety, we had countless opportunities to create a tailor-made concept and conjure up exciting contrasts."

Nina Heisle


Deko Design GmbH & Co. KG

Modern furniture and extraordinary flooring from Amtico create an atmosphere that invites customers to linger in this stylish eatery. A natural light wood finish of the elegant Basket Weave in one area contrasts with an imaginative and modern five colour pleat in another.

To highlight the seating areas, Deko
Design chose the bold geometry of Key
Stone Mini. Using the Endless Possibilities
option, architects were able to select
their own combination of colours that
not only created a convincing finish but
also a practical one. In an environment
which combines high traffic and
food service, durability and hygienic
performance are as important as style.



Image: Gandalf Hammerbacher Photography



Gateway Building



Location: Sydney, Australia Sector: Office Products & Laying Pattern: Bespoke – Small Parquet – Cornish Oak, Shore Oak & White Wash Wood "It was great to work on a project with such a great design concept that really worked well in the space."

Nathan Lawrenc


King Commercial Floor Coverings

When your office is a 46-storey glass tower overlooking Sydney Harbour and Opera House, you need an interior that's every bit as spectacular.

Amtico Signature Parquet was used as a basis for the bespoke floor, with areas of Cornish Oak, Shore Oak and White Wash Wood flowing into each other in different areas of the office.

Cornish Oak perfectly offsets the cool marble surfaces in the kitchen, while the White Wash Wood walkways help identify zones, and promote a sense of space. The calming grey tones of Shore Oak create a base for the meeting spaces.





Clothworkers' South Building





Location: Leeds, UK
Sector: Higher education
Products & Laying Pattern:
Bespoke - Pleat - Back to Black
Vamp, Umbra Eclipse, White
Wash Wood, Sevilla, Marrakech,
Napoli, Dublin & Paris

"It was not only simple to install, it was also easy to minimise waste. We have used Amtico on major projects many times before, and will most definitely specify the Signature collection again."

Ian Whalle

Farrell & Clark Architects





When the School of Design at the University of Leeds set about refurbishing its Clothworkers' South Building, it chose the Amtico Signature collection – the vibrant colours and laying patterns proved the ideal way to refresh the building's entrance and stairwell. The versatility of the Signature Collection, with its vivid hues and distinctive abstract designs - such as smoky-effect Umbra Eclipse, and luxuriously dark Back to Black Vamp immediately appealed. As the location was such a high-traffic area, the durability of the Amtico product was also a significant factor and made it a logical choice for the project.






Hox Haus

Location: Hox Park, University
of London
Sector: Higher education
Collections: Amtico Signature
Products & Laying Patterns:
EP107 Large Parquet - Ink Wash
Wood & Nomad Oak
Bespoke Basket Weave Ink Wash Wood, American
Oak & Seoul

"We loved the colouring of the Ink Wash which complemented the red brick structure of the existing building, while giving it a modern, up to date twist. Aesthetic elegance, combined with the hard-wearing longevity of a 1 mm LVT, was ideal for a heavy-traffic environment."

Rachel With

Associate Director, 74 Architects





The repurposed 453 m² building, Hox Haus, now serves as the central focus, clubhouse and social amenity for the Hox Park student campus for students attending Royal Holloway, University of London.

Amtico Signature Ink Wash Wood was used throughout the Clubhouse, linking the finishes between the first and ground floors, including the internal stair treads. In order to create zones within the space, Designers' Choice Basket Weave was laid in bespoke colours, in order to provide the grounding for the pool and foosball table in the games area on the upper floor. The lighter, natural grain contrasts of Eden Oak complement the Ink Wash Wood in the quiet study area, located in the first floor Gatehouse extension.

LVT

flooring for high-traffic performance, durability and easy maintenance.

3

beautifully contrasting wood grains created a dynamic look.

BESPOKE

Begin with your imagination

Bold, creative and beautiful – a bespoke floor is the ultimate design statement. Thanks to our advanced manufacturing capabilities, our R&D and Design teams can work from a simple sketch or even a sample material or colour swatch to transform your unique vision into reality.



How we turn your ideas into reality

We understand design briefs don't always come fully formed. They can be more about a spark of an idea than hard lines and exact plans. So whether you are looking for a unique product or a completely bespoke floor design, bring us your creative inspiration and we will work with you to achieve your vision.



EXPERT KNOWLEDGE

The unrivalled knowledge, expert support and bespoke service you'd expect from a market leader with over 50 years experience.

Our CAD Team

Amtico's highly-skilled CAD team turn your product selection and layout into something our design and manufacturing experts can make a reality. Designs change and grow as we work with them, so the drawing approval process is collaborative, expertly managed through your Amtico Commercial Project Specialist, ensuring that the final floor meets your unique design vision.







Cutting

Amtico is renowned for its advanced finishing techniques. Over 50 years of manufacturing expertise means we can add the fine detail to your big ideas, creating bespoke shapes and products that no-one else can.



Installation

Our quality team test lays every bespoke design floor in our UK factory before shipping, to check for accuracy. This crucial part of the process means you can rely on Amtico flooring to fit first time and meet your project deadlines, even with the most intricate design.

amtico.com/commercial/ bespoke



Minimum orders apply for bespoke floors.

Please speak to your local Amtico representative.

Add contrast, create a grout effect or define tile and plank shapes with Amtico feature stripping. Available in a choice of five sizes.

Feature stripping is available in the following sizes, 2 mm thickness* 3.2 mm x 914.4 mm 6.4 mm x 914.4 mm 9.5 mm x 914.4 mm 12.7 mm x 914.4 mm 19.1 mm x 914.4 mm Fused Birch American Oak AROW7050 AR0W7500 Wenge Wood AR0W7490 Wild Walnut AR0W7620 Cirrus Air AROW8100 Mirabelle Creme AROSMB14 Stria Sediment Stria Basalt AROSMS14 AROSMS43 Stria Volcanic Concrete Pale AROSMS42 AROSCN30 Shimmer Denim Silver AROASE39 AROAMP38 Gold Bronze AROAMP18 AROAMP78 Pure Plain Black Pure Plain White

This is a small representation of available feature stripping, for full stripping availability please visit **amtico.com/commercial/stripping**

AROAPN22

Select from 16 readily available 3.2 mm x 914.4 mm stripping products, designed to complement your flooring and enhance your design.

Use the chart below to calculate the number of boxes of stripping you need based on the size of plank/tile (horizontal axis) and the quantity m² (vertical axis).

SIZE	OI	plank/	tile	

Quantity m²	152.4 x 457.2 mm	76.2 × 914.4 mm	114.3 × 914.4 mm	152.4 × 914.4 mm	184.2 × 1219.2 mm	228.6 x 1219.2 mm	304.8 x 304.8 mm	304.8 x 457.2 mm	457.2 x 457.2 mm	304.8 x 609.6 mm	457.2 x 914.4 mm
2.5	1	1	1	1	1	1	1	1	1	1	1
5	2	3	1	1	1	1	1	1	1	1	1
7.5	3	4	3	2	2	2	2	2	2	2	1
10	3	5	4	3	2	2	3	3	2	2	2
12.5	4	6	4	3	3	2	3	3	2	3	2
15	5	7	5	4	3	3	4	4	3	3	2
17.5	5	8	6	5	4	3	4	4	3	3	2
20	6	9	7	5	4	4	5	5	3	4	3
22.5	7	10	8	6	5	4	5	5	4	4	3
25	7	11	8	6	5	4	6	6	4	5	3
27.5	8	13	9	7	6	5	7	6	4	5	3
30	9	14	10	8	6	5	7	7	5	5	4
32.5	10	15	11	8	7	6	8	7	5	6	4
35	10	16	12	9	7	6	8	8	5	6	4
37.5	11	17	12	9	8	6	9	8	6	6	4
40	12	18	13	10	8	7	9	9	6	7	5
42.5	12	19	14	11	9	7	10	9	6	7	5
45	13	20	15	11	9	8	10	10	7	7	5
47.5	14	21	16	12	10	8	11	10	7	8	6
50	14	22	16	12	10	8	12	11	7	8	6
52.5	15	23	17	13	11	9	12	11	8	9	6
55	16	25	18	14	11	9	13	12	8	9	6
57.5	17	26	19	14	12	10	13	12	8	9	7
60	17	27	20	15	12	10	14	13	9	10	7
62.5	18	28	20	15	13	10	14	13	9	10	7
65	19	29	21	16	13	11	15	14	9	10	7
67.5	19	30	22	17	14	11	15	14	10	11	8
70	20	31	23	17	14	12	16	15	10	11	8
72.5	21	32	24	18	15	12	17	15	10	11	8
75	21	33	24	18	15	12	17	16	11	12	8
77.5	22	34	25	19	15	13	18	16	11	12	9
80	23	35	26	20	16	13	18	17	11	13	9
82.5	24	37	27	20	16	14	19	17	12	13	9
85	24	38	28	21	17	14	19	18	12	13	9
87.5	25	39	28	21	17	14	20	18	12	14	10
90	26	40	29	22	18	15	20	19	13	14	10
92.5	26	41	30	23	18	15	21	19	13	14	10
95	27	42	31	23	19	16	22	20	13	15	11
97.5	28	43	32	24	19	16	22	20	14	15	11
100	28	44	32	24	20	16	23	20	14	15	11

^{*}Sizes shown are not actual size.

Simple or elaborate, Art Deco or Gothic, define a floor with an Amtico border.

Letters indicate a product of your choice.

Broad Stripe


Border AR0B6500 – 50.8 x 914.4 mm Corner AR0C65S0

Square

Border AR0B6200 – 25.4 x 889.0 mm Corner AR0C62S0

Ellipse Grand

Border AR0B7200 – 228.6 x 914.4 mm Corner AR0C72S0



Piping

Border AR0B6400 – 12.7 x 914.4 mm


Offset Stripe

Border AR0B7000 – 38.1 x 914.4 mm

Gothic Arch

Border AR0B670B – 101.6 x 914.4 mm Corner AR0C67SB







Border AR0B6600 – 57.2 x 914.4 mm




Bevelled Diamond

Border AR0B270B – 76.2 x 914.4 mm Corner AR0C27SB



AB C

Bring a focal point and individuality to a space with a Signature motif.



Pavilion AROMC950

Diameter 1562.1 mm

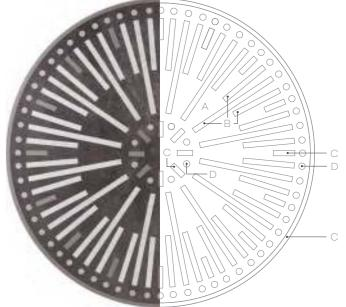
Product shown
Ink Wash Wood

Manhattan AROMC220

> **Diameter** 889.0 mm

Product shown A = Kura Opium

B = Infinity Spark
C = Metal Tin
D = Metal Foil





amtico signature 36+

Safety flooring with design sophistication

UK manufactured with the same extraordinary design philosophy that defines Amtico Signature, Signature 36+ delivers sustainable slip resistance and meets the requirements of the enhanced slip standard, but with the enhanced design possibilities of LVT planks and tiles.

Speak to your local Amtico Representative for more info.









Please note that the surface texture on Signature 36+ products differs from standard Signature products due to the inclusion of slip-resistant particles.

amtico.com

Amtico Acoustic

Amtico Acoustic enhances the acoustic properties of LVT by reducing impact sound transmission by up to 18 dB and also provides an extra level of comfort underfoot. Amtico Acoustic brings another layer of performance and versatility to the design quality and durability you expect from Amtico.



Acoustic Key Attributes



SOUND REDUCTION

layer reduces impact sound transmission by up to 18 dB.



LOW **FATIGUE**

The closed cell foam structure can help increase comfort and reduce fatigue in high-traffic areas.

The closed cell 1 mm foam



Lock Oak Acoustic - Stripwood

Name

CE/DOP

Usage Classification

Total Thickness

Manufacturing Standard

Standard

EN 14041

(EN 685)

(EN 649)

(EN 428)

EN ISO 10874

EN ISO 10582

EN ISO 24346

Wear Layer Thickness	EN ISO 24340 (EN 429)	<u>□ ∨</u>	1.0 mm
Weight	EN ISO 23997 (EN 430)		3130 g/m ²
Abrasion Resistance	EN ISO 10582 (EN 649)		Type 1 Group T
Residual Indentation	EN ISO 24343-1 (EN 433)	(Tg)	≤ 0.1 mm
Dimensional Stability	EN ISO 23999 (EN 434)	K N	≤ 0.25 %
Dimensional Stability / Curling	EN ISO 23999 (EN 434)		≤ 2 mm
Flexibility	EN ISO 24344 method A (EN 435)		Pass
Slip Resistance	DIN 51130 EN 13893	OK DS	R10* Class DS
Chemical Resistance	EN ISO 26987 (EN 423)		Excellent
Light Stability	EN ISO 105-B02	7	≥ 6
Flammability / Smoke Emissions	EN 13501-1	B _{II} -S1	B _{fi} -s1
Castor Chair Resistance (Type W)	EN ISO 4918 (EN 425)		Pass
Impact Sound Reduction	EN ISO 717-2		6 dB **
Thermal Resistance	EN 12664		0.021 m ² K/W (underfloor heating suitable)
Electrostatic Performance	EN 1815	F	≤ 2 kV
Emissions	Indoor Air Comfort Gold		IACG-352-01-01-2018
Emissions COV		Information sur le niveau d'émission de substances volatiles dans l'air intérieu, présentant un risque de couxité par inholation, sur une échelle de classe allant de A+ (très faibles émissions) à C (fortes émissions).	A+
Environment	M1	of the case of the	Certified www.m1.rts.fi
UPEC	$U_4P_3E_2C_2$	Revêtements de sol résilients 326-0031 evaluation.cstb.fr	Certificate UPEC 326-001.1
Environmental Product Declaration	EN 15804 Type III	EPD	BREG EN EPD No. 000183
Phthalate Free		Amtico Signature products are manufactured using both phtholate-free and bio-based plasticisers except for recycled content.	Yes
Surface Treatment			Quantum Guard Elite

Symbol

(€

Result

CPR/AI/001

23, 34, 43

Pass

2.5 mm

232

Multiple Performance System

Flooring made to order with endless pattern possibilities

Total thickness of product: 2.5 mm

A. Quantum Guard Elite

Amtico's urethane formula provides superior durability and resistance against abrasions and stains. The reinforced low-gloss finish is highly realistic.

B. Superior 1 mm wear layer

Toughened upper layer, giving excellent impact resistance and high clarity, allowing the product designs to shine through.

C. Design layers

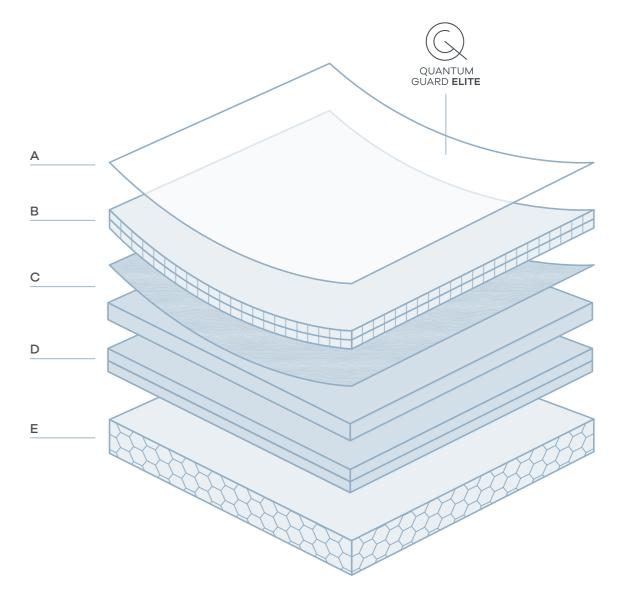
Carefully crafted print layers create the rich detailed designs unique to the Signature collection.

D. Backing layer

The foundation of the product which provides long-lasting stability. Contains up to 30% recycled pre-consumer content.

E. Acoustic backing layer (optional)

A 1 mm layer that provides impact sound reduction of up to 18 dB.



^{*} For safety flooring with long-term retention of slip resistance refer to the Signature 36+ range.

** For up to 18 dB sound reduction please refer to the Amtico Acoustic range.

Product Availability / Wood Cont.

Product Code

AR0W8060

AR0W8050

AR0W8040

AR0W7870 AR0W8200

AR0W7070 AR0W8440

AR0W8210

AROW8270 AR0W7920

AR0W8120

AR0W7800 AR0W7790

AR0W7780

AR0W8180 AR0W8240

AR0W8020

AROW6990

AR0W8430

AR0W8380

AR0W8390

AR0W8410

AR0W8420

AR0W8400

AR0W8300

AR0W8370

AR0W7840 AR0W8320

AR0W8460 AR0W7600

AR0W5990 AR0W7490

AR0W8190

AR0W7520

AROW7680

AR0W7620 AR0W7390

AR0W8160

R۱

N۱

В١

N/

Size & Specification

*First surface texture shown in this column Second surface texture option is available with a minimum order of 200 m² except for Trace.

RW Rustic Wood NW Natural Wood EP Earthen Plaster Product Name	Product Code	Surface Textures*	Price Point	152.4 × 457.2 mm (6" × 18	304.8 x 304.8 mm (12" x	304.8 x 457.2 mm (12" x ′	457.2 × 457.2 mm (18" × 1)	304.8 × 609.6 mm (12" ×	Xtra 457.2 × 914.4 mm (1	Xtra 184.2 × 1219.2 mm (7	Xtra 228.6 × 1219.2 mm (9	76.2 × 914.4 mm (3" × 36	114.3 × 914.4 mm (4.5" × :	152.4 × 914.4 mm (6" × 3	457.2 mm (18") and 914.4 mm (36") in length	609.6 mm (24") and 1219.2 mm (48") in lengtl	Stripping	Cross Grain Stripping	Amtico Standard Layin	Designers' Choice / Endless Possibilities	Borders & Motifs	Must be installed with s	Can be installed tessell
Aged Oak	AR0W7710	BW/T	Standard																				
Alpine Oak	AR0W8330	RW / NW	Standard																				
American Cherry	AROW7450	Т	Standard																				
American Oak	AR0W7050	T/BW	Standard																				
Antique Wood	AR0W7190	T/BW	Standard																				
Applewood	AR0W7740	Т	Standard																				
Ashdown Plum	AR0W8000	Т	Standard																				
Aspen Oak	AR0W8310	RW / NW	Standard																				
Aurora Grain	AR0W8290	NW	Standard																				
Blonde Oak	AR0W7460	Т	Standard																				
Bordeaux Oak	AR0W8450	RW / NW	Standard																				
Brushed Oak	AR0W7910	BW/T	Standard																				
Chalked Pine	AR0W7750	Т	Standard																				
Chateau Oak	AR0W7980	T/BW	Standard																				
Cirrus Air	AR0W8100	Т	Standard																				
Cirrus Dawn	AR0W8070	Т	Standard																				
Cirrus Mist	AR0W8110	Т	Standard																				
Cirrus Shadow	AR0W8080	Т	Standard																				
Cirrus Twilight	AR0W8090	Т	Standard																				
Classic Oak	AROW7430	T/BW	Standard																				
Classic Walnut	AROW7610	Т	Standard																				
Cornish Oak	AROW8150	T/BW	Standard														•						
Dark Walnut	AR0W7700	Т	Standard									•						•					
Dockland Oak	AROW8350	RW	Standard									•					•	•					
Dry Teak	AROW7810	T/BW	Standard									•											
Farmhouse Oak	AR0W7630	T/BW	Standard									•					•	•	٠	•	•		•
French Oak	AR0W7830	BW/T	Standard								•	•	٠				•	•	٠	•	•		•
Fresh Oak	AR0W7440	T/BW	Standard									•	•	•			•	•	•	•	•		•
Fumed Oak	AR0W7900	BW/T	Standard							•	•	•	•	•			•	•	٠	•	•		•
Fused Birch	AR0W7500	Т	Standard		•		•			•	•	•	٠	•	•		•	•	٠	•	•		•
Galleon Oak	AR0W8170	T/BW	Standard							٠	•	•		•			•	•	٠		•		•
Golden Oak	AR0W7510	T/BW	Standard							٠	٠	•	٠	•			•	•	٠	•	•		•
Grande Pecan	AR0W7850	T/BW	Standard							٠	•	٠	٠	•			•	٠	٠	•	•		٠
Halo Pine	AROW8250	NW	Standard							٠	•	•	٠	•	•		•	•	٠	•	•		
Harbour Pine	AR0W7990	BW/T	Standard							٠	٠	•	٠	•			•	•	٠	•	•		٠
Industrial Oak	AR0W8340	RW	Standard							٠	٠	•	٠	٠	•		•	•	٠	•	•		
Ink Wash Wood	AR0W8230	Т	Standard							٠	٠	٠	٠	٠			•	٠	٠	•	٠		٠
Light Cherry	AR0W7060	Т	Standard									•	٠	٠			٠	٠	٠	•	•		٠
Lime Washed Wood	AR0W7660	T/BW	Standard							٠	٠	•	٠	٠			•	•	٠	•	•		٠
Limed Grey Wood	AR0W7670	T/BW	Standard							٠	٠	٠	٠	٠			٠	٠	٠	•	٠		٠
Lock Oak	AR0W8360	RW	Standard							٠	٠	•	٠	٠	•		٠	٠	٠	•	•		
Lunar Pine	AR0W8260	NW	Standard							٠	٠	•	٠	•	•		٠	٠	٠	•	•		
Manor Oak	AR0W7970	T/BW	Standard							٠	٠	٠	٠	٠			٠	٠	٠	•	•		٠
Merbau	AR0W7590	Т	Standard							٠	٠	•	٠	٠			٠	٠	٠	•	•		٠
Natural Limed Wood	AR0W7690	T/BW	Standard							٠	٠	•	٠	•			٠	٠	٠	•	•		٠
Neutral Pine	AR0W7770	T/BW	Standard							٠	٠	٠	٠	٠			٠	٠	٠	•	٠		٠
Nomad Oak	AR0W8140	BW/T	Standard							٠	٠	٠	٠	٠			٠	٠	٠	•	٠	ш	٠
Oiled Pine	AR0W7760	T/BW	Standard							٠	٠	٠	٠	•			٠	٠	٠	•	•	ш	٠
Pacific Grain	AR0W8280	NW	Standard							٠	٠	٠	٠	٠	•		٠	٠	٠	•	٠	\square	
Parisian Pine	AR0W7860	T/BW	Standard							٠	٠	٠	٠	٠			٠	٠	٠	•	٠		٠
Pearl Wash Wood	AR0W8220	Т	Standard							٠	٠	٠	٠	•			٠	٠	٠	•	٠		٠
Pier Oak	AR0W7890	BW/T	Standard							٠	٠	٠	٠	٠			٠	٠	٠	•	٠		٠
Pilgrim Oak	AR0W8130	BW/T	Standard							٠	٠	٠	٠	٠			٠	٠	٠	•	•		٠
Priory Oak	AR0W7200	T/BW	Standard									•					•	•					

Straight Grain

All standard Signature products are Quantum Guard Elite coated and bevelled as standard. Please note all sizes and availability are correct at the time of press. The surface texture on Signature 36+ products differs from standard Signature products due to the inclusion of slip-resistant particles. Earthen Plaster has been designed to bring significant variation in surface texture across the product, resulting in an authentic feeling floor. For more information and samples please speak to your Area Sales Manager.

Size & Specification

*First surface texture shown in this column is the recommended finish for the product. Second surface texture option is available with a minimum order of 200 m² except for Trace.

BW Barnwood T Tick RW Rustic Wood

NW Natural Wood **EP** Earthen Plaste

Product

Quill Gesso

Quill Kohl

Quill Sable

Reclaimed Oak

Regency Walnut Rosewood

Rotterdam Oak Salted Oak

Sanctuary Grain

Shibori Jasmine

Shibori Sencha

Shore Oak

Solar Pine

Teak

Sugar Maple

Toulouse Oak

Trace Ferric

Trace Kaolin

Trace Raku

Trace Scree

Union Oak

Tranauil Grain

Varnished Oak

Verbier Oak Versailles Oak

Vintage Teak

Wenge Wood Wharf Oak

White Wash Wood

White Oak

Wild Walnut

Worn Oak York Oak

Script Maple Rum Script Maple Silver

		52.4 × 457.2 mm (6" × 18")	304.8 × 304.8 mm (12" × 12")	304.8 × 457.2 mm (12" × 18")	457.2 × 457.2 mm (18" × 18")	304.8 × 609.6 mm (12" × 24"	Xtra 457.2 x 914.4 mm (18" x	Xtra 184.2 × 1219.2 mm (7.25"	Xtra 228.6 x 1219.2 mm (9" x	76.2 × 914.4 mm (3" × 36")	114.3 × 914.4 mm (4.5" × 36")	152.4 x 914.4 mm (6" x 36")	457.2 mm (18") and 914.4 mm (36") in length	609.6 mm (24") and 1219.2 mm (48") in length	Stripping	Cross Grain Stripping	Amtico Standard Laying P	Designers' Choice / Endless Possibilities	Borders & Motifs	Must be installed with strip	Can be installed tessellate	
Surface Textures*	Price Point	152.4	304.8	304.8	457.2	304.8	Xtra	Xtra	Xtra	76.2 >	114.3	152.4	457.2 914.4	609.6	Strip	Cros	Amti	Desig	Bord	Must	Can	
-	Standard		•					•		•	•	•	•		•	•	٠	•	•		•	
-	Standard		•		•			•	•	•	•	•	•		•	•	•	•	•		•	
-	Standard		•		•			•	٠	•	•	•			•	•	•	•	•		•	
BW/T	Standard							•	•	•	•	•			•	•	•	•	٠		•	
-	Standard							•	•	•	•	•			•	•	•	•	•		•	
	Standard									٠	٠	•			•	•	•	•	•		•	
RW / NW	Standard							•	•	•	•	•	•		•	•	•	•	•			
BW/T	Standard							•	•	•	•	•			•	•	•	•	•		•	
1W	Standard							٠	٠	٠	٠	٠	٠		•	•	•	•	•			
-	Standard							•	•	•	•	•			•	•	•	•	•		•	
-	Standard							•	•	•	٠	•			•	•	•	•	•		•	
-	Standard							٠	•	•	•	•	•		•	•	٠	•	•		•	
-	Standard							•	•	•	•	•	•		•	•	•	•	•		•	
-	Standard							•	•	•	٠	•	•		•	•	•	•	•		•	
/ BW	Standard							•	•	•	٠	•			•	•	٠	•	•		•	
1W	Standard							•	•	•	•	•	•		•	•	•	•	•			
-	Standard							•	•	•	•	•			•	•	•	•	•		•	
/ BW	Standard							•		•	•	•			•	•	٠	•	•		•	
RW / NW	Standard							•	•	•	•	•	•		•	•	•	•	•			
BW / EP	Standard	•		•				•	•		٠	•	•		•	•	•	•	٠		•	
BW / EP	Standard	•		•				•	•		•	•	•		•	•	٠	•	•		•	
BW / EP	Standard	•		•				•	•		•	•	•		•	•	•	•	•		•	
BW / EP	Standard	•		•				٠	•		٠	•	•		•	•	•	•	٠		•	
BW / EP	Standard	•		•				•	•		•	•	•		•	•	٠	•	•		•	
1W	Standard							•	•	•	•	•	•		•	•	•	•	•			
RW	Standard							٠	•	•	٠	•	•		•	•	•	•	٠			
BW/T	Standard							•	•	•	•	•			•	•	٠	•	•		•	
RW / NW	Standard							•	•	•	٠	•	•		•	•	•	•	•			
RW / NW	Standard							٠	٠	٠	٠	٠	٠		•	٠	•	•	•			
-	Standard							•	•	•	•	•			•	•	•	•	•		•	
/ BW	Standard							•		•	•	•			•	•	•	•	•		•	
-	Standard							٠	•	•	٠	•			•	•	٠	•	٠		•	
/ BW	Standard							•	•	•	•	•			•	•	•	•	•		•	
/ BW	Standard							•	•	•	•	•			•	•	•	•	•		•	
/ BW	Standard							•	•	•	•	•			•	•	•	•	•		•	
-	Standard									•	•	•			•	•	•	•	•		•	
/BW	Standard							•		•	•	•			•	•	•	•	•		•	
/ BW	Standard							•	•	•	•	•			•	•	•	•	•		•	

Straight Grain

All standard Signature products are Quantum Guard Elite coated and bevelled as standard. Please note all sizes and availability are correct at the time of press. The surface texture on Signature 36+ products differs from standard Signature products due to the inclusion of slip-resistant particles. Earthen Plaster has been designed to bring significant variation in surface texture across the product, resulting in an authentic feeling floor. For more information and samples please speak to your Area Sales Manager.

235

Product Availability / Stone Cont.

Product

Code

Surface

Textures*

Price

Size & Specification

*First finish shown in this column is the recommended surface finish for the product. Second surface texture option is available with a minimum order of 200 m²

Product

AROAAL30

AROAAL14 AROAAL20

AROSBS12

AROSBS41 AROSST42

AROSPB31

AROSPB44

AROSPB22

AROSMF47

AROSSL32

AROADF15

AROADF39

AROADF13

AROADE38

AROADF81

AROSTV14 AROAEN11

AROAEN45

AROAEN83

AROAEN25

AROAEN89

AROAEN44

AROSEC30

AROSFL33

AROSSL23

AROSJA34

AROSKU39

AROSKU38

AROSKU41

AROSKU34 AROSKU42

AROSKU31 AROSKU49

AROSLK14 AROSST41

AROSMB34 AROSMB14

AROAMN81

AROAMN30

AROAMN31 AROAMN38

AROAMN13

AROSRS14

AROSRS40

AROSMS13

AROSMS43

AROSMS44

AROSMS33

AROSMS47

AROSMS14

AROSMS42

AROSLH11

Surface

Textures*

C/RM

C/RM

C/RM

C/RM

C/RM

C/RM

EP

EP

FP

EP

EP

EP

EP

EP

EP

EP

C/RM

C / RM

EP

EP EP

EP

EP

C / RM

C/RM

C / RM

C/RM

C/RM

C/RM

C/RM

C/RM

C Ceramic
RM Riven Marble
EP Earthen Plaster

Alchemy Atmosphere
Alchemy Haze

Alchemy Storm

Basilica Shale Basilica Shell

Buckland Stone

Cadence Aeria

Cadence Dune

Cadence Montis
Crema Marfil

Cumbrian Slate

Diffusion Blush

Diffusion Lux

Doric Marble

Diffusion Chambray

Diffusion Charcoal

Diffusion Verdigris

Encaustic Calcite
Encaustic Jasper

Encaustic Kyanite

Exposed Concrete

Fossil Limestone

Honed Limestone Natural

Graphite Slate

Jura Grey

Jura Yellow

Kura Anise

Kura Cassia Kura Fennel

Kura Juniper Kura Kala

Kura Opium Limestone

Lulworth Stone

Mirabelle Creme

Modernist Atrium

Modernist Frame

Modernist Lintel

Modernist Vault Riverstone Chalk

Riverstone Tundra

Stria Ash

Stria Basalt

Stria Lava

Stria Rock

Stria Sand Stria Sediment

Stria Volcanic

Kura Caraway

Encaustic Tourmaline
Encaustic Umber

Product

Pain		Stro		Grai	n			Plar	nks				Cross		Des	ign ions					
Standard	Price Point	152.4 x 457.2 mm (6" x 18")	304.8 x 304.8 mm (12" x 12")	304.8 x 457.2 mm (12" x 18")	457.2 x 457.2 mm (18" x 18")	304.8 x 609.6 mm (12" x 24")	Xtra 457.2 × 914.4 mm (18" × 36")	Xtra 184.2 × 1219.2 mm (7.25" x 48")	Xtra 228.6 x 1219.2 mm (9" x 48")	76.2 x 914.4 mm (3" x 36")	114.3 × 914.4 mm (4.5" × 36")	152.4 x 914.4 mm (6" x 36")	457.2 mm (18") and 914.4 mm (36") in length	609.6 mm (24") and 1219.2 mm (48") in length	Stripping	Cross Grain Stripping	Amtico Standard Laying Patterns	Designers' Choice / Endless Possibilities	Borders & Motifs	Must be installed with stripping	Can be installed tessellated
Standard	Standard		•															•	•		•
Standard	Standard	•	•	•	•	•	•								•		•	•	•		•
Standard	Standard	•	٠	٠	٠	٠	٠								٠		٠	٠	٠		•
Standard Standa	Standard	٠	٠	٠	٠	٠	٠								٠		٠	٠	•		٠
Standard Standa																					
Standard Standa																					
Standard Standa												•									
Standard																					
Standard																					
Standard									•				•								
Standard						•							_	_		_					
Standard													•	· ·		-					•
Standard																					
Standard																					
Standard	Standard																				
Standard	Standard																				
Standard	Standard																				
Standard	Standard																				
Standard	Standard		•															•	•		
Standard	Standard	•	•	•	•	•	•			•		•			٠		•	•	•		
Standard	Standard	•	•	٠	٠	٠	٠			٠		٠			٠		٠	•	٠		
Standard	Standard	•	٠	٠	٠	٠	٠			٠		٠			٠		٠	•	٠		
Standard		٠	٠	٠	٠	٠	٠			٠		٠			٠		٠	٠	٠		
Standard									٠			٠									
Standard						•															_
Standard							•					•	•	•		•					
Standard																					
Standard																					_
Standard																					
Standard	Standard																				
Standard	Standard																				
Standard	Standard																				
Standard	Standard																		•		
Standard	Standard																	•			
Standard	Standard	•	•	•	•	•	•		•			•			•		•	•	•		•
Standard	Standard	•	•		•	•									•		•	•	•		•
Standard	Standard	•	•	•	•	•	•					•			•		•	•	•		•
Standard	Standard	٠	٠	٠	٠	٠	٠		٠			٠			٠		٠	٠	٠		٠
Standard • • • • • • • • • • • • • • • • • • •	Standard								٠												•
Standard • • • • • • • • • • • • • • • • • • •	Standard																				
Standard																					
Standard • • • • • • • • • • • • • • • • • • •																					-
Standard • • • • • • • • • • • • • • • • • • •																					
Standard • • • • • • • • • • • • • • • • • • •		•											_			_					
Standard • • • • • • • • • • • • • • • • • • •																					_
Standard • • • • • • • • • • • • • • • • • • •																_					
Standard • • • • • • • • • • • • • • • • • • •	Standard																				_
Standard •<	Standard																				_
Standard •<	Standard																				
	Standard																				
Standard • • • • • • • • • • • • • • • •	Standard	•	•		•		•		•				•				•		•		•
	Standard	•	•	•	•	•	•		•			•	•		•		•	•	•		•

All standard Signature products are Quantum Guard Elite coated and bevelled as standard. Please note all sizes and availability are correct at the time of press. The surface texture on Signature 36+ products differs from standard Signature products due to the inclusion of slip-resistant particles. Earthen Plaster has been designed to bring significant variation in surface texture across the product, resulting in an authentic feeling floor. For more information and samples please speak to your Area Sales Manager.

Size & Specification

*First finish shown in this column is the recommended surface finish for the product. Second surface texture option is available with a minimum order of 200 m²

C Ceramic
RM Riven Marble
EP Earthen Plaster

Product

152.4 × 457.2 mm (6" × 18")	304.8 x 304.8 mm (12" x 12")	304.8 x 457.2 mm (12" x 18")	457.2 x 457.2 mm (18" x 18")	304.8 × 609.6 mm (12" × 24")	Xtra 457.2 x 914.4 mm (18" x 36")	Xtra 184.2 x 1219.2 mm (7.25" x 48")	Xtra 228.6 x 1219.2 mm (9" x 48")	76.2 × 914.4 mm (3" × 36")	114.3 x 914.4 mm (4.5" x 36")	152.4 × 914.4 mm (6" × 36")	457.2 mm (18") and 914.4 mm (36") in length	609.6 mm (24") and 1219.2 mm (48") in length	Stripping	Cross Grain Stripping	Amtico Standard Laying Patterns	Designers' Choice / Endless Possibilities	Borders & Motifs	Must be installed with stripping	Can be installed tessellated
•	•	•	•	•	•					•			•		•	•	•		
•		•			•										•				
_				_									_						

Cross

Planks

Design

Stucco Cave	AR0AUC13	EP	Standard												•	•		
Stucco Clay	AR0AUC47	EP	Standard	•	•	•	•	•	•			•		•	•	•	•	
Stucco Flax	AROAUC39	EP	Standard	•	•		•	•	•					•	•	•	•	
Stucco Hay	AR0AUC17	EP	Standard	•				•	•						•	•	•	
Stucco Indigo	AR0AUC91	EP	Standard											•		•		
Stucco Pebble	AR0AUC38	EP	Standard						•						•	•		
Stucco Putty	AR0AUC30	EP	Standard													•		
Stucco Quartz	AR0AUC15	EP	Standard					•								•		
Stucco Sage	AR0AUC81	EP	Standard						•						•	•		
Tempus Echo	AROSTE13	С	Standard													•		
Tempus Embrace	AROSTE30	С	Standard					•								•		
Tempus Harmony	AROSTE41	С	Standard															
Tempus Pause	AROSTE37	С	Standard													•		
Tempus Restore	AROSTE29	С	Standard					•								•		
Tempus Soothe	AROSTE31	С	Standard															
Travertine Honey	AROSTV32	С	Standard					•								•		
Travertine Romano	AROSTV33	С	Standard													•		
Welsh Slate	AROSSL21	RM	Standard															
Worn Concrete	AROSTL39	С	Standard															

Straight Grain

All standard Signature products are Quantum Guard Elite coated and bevelled as standard. Please note all sizes and availability are correct at the time of press. The surface texture on Signature 36+ products differs from standard Signature products due to the inclusion of slip-resistant particles. Earthen Plaster has been designed to bring significant variation in surface texture across the product, resulting in an authentic feeling floor. For more information and samples please speak to your Area Sales Manager.

Packaging Information (Standard Amtico Signature)

Size & Specification

*First finish shown in this column is the recommended surface finish for the product. Second surface texture option is available with a minimum order of 200 m² except for Trace.

C Ceramic RM Riven Marble T Tick EP Earthen Plaster LD Light Dimple D Dimple				4 × 457.2 mm (6" × 18")	304.8 × 304.8 mm (12" × 12"	304.8 × 457.2 mm (12" × 18")	2 × 457.2 mm (18" × 18")	304.8 × 609.6 mm (12" × 24	Xtra 457.2 × 914.4 mm (18")	Xtra 184.2 × 1219.2 mm (7.25	Xtra 228.6 × 1219.2 mm (9" »	× 914.4 mm (3" × 36")	114.3 × 914.4 mm (4.5" × 36"	.4 × 914.4 mm (6" × 36")	2 mm (18") and 4 mm (36") in length	.6 mm (24") and .2 mm (48") in length	Stripping	Cross Grain Stripping	Amtico Standard Laying F	Designers' Choice / Endless Possibilities	Borders & Motifs	Must be installed with stri	Can be installed tessellate
Product Name	Product Code	Surface Textures*	Price Point	152.4	304	304	457.2	304	Xtro	Xtro	Xtro	76.2	114.3	152.4	457.2 914.4	609.6	Strip	O	Amt	Des	Bord	Mus	Can
Back to Black Vamp	AROABB22	Т	Advanced		٠		•			٠	٠	٠	٠	٠	•		٠	٠	٠	٠	٠		•
Back to Black Envy	AROABB28	Т	Advanced		٠		٠			٠	٠	٠	٠	٠	•		٠	٠	٠	•	٠		•
Bangkok	AROACF59	С	Advanced	•	٠	٠	٠	٠	٠			٠	٠	٠			٠		٠	٠	٠		
Chroma Black	AR0ACH22	С	Standard	•			٠	٠	٠		٠			٠	•		٠	٠	٠	٠	٠		
Chroma Blue	AR0ACH99	С	Standard	•			٠	٠	٠		٠			٠	•		٠	٠	٠	٠	٠		
Chroma Gold	AR0ACH79	С	Standard	•			•	٠	٠		٠			٠	•		٠	٠	٠	•	٠		
Composite Calcium	AROSGN11	С	Advanced	•	٠	•	•	٠	٠					٠			٠		٠	•	•		
Composite Flint	AROSGN32	С	Advanced	•	٠	٠	٠	٠	٠					٠			٠		٠	٠	٠		
Composite Pumice	AROSGN31	С	Advanced	٠	٠	٠	٠	٠	٠					٠			٠		٠	٠	٠		
Dublin	AR0ACF83	С	Advanced	٠	٠	٠	٠	٠	٠			٠	٠	٠			٠		٠	٠	٠		
Equator Flow	AR0AEQ13	С	Standard				•		٠						•	٠	•	٠	٠	٠	٠		•
Equator Tide	AR0AEQ40	С	Standard				٠		٠						•	•	•	٠	٠	٠	٠		٠
Equator Wave	AR0AEQ39	С	Standard				•		٠						•	٠	•	٠	٠	٠	٠		٠
Fragment Abyss	AROSFR22	RM	Advanced	•	•		•	٠	٠					٠			٠		٠	٠	٠		
Fragment Astro	AROSFR33	RM	Advanced	•	٠		٠	٠	٠					٠			٠		٠	•	٠		
Fragment Comet	AROSFR78	RM	Advanced	•	•		•	٠	٠					٠			٠		٠	•	•		
Fragment Nova	AROSFR11	RM	Advanced	•	•		•	٠	٠					٠			٠		٠	٠	٠		
Glint Orb	AR0AGG11	С	Advanced	•	•	•	•	•	•					•			٠		٠	•	•		
Glint Void	AR0AGG22	С	Advanced	•	•	•	•	•	•					•			•		٠	•	•		
Helsinki	AROACF90	С	Advanced	•	•	•	•	•	•			•	•	•			٠		٠	•	•		
Infinity Pulse	AR0A2048	С	Advanced	•	•	•	•	•	•		•	•		•	•		•	•	•	•	•		•
Infinity Spark	AR0A1131	С	Advanced	•	•	•	•	•	•		•	•		•	•		•	•	•	•	•		•
Infinity Strobe	AR0A3120	С	Advanced	•	•	•	•	•	•		•	•		•	•		٠	•	٠	•	•		•
Linear Chalk	AROALA11	С	Standard		•	•	•	•	•					•	•		•	•	•	•	•		•
Linear Graphite	AROALA33	С	Standard		•	•	•	•	•					•	•		•	•	•	•	•		•
Linear Metallic Spice	AROALA24	С	Standard		•	•	•	•	•					•	•		•	•	•	•	•		•
Linear Metallic Steel	AROALA21	С	Standard		•	•	•	•	•					•	•		•	•	•	•	•		•
Marcasite	AROAMR30	LD	Advanced		•		•										•					•	
Marrakech	AROACF51	С	Advanced	•	•	•	•	•	•			•	•	•			•		•	•	•		
Metal Foil	AROAME31	D	Advanced	•	•	•	•	•	•								•		•	•	•		
Metal Gold Leaf	AROAME71	D	Advanced	•	•	•	•	•	•								•		٠	•	•		
Metal Pewter	AROAME39	D	Advanced	•	•	•	•	•	•								•		•	•	•		
Metal Shot	AROAME33	D	Advanced	•	•	•	•	•	•								•		•	•	•		
Metal Tin	AROAME32	D	Advanced	•	•	•	•	•	•								•			•	•		
Mica Mix Earth	AROSMM44	С	Advanced	•	•	•	•	•						•			•		•	•	•		
Mica Mix Eggshell	AROSMM41	С	Advanced	•	•	•	•	•						•			•		•	•	•		
Mumbai	AROACF98	С	Advanced	•	•	•	•	•	•			•	•	•			•			•	•		
Napoli	AROACF75	С	Advanced	•		•	•	•	•			•	•	•			•			•	•		
Paris	AR0ACF92	С	Advanced		•																		
Patina Atom	AROAPT33	С	Standard				•	•				•								•	•		•
Patina Smalt	AROAPT22	С	Standard				•					•								•	•		
Patina Vapour	AROAPT31	С	Standard														•			•			
Rio	AROACF56	С	Advanced																				
Seoul	AROACF84	С	Advanced																				
Sevilla	AROACF64	С	Advanced																				
Shimmer Denim	AROASE39	С	Advanced																				
Shimmer Felt	AROASE34	С	Advanced																				
Shimmer Metal	AROASE33	С	Advanced																				
Umbra Dusk	AROAUA24	С	Standard																				
Umbra Eclipse	AROAUA33	С	Standard																				
Umbra Veil	AROAUA13	С	Standard																				

Straight Grain Tiles

All standard Signature products are Quantum Guard Elite coated and bevelled as standard. Please note all sizes and availability are correct at the time of press. The surface texture on Signature 36+ products differs from standard Signature products due to the inclusion of slip-resistant particles. Earthen Plaster has been designed to bring significant variation in surface texture across the product, resulting in an authentic feeling floor. For more information and samples please speak to your Area Sales Manager.

	76.2 x 914.4 mm	114.3 × 914.4 mm	152.4 x 4572 mm	152.4 x 914.4 mm	Xtra 184.2 × 1219.2 mm	Xtra 228.6 x 1219.2 mm	304.8×304.8 mm	304.8 x 457.2 mm	304.8×609.6 mm	457.2 x 457.2 mm	Xtra 457.2 x 914.4 mm
Plank/tile per box	60	40	60	30	19	16	45	30	23	20	10
M² per box	4.18	4.18	4.18	4.18	4.236	4.454	4.18	4.18	4.273	4.18	4.18
Weight (kg) per box	13.5	13.5	13.3	13.5	13.7	14.4	13.5	13.8	13.5	13.5	13.5
Boxes per pallet	48	48	48	48	48	48	48	48	48	48	48
M² per pallet	200.64	200.64	200.64	200.64	203.328	213.792	200.64	200.64	205.104	200.64	200.64
Weight (kg) per pallet	640	640	640	640	660	690	640	640	665	640	640

The Signature Collection has been designed for straightforward installation. Make your Signature statement by following these floor preparation and installation guidelines.



Intended Use

- Amtico Signature products are recommended for use over properly prepared concrete, suspended wood, metal and other suitable substrates.
- Do not install Amtico Signature products until the subfloor is prepared and the work of all other trades is complete.
- Amtico Signature products can be used with radiant under-floor heating systems, but note that the surface temperature of the subfloor must not exceed 27°C (81°F).
- Amtico Signature products are not intended for outside use.

Material Receiving, Handling & Storage

- Ensure materials delivered are the correct style, colour, shade and quantity; check tiles for visual defects.
- Report discrepancies immediately.

Jobsite Testing & Subfloor Preparation

- The building must be sealed with stable environmental conditions.
- Subfloor must be clean (free of dirt, old adhesives, paint, grease, wax or other contaminants that may stain or prevent adhesion), smooth, flat, sound, fit for purpose and free of movement and excess moisture.
- Test concrete for moisture content (country specific) or relative humidity in accordance with national regulations.
- Readings above the maximum permitted require the use of a surface damp proof membrane or adequate time for the floor to dry to an acceptable standard. Record test results and corrective action(s). Documentation is required for processing claims.
- Bring the subfloor to an acceptable condition using appropriate smoothing and levelling compounds.
 For wood subfloors use approved underlayment panels.
 Install surface preparation materials according to the manufacturers' instructions and ensure a smooth surface to prevent any irregularities or roughness from telegraphing through the new flooring.

Installation Procedures

- Inspect each tile for visual defects before installing.
- Installation of flooring implies acceptance of materials.
- Acclimatise Amtico Signature products, adhesive and subfloor to a stable condition between 18°C-27°C (64°F-81°F) for a minimum of 24 hours before, during and after installation. For best results and in particular when extreme temperature conditions exist, increase the acclimatisation to a minimum of 48 hours.
- Apply recommended Amtico adhesive according to label instructions. Adhesive selection should be appropriate to site conditions – see adhesive labels for more detailed information. Amtico will not be held responsible for any installation complaints if a non-recommended adhesive is used.
- The floor must be rolled using a 45 kg three-section roller in both directions.
- The finished floor should be protected from point loads and heavy traffic for 24 hours after installation and should not be washed for 48 hours.

Routine Maintenance

- Daily sweep or dust mop the floor and clean up all spills immediately.
- Perform damp mopping or machine cleaning (<450 rpm) as necessary. For routine everyday cleaning, use Amtico Maintainer or equivalent.
- When machine cleaning, use a 3M red pad or equivalent.
- Avoid cleaners that contain abrasives or solvents that may permanently damage the floor.

Periodic Maintenance

- Use stripper to remove ground in-dirt and old or worn coats of dressing
- Dressings can be applied if desired or as necessary.
 Follow the instructions for proper usage and application.

Caution

When kept clean and dry, Amtico Signature products have excellent slip-resistant properties. However, in common with other smooth floor coverings, water, other liquids, grease and other contaminants on the surface of the floor can make them slippery.

For further technical information please visit amtico.com/commercial/technical

Adhesives

Amtico SF Adhesive

An EC1 Plus-certified, water-based acrylic adhesive with a working time of up to one hour, recommended for use in all areas except those subject to heat and moisture.

2.5, 5 and 15 litres

Amtico PS Adhesive

PS Adhesive is an EC1 Plus-certified water-based acrylic adhesive that has an extended working time of up to three hours and is recommended for all areas except those subject to heat or moisture.

3, 6 and 14kgs

Amtico HT Adhesive

HT Adhesive is a single-part, wet-set, water-based acrylic adhesive that has very good temperature resistance. It has a working time of up to 30 minutes and is classified as EC1 Plus. It is recommended for areas subject to some heat variations, such as conservatories and areas receiving direct sunlight. It is also suitable for use where underfloor heating has been installed. 5 and 15 litres

Amtico HT Extra Adhesive

An EC1 Plus-certified single-part, water-based acrylic adhesive that has very good temperature resistance and improved grab, with a working time of up to 20 minutes. Recommended for areas subject to some heat variations, such as conservatories and adjacent to sunny windows. It is also suitable for use where underfloor heating has been fitted.

6 and 14kg

Amtico Universal 2-Part Adhesive

Universal 2-Part Adhesive is a wet-set adhesive that can be used for bonding Amtico Design Tile products in wet areas such as bathrooms.

It may also be used for high-temperature areas. Universal 2-Part has a working time of 40-60 minutes, is entirely solvent free and classified as EC1 Plus with respect to very low VOC emissions.

Use of Amtico Adhesives

Follow the instructions on the labelling, paying particular attention to the pot life and working times. Spread adhesives evenly using an A2 trowel. Do not use worn trowels. Only spread sufficient adhesive that can be covered within the recommended open time. The tiles should be rolled with a 45kg roller as soon as possible after installing and before the adhesive sets; timing will depend on site conditions and adhesive selection. Always clean away excess adhesive before it is allowed to dry; use a soft cloth moistened with adhesive remover.

Wear and Care Advice

Product Care

- Avoid using aerosol sprays and other silicone-based products as overspray can leave a residue and make the floor slippery.
- Use entrance matting at all external doorways. This will help reduce the chance of water, excess grit, dirt, small stones and other debris being walked onto the floor. Some rubber-backed matting can cause permanent staining.
- Spillages should be wiped up immediately. Residues of oils and greases are potential slip hazards; the affected area should be cleaned thoroughly with a neutral cleaner.
- Avoid contact with rubber, asphalt, some paints and shoe polishes, which can potentially stain the floor.
- Do not allow cigarettes, matches or other hot items to be deposited on the floor as permanent damage is likely to occur.
- Do not use steam mops as these may damage the tiles or cause adhesives to fail.

- Amtico products have good scratch-resistance properties.
 However sharp edges on some items of furniture can damage your floor. Care should also be taken when using vacuum cleaners, as they may scratch the floor.
- The use of furniture cups, felt pads or glides are essential to help reduce the risk of your floor being scratched.
- Do not drag heavy items of furniture across the floor as this will result in serious scratch marks. Care should be taken with a new floor when furniture and other appliances are being fitted or placed back into the space.
- Castors, furniture cups and other means of load spreading will help reduce the risk of indentation to the floor when used under heavy load-bearing furniture and appliances.

Accreditations

Our ethos is to combine creativity and innovation with the highest levels of quality – design, manufacturing, product and service.

WI STAM OHICE	Amtico Signature has been certified to achieve the M1 building materials emissions classification for indoor air quality from the Finnish Information Foundation RTS.	QB UPEC 4 3 2 2	Amtico Signature products have been UPEC classified, therefore conforming to local French legislation.
FB	Amtico is a member of the professional association for flexible floor covering manufacturers in Germany.	EN 14041 CITRIANOS	The CE mark is a confirmation by Amtico that our products are in compliance with European health, safety and environmental requirements (as required by Council Directive 89/106/EEC and detailed in EN 14041).
65 2001 UKAS UKAS UKAS UKAS UKAS UKAS UKAS UKAS	Our quality system complies with BS EN ISO 9001 and is certified by LRQA.	DGNB Double Goal shall be rectivative control to the state of the stat	Amtico International GmbH is a member of the DGNB German Sustainable Building Council.
floor score	Amtico Signature products are third-party certified for low-VOC emissions contributing towards good indoor air quality.	bsi. 150 140012015 Environmental Management	Amtico products comply with BSI ISO 14001 environmental standards.
Phthalate Free	Amtico Signature products are manufactured using both phthalate-free and bio-based plasticisers except for recycled content.	PVC Next	SOL PVC Pro is the French professional organisation of PVC flooring manufacturers; standing for their shared values and commitments related to environment, comfort,
Securities Property	Amtico Signature complies with Indoor Air Comfort Gold version 6.0 and is certified as a low-emissions product contributing to a healthy indoor environment.	RECYCLAGE PVC SOUPLE	related to environment, comfort, regulation and communication. Amtico International parlenaire de SOIS PVCPRO



Amtico UK & European Sales

Solar Park Southside Solihull, West Midlands B90 4SH, UK +44 (0) 121745 0800

Amtico Head Office

Kingfield Road Coventry CV6 5AA, UK +44 (0) 24 7686 1400

Amtico International Germany

Im Taubental 11 41468 Neuss, Germany +49 (0) 2131 359 16 0 info@amtico.de

Amtico International France

12 Rue Pernelle 75004 Paris, France +33 (0) 155 38 95 70 info@amtico.fr

Amtico International Scandinavia

Isafjordsgatan 22 164 40 Kista, Sweden +46 (0) 8 584 233 24 info@amtico.se

Amtico International HK Ltd

Rm 2003 20/F OfficePlus @ Wan Chai 303 Hennessy Rd, Hong Kong +852 2327 7703 samples@amtico.com

Amtico International Middle East, Africa & India

8th Floor Building Number 2 J&G DMCC, Dubai, UAE +971 (0) 50 192 33 46 samples@amtico.com

Amtico International Australia & New Zealand

PO Box 752 Jimboomba QLD 4280, Australia +61 (0) 477708418 australia.orders@amtico.com

amtico.com

Visit amtico.com for more information on our product range, inspiring ideas, maintenance and installation advice. Every effort is made to achieve accurate reproduction of products in this brochure, however printing limitations can be misleading. Selection of products should be made from actual samples. Samples are small pieces cut from standard tiles. They give only a general indication of the design. Tone and shading can vary slightly from batch to batch and it is not possible to guarantee that the sample will exactly match the material supplied. The policy of the Company is one of continuous development and improvement and the right is reserved to add or delete from the range or change patterns without prior notification. All metric sizes are rounded. All products are manufactured in line with EN ISO 10582 and EN1307. Brochure correct at the time of printing.



