







Monolithic drainage system for heavily frequented traffic areas.

Lightweight for easy, fast and low-cost installation

- maximum stability with minimum weight
- significantly lighter than channels made of mineral material
- especially easy transport and processing





Fast installation



Simple processing



Easy transport

RECYFIX® – corrosion-free and particularly sturdy

- High-Tech-Material from renowned Plastic Research Institute
- permanently resistant to frost, de-icing salt and UV light
- particularly durable even with frequent traffic





100% corrosion-free, especially in cases of frost and de-icing salt

Monolithic drainage system for heavily frequented traffic areas.

1 Requirements

Monolithic drainage channels in traffic areas must:

- be permanently corrosion-resistant
- be secure against vandalism
- be maintenance-free and drain reliably
- satisfy aesthetic demands

2 Application areas

- Parking areas
- Market places, public spaces
- School playgrounds
- Residential areas
- Gas stations
- Traffic areas in trade and industry

3 Solution

Therefore, RECYFIX MONOTEC channels are especially suitable for draining such surfaces:

- Lightweight and easy processing for cost-effective installation
- Channel made of specially resistant modified polypropylene
- Leak-proof and chemical-resistant
- Sturdy and unbreakable
- Very quick to install







Installation in asphalt surface



Particularly resistant to dynamic forces



Installation in concrete surface




Installation in paving surfaces



Ideal for heavily-trafficked areas

The benefits of the **RECYFIX®MONOTEC NEW**

100% corrosion free





high hydraulic capacity

- optimised inlet surface with FIBRETEC design
- high volume through slim channel construction
- = safety



low weight ensures easy handling on site

- significantly lighter than channels made of mineral material
- especially easy transport and fast installation
- = Cost savings

Further details on page 3!



Fast installation



Easy transport



Simple processing







unbreakable

- elastic and especially resistant material (PP)
- resistant in daily use to traffic volume and temperature differences
- = safety





monolithic channel for maximum stability

- Channel and grating = one part
- Continuously withstands the highest traffic loads
- = safety



high resistance

- high resistance to frost, de-icing salt and UV light
- withstands high temperature differences
- chemical-resistant
- = Durability



low maintenance


- easy cleaning by rinsing through the inspection box
- durable high-quality appearance
- = Cost savings

RECYFIX® MONOTEC NEW

Optimal hydraulic capacity through slim design.

The RECYFIX MONOTEC channel is made of highly resistant and unbreakable polypropylene. Therefore, a particularly slender design is possible which has a positive effect with regard to drainage capacity. The smallest model, with a nominal width of 100 mm and a height of 230 mm, already achieves a drainage cross-section of 190.5 cm². Monolithic channels, made from other materials, must have much thicker sidewalls which significantly reduces the drainage cross-section.

The RECYFIX MONOTEC Channel range consists of 3 heights with a nominal width of 100 mm and one model with a nominal width of 200 mm. Long-term practical tests and computer-aided simulations lead to the same result: The RECYFIX MONOTEC accumulates heavy rainfall, provides a sufficient backwater reserve and drains large surfaces safely and reliably.



RECYFIX® MONOTEC

| Nominal size | Height | Drainage cross-section | Volume/ Channel |
|--------------|--------|---------------------------|--------------------|
| 100 mm | 230 mm | 190.5 cm² | 19.1 l |
| 100 mm | 280 mm | 245.5 cm² | 24.6 l |
| 100 mm | 380 mm | 355.5 cm² | 35.6 l |
| 200 mm | 450 mm | 746.1 cm² | 74.6 l |



Maximum hydraulic capacity

The fiber-reinforced polypropylene material enables a slim channel design. As a result, a maximum hydraulic capacity is achieved.



NW 100, Type 230



NW 100, Type 280




NW 100, Type 380



NW 200, Type 450



NW 200, Type 450



Lower drainage capacity, up to 45%, with monolithic channels made from other materials

FIBRETEC® slotted grating: Proven to make progress

In 2010, HAURATON invented the FIBRETEC slotted grating. This grating is specially designed for maximum hydraulic performance. Optimized inlet radii ensure that the largest amount of water is led into the channel within the shortest time. More than one million channels sold expresses its great popularity. Deliberately, the design has now been transferred to the RECYFIX MONOTEC. Along with the enormous volume of the channel, a product with the highest hydraulic demands has emerged - the perfect combination of water intake, retention and drainage.



Testing at HAURATON Hydraulic Center in Budapest

RECYFIX® MONOTEC NEW

Monolithic drainage system for heavily frequented traffic areas.

RECYFIX MONOTEC channels meet the requirements of DIN EN 1433 and are suitable for the following load classes:



Category C 250, Load Class 250 kN



Category D 400, Load Class 400 kN

If in doubt, always select the higher class.



RECYFIX MONOTEC channels made of modified polypropylene, according to DIN EN 1433, CE-conform.



Trash box made of galvanized steel with pipe connection possibility DN 200. Removable grating made of modified polypropylene for access to channel system.




Connection plate for flexible connection of different channel types with the trash box and closing cap for the closing of trash box.




End caps for channel start/channel end (DN 100).






Ħ hauraton




RECYFIX® MONOTEC Step Fall NEW

Reliable hydraulic performance for channel runs with a stepped slope.







RECYFIX® MONOTEC Step Fall Adapter, black, for channel runs with step fall

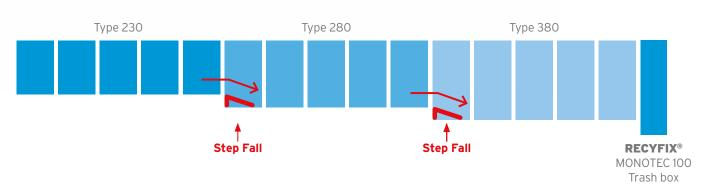


Step Fall Adapter for transition from type 230 to 280




Step Fall Adapter for transition from type 280 to 380

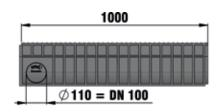
RECYFIX® MONOTEC Channels 100:

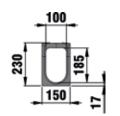



Monolithic channel

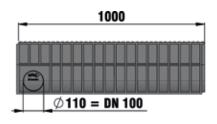
RECYFIX®MONOTEC 100, class D 400

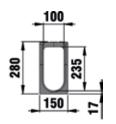




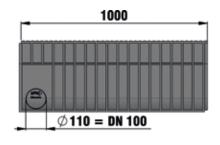


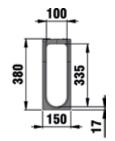












| | Length mm | wiath | mm | cross-sect. cm²/m | cross-sect. | weight kg | No. |
|----------|--------------|-------|-----|----------------------|-------------|--------------|-------|
| Type 230 | 1000 | 150 | 230 | 372 | 190,5 | 7,85 | 36000 |
| Type 280 | 1000 | 150 | 280 | 372 | 245,5 | 8,63 | 36005 |
| Type 380 | 1000 | 150 | 380 | 372 | 355,5 | 10,25 | 36015 |



Accessories

Trash box



Trash box with galvanised bucket



Technical drawing, trash box with galvanised bucket



Connection plate with screw set, galvanised, channel type 230



Closing cap with screw set, galvanised

| | Length mm | Width mm | Height mm | Weight kg | ltem No. |
|--|--------------|-------------|--------------|--------------|-------------|
| Trash box with galvanised bucket | 510 | 160 | 395 | - | 36045 |
| Looking handle with screw for protecion against vandalism | = | - | - | - | 36098 |
| Connection plate with screw set, galvanised, channel type 230 | - | 216 | 283 | - | 36032 |
| Connection plate with screw set, galvanised, channel type 280 | - | 216 | 283 | - | 36037 |
| Connection plate with screw set, galvanised, channel type 380 | = | 216 | 283 | - | 36047 |
| Closing cap with screw set, galvanised, for trash box/inspection box | - | 216 | 283 | - | 36023 |

All trash and inspection boxes are factory-made with the end face open to enable a modular use for all application situations:

⁻ Option 1: one-sided channel connection: You will need 1 connection plate with the same channel height (= same type) and an closing cap.


- Option 2: two-sided channel connection: You will need 2 connection plates with the same channel height (= same type).

Accessories

Inspection box







Technical drawing, inspection box



Connection plate with screw set, galvanised, channel type 280



Closing cap with screw set, galvanised

| | Length mm | Width mm | Height mm | Weight kg | Item No. |
|--|--------------|-------------|--------------|--------------|-------------|
| Inspection box | 520 | 160 | 388 | - | 36035 |
| Looking handle with screw for protecion against vandalism | - | - | - | - | 36098 |
| Connection plate with screw set, galvanised, channel type 230 | - | 216 | 283 | - | 36032 |
| Connection plate with screw set, galvanised, channel type 280 | = | 216 | 283 | = | 36037 |
| Connection plate with screw set, galvanised, channel type 380 | - | 216 | 283 | - | 36047 |
| Closing cap with screw set, galvanised, for trash box/inspection box | = | 216 | 283 | = | 36023 |

All trash and inspection boxes are factory-made with the end face open to enable a modular use for all application situations:

- Option 1: one-sided channel connection: You will need 1 connection plate with the same channel height (= same type) and an closing cap.
- Option 2: two-sided channel connection: You will need 2 connection plates with the same channel height (= same type).



End caps



End cap closed, galvanised, type 230



End cap with horizontal UPVC-outlet DN 100, galvanised, type 280

| | Length mm | Width mm | Height mm | Weight kg | ltem No. |
|--|--------------|-------------|--------------|--------------|-------------|
| End cap closed, galvanised, type 230 | - | 150 | 225 | 0,5 | 36080 |
| End cap closed, galvanised, type 280 | = | 150 | 275 | 0,6 | 36082 |
| End cap closed, galvanised, type 380 | - | 150 | 375 | 0,8 | 36086 |
| End cap with horizontal UPVC-outlet DN 100, galvanised, type 230 | = | 150 | 225 | - | 36090 |
| End cap with horizontal UPVC-outlet DN 100, galvanised, type 280 | = | 150 | 275 | - | 36092 |
| End cap with horizontal UPVC-outlet DN 100, galvanised, type 380 | - | 150 | 375 | = | 36096 |

Further accessories



Step Fall Adapter for step slope, from type 230 to 280

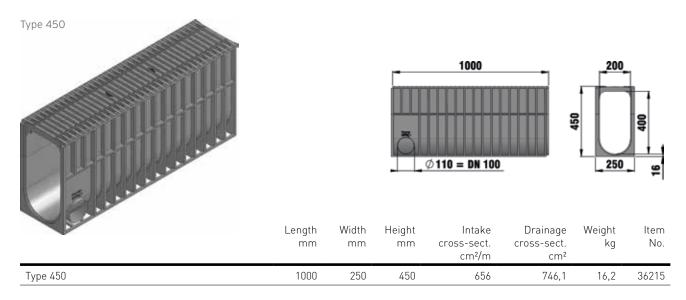


Step Fall Adapter for step slope, from type 280 to 380

| | Length mm | Width mm | Height mm | Weight kg | ltem No. |
|--|--------------|-------------|--------------|--------------|-------------|
| Step Fall Adapter for step slope, from type 230 to 280 | 510 | 125 | 112,5 | 0,7 | 36070 |
| Step Fall Adapter for step slope, from type 280 to 380 | 510 | 125 | 162,5 | 0,8 | 36071 |

Monolithic channel


RECYFIX®MONOTEC 200, class D 400



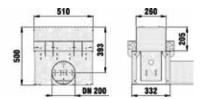


Accessories

Trash box



Trash box with galvanised bucket



Technical drawing, trash box with galvanised bucket



Connection plate with screw set, galvanised, channel type 450



Closing cap with screw set, galvanised, for trash box/inspection box

| | Length mm | Width mm | Height mm | Weight kg | Item No. |
|--|--------------|-------------|--------------|--------------|-------------|
| Trash box with galvanised bucket | 510 | 260 | 500 | - | 36245 |
| Looking handle with screw for protecion against vandalism | = | - | - | - | 36298 |
| Connection plate with screw set, galvanised, channel type 450 | = | 316 | 283 | = | 36247 |
| Closing cap with screw set, galvanised, for trash box/inspection box | - | 316 | 283 | - | 36223 |

All trash and inspection boxes are factory-made with the end face open to enable a modular use for all application situations:

Option 1: one-sided channel connection: You will need 1 connection plate with the same channel height (= same type) and an closing cap.


Option 2: two-sided channel connection: You will need 2 connection plates with the same channel height (= same type).

Accessories

Inspection box



Inspection box



Technical drawing, inspection box



Connection plate with screw set, galvanised, channel type 450



Closing cap with screw set, galvanised, for trash box/inspection box

| | Length mm | Width mm | Height mm | Weight kg | Item No. |
|--|--------------|-------------|--------------|--------------|-------------|
| Inspection box | 510 | 260 | 493 | - | 36235 |
| Looking handle with screw for protecion against vandalism | - | - | - | - | 36298 |
| Connection plate with screw set, galvanised, channel type 450 | - | 316 | 283 | - | 36247 |
| Closing cap with screw set, galvanised, for trash box/inspection box | - | 316 | 283 | - | 36223 |

- All trash and inspection boxes are factory-made with the end face open to enable a modular use for all application situations:

 Option 1: one-sided channel connection: You will need 1 connection plate with the same channel height (= same type) and an closing cap.
- Option 2: two-sided channel connection: You will need 2 connection plates with the same channel height (= same type).

End caps



End cap closed, galvanised, type 450



End cap with horizontal UPVC-outlet DN 150, galvanised, type 450

| | Length mm | Width mm | Height mm | Weight kg | Item No. |
|--|--------------|-------------|--------------|--------------|-------------|
| End cap closed, galvanised, type 450 | - | 250 | 445 | 1,7 | 36286 |
| End cap with horizontal UPVC-outlet DN 150, galvanised, type 450 | = | 250 | 445 | - | 36296 |



Your way to the tender text on **hauraton.com**

- a) Product known
 - Go to the product page.



b) Product unknown

Go to the specification tool.

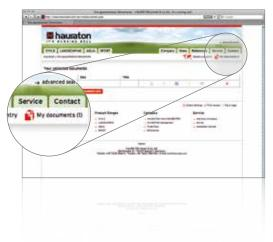


- choose field of application, loading capacity and nominal size
- select from the proposed systems / items

2 Choose required format and add it to your documents

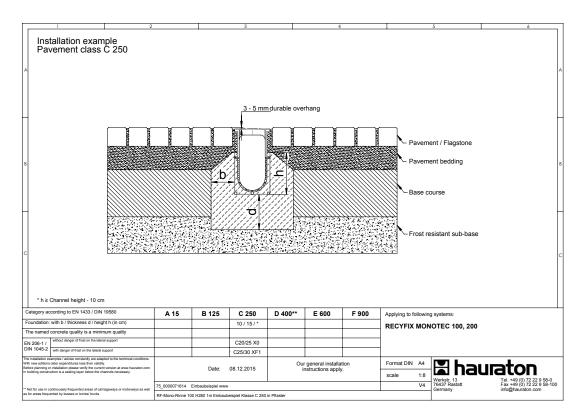




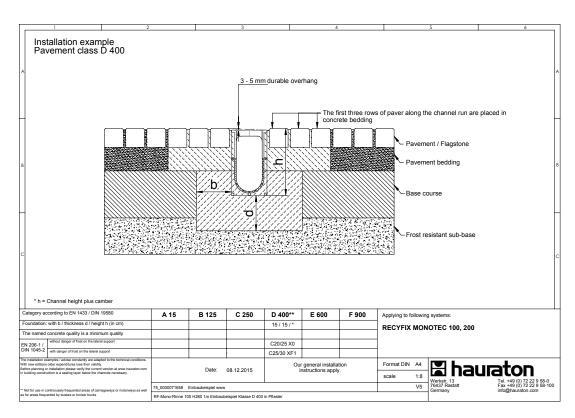


Installation examples **RECYFIX**®MONOTEC

Installation example pavement, class C 250

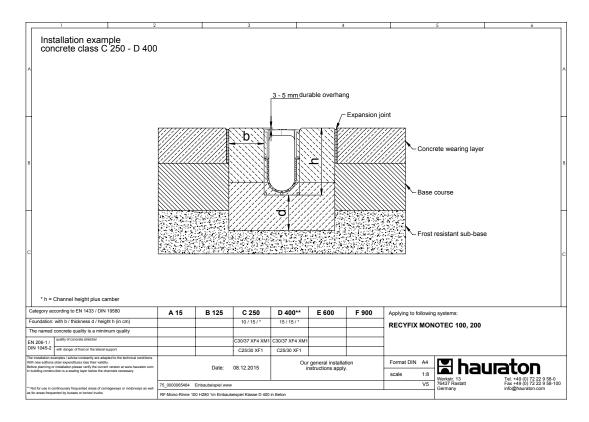


Installation example pavement, class D 400

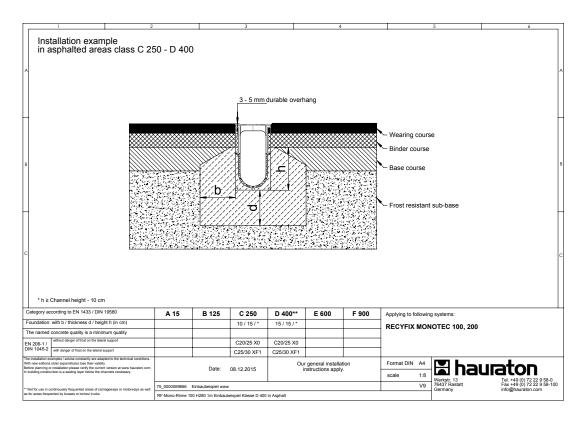




Installation example concrete, class C 250 - D 400



Installation example asphalt, class C 250 - D 400





Reply via Fax +49 7222 958-222 Please mark: $\hfill\Box$ I have a $\hfill\Box$ I to take advantage of your free individual planning support. ☐ I would like a visit from a **technical advisor**. $\hfill \square$ I am in interested in your productline. Please send me your complete **HAURATON GmbH & Co. KG** planning documents. Werkstraße 13 Company Tel. +49 7222 958 0 Last name/First name Street address/PO Box www.hauraton.com Zip code/City Our email newsletter keeps you informed about current projects, new products and other facts worth knowing. I would like to subscribe to the email newsletter. EMail

Authorized Dealer