

HIGH PERFORMANCE ENTRANCE MATTING

# INTRAform DM

Heavy duty aluminium Entrance Matting with extra wide fibre inserts for optimum moisture absorption in high traffic areas.



STRENGTH RATING - EXTREME



ZONAL OPTION - 1 AND 2



WIDE RANGE OF DESIGN OPTIONS




WARRANTY - 10 YEARS

### SPECIFICATION

Product Reference	INTRAform DM Entrance Matting
Strength Rating	Extreme - suitable for areas with heavy foot and wheeled traffic
Zonal Location	Use Zone 1 inserts for external areas Use Zone 2 inserts for internal areas Combination Zone 1 & 2 inserts can be specified for dual performance
Construction	100% recycled aluminium construction. Closed construction Interlocking Plank system.
Typical Application	High Traffic locations such as Shopping Centres, Commercial Offices, retail stores etc
Design Options	Wide range of design options available Bespoke anodised to special order
Weight	12.2kg/m2
Matwell Framing	INT019
Slip Rating	Will vary with insert, in excess of PTV 38
Warranty	10 years
Sustainability	100% recycled aluminum. All inserts recyclable/re-usable 100% Econyl Fibre (Premier and Elite)

#### PROFILE



1 2

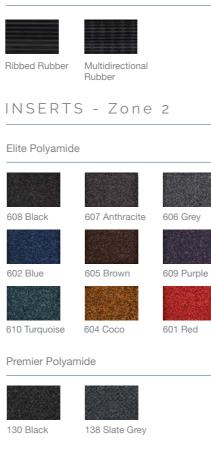
3

4 5

A	19mm
В	16.5mm
С	66.4mm Module
D	132.8mm Plank Size

Finished Floor surface
Recessed matwell frame
Levelling latex to matwell base
Screed sub-floor
Screw fixings

### INSERTS - Zone 1



Linear Polypropylene


#### Select Polyamide








## PROFILE COLOUR OPTIONS












INTRAform DM



Solent University
Preston Bus Station
Solent University
Solent University
Solent University
Solent University





14 HEADLANDS BUSINESS PARK, SALISBURY ROAD, BLASHFORD, RINGWOOD, BH24 3PB 01425 472000 WWW.INTRASYSTEMS.CO.UK