

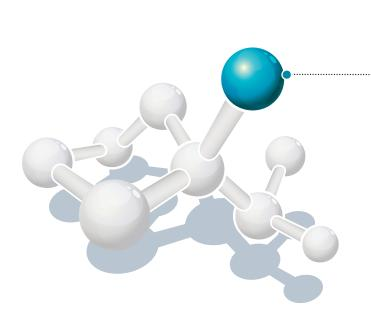
Abloy UK School Street Willenhall, West Midlands WV13 3PW

Phone +44 (0)1902 364500 Fax +44 (0)1902 364501 Email sales@abloy.co.uk www.abloy.co.uk

Direct line - Sales Office 0845 071 3844 (UK only) Direct line - Customer Services 0845 071 3855 (UK only) Calls charged at local network rates

From product supply through to planned and implemented door control solutions... it's in our DNA

We are the UK's leading experts on door locking and functionality. Our product range, including industrial locking, connects like the molecular diagram below, to form complete, secure, compliant and lasting solutions trusted by organisations around the UK and Ireland for whom compromise is not an option.



Product supply >

Simply order the products you need from our friendly and knowledgeable staff

Expertise >

Helpful advice when you need it from our door control specialists

Planning and specification >

For larger projects, call on us for full service assessment and planning of your needs, from fire exiting and compliance to master key strategies

Due to a continuous programme of development, Abloy UK reserves the right to make alterations without notice. For technical reasons connected with colour reproduction the colours shown may vary slightly from those of the product. All dimensions provided within this catalogue are approximate and for guidance only.

E. & O. E. For terms and conditions of sale, please refer to the current price list. Abloy UK markets high quality products and accessories for security applications. Our customer base provides solutions to a broad spectrum of public and private organisations throughout the UK and Ireland.













INDUSTRIAL LOCKS FOR OEM APPLICATIONS

The choice is yours. A large range, with a selection for virtually any application, giving the OEM real flexibility - and the reassurance of providing products with effective locking.





CI/SfB

(31.59) Xt7

An ASSA ABLOY Group brand ASSA ABLOY

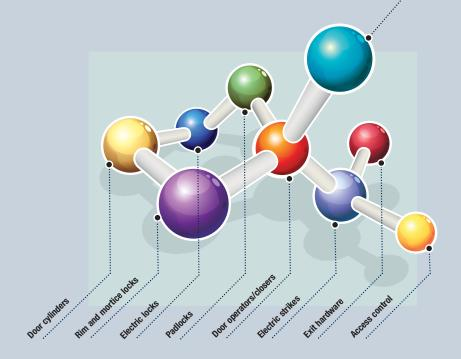
Integrated door control solutions... it's in our DNA

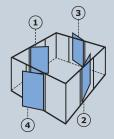
Abloy UK are the leading locking provider in the UK and Ireland and we are pleased to welcome you to this catalogue of our products.

Industrial locking for OEM forms just part of our total service, with a wide range of products and capabilities that integrate perfectly - like our molecular diagram below - to provide a complete door security and functionality solution. There is a catalogue for every category below and you can find our products online at www.abloy.co.uk.

To gain advice or expertise with planning, specification and implementation of any door solution, call us on +44 (0)1902 364500.







The correct hand of a door can be selected using this diagram. Standing inside the box looking out, choose your door hand from 1 to 4, determined by the hinge side and if the door opens inwards or outwards.



The key flag logo confirms that ABLOY® products have a Finnish origin

Finnish-made ABLOY® products are known worldwide for their high quality and performance; globally ABLOY®® is the leader in high quality locking solutions. You can be confident that the products in this catalogue have been manufactured in Finland to the highest standards.





Protec

This two way mechanism incorporates all the latest technology and is fully patented in the UK and Ireland until 2019.

- A virtually pickproof mechanism that's impossible to manipulate
- Exceptionally smooth key entry and operation
- Thin, light but incredibly strong key
- Extensive master keying possibilities
- Can be master keyed and keyed alike with cylinders, cam and furniture locks as well as padlocks.
- Choice of security levels



Product Statement

All ABLOY® cylinders use a rotating disc principle and are therefore immune to the practice of "bumping".

This technique involves the manipulation of the pins inside the lock and, as ABLOY® cylinders do not use pins, this technique is totally ineffective.



Locks available with Protec mechanisms





















To order a Protec mechanism, add /PT after the part number

Sentry

"bumping".

The latest one way mechanism dedicated to padlocks, cam and furniture locks operating with a strict key registration system, ensure that keys cannot be cut without the correct authorisation.

Recommended as an upgrade to the earlier CLASSIC, HIGH PROFILE and EXEC systems,

This technique involves the manipulation of the pins inside the lock and, as ABLOY® cylinders do not use pins, this technique is totally ineffective.

SENTRY has considerable advantages over its predecessors.

- A bump proof mechanism
- A smoother more reliable operation
- 365 million different combinations combinations and master keying possibilities
- A large symmetrical double sided key makes key entry much easier
- A patent in the UK and Ireland on the mechanism and key until 2027 ensures against the unauthorised copying of keys





Locks available with Sentry mechanisms







Available from October To order a Sentry mechanism, add /SY aft the part number



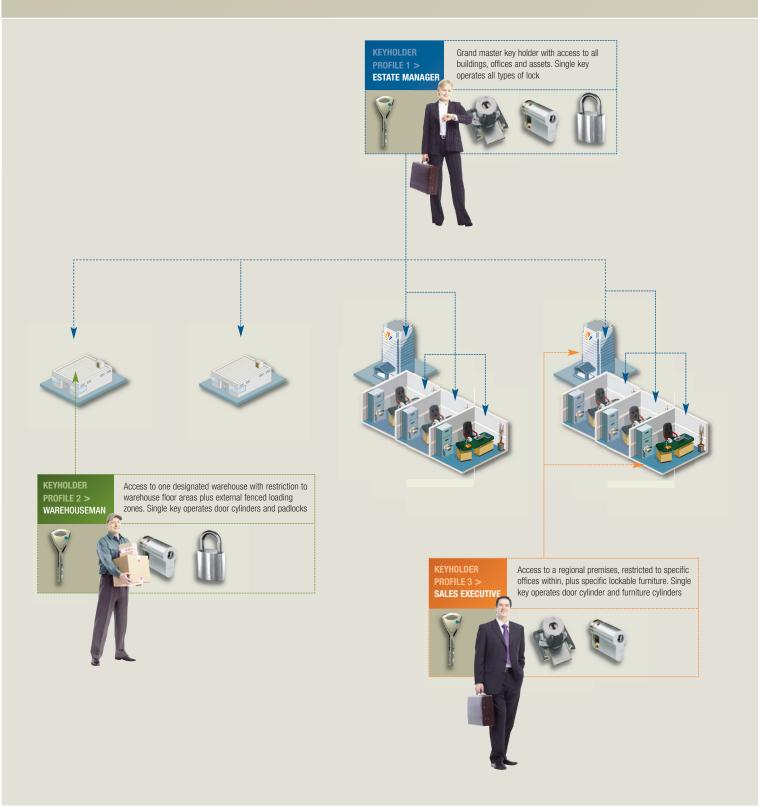


Master key solutions through ABLOY® cylinder mechanisms

ABLOY® key mechanisms are particularly suited to master key suites, providing keyholding simplicity to often complex requirements. The simplest solution is a master key system with all locks operated by individual keys and an overriding master key operating all locks. Our solutions also encompass highly sophisticated key architecture, providing multilevel restriction with multiple master keys operating

across many sites, overridden by a single grand master key.

A snapshot within a typical master key solution is illustrated below, with the level of key access dictated by seniority of position in the organisation as well as by access requirements.




A wide range of applications and environments

The extensive range of ABLOY® cam locks includes locks in a variety of sizes and different modes of operation, making them ideally suited to a wide range of applications. We offer cam locks to fit almost any size, thickness or type of metal or wooden doors in the most demanding security institutions and industries.

Manufacturers choose ABLOY® locks to secure their high-quality, high-value products such as:

- vending machines
- parking meters
- safe deposits
- gaming machines
- mobile phone base stations

- transport containers
- switch cabinets
- rifles
- pay phones
- museum display cabinets



CL100 CL101 CL103 CL104 CL105 CL106

CL107 CL108

General

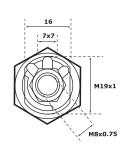
All cylinder housings are chrome plated brass. (CL105 is case-hardened chrome plated steel with first disc nickel plated case hardened steel).

Cylinder drums and end nuts of brass. Control washers, nut lock washers and hex nuts of zinc plated steel.

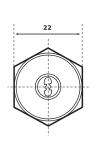
Ordering

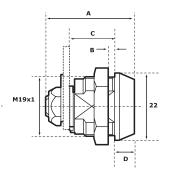
Please ensure that you quote the cylinder mechanism and cam turn required. Cam arms and fitting plates supplied separately - please see page opposite.

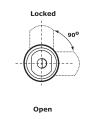


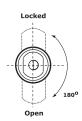


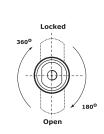
SECURITY RATING: HIGH







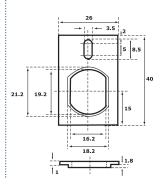




					1			
SPECIFICATION	CL105	CL104	CL107	CL100	CL101	CL103	CL106	CL108
Length mm (A)	33	33	33	37	37	43	43	30.5
Max door thickness mm (B)	9.5	9.5	9.5	13.5	13.5	19.5	19.5	5.5
Cam distance mm (C)	18.5	18.5	18.5	22.5	22.5	28.5	28.5	14.5
Collar mm (D)	6.5	6.5	6.5	6.5	6.5	6.5	6.5	8
No. of discs	9	9	9	11	11	11	11	7
Key removable locked position only	•	•	•••••	•		•	**************	•
Key removable locked and unlocked position	•	••••••	•	******************	•	***************************************	•	
Cam turns:	••••••			••••••	•••••			••••••
90° 180° 360°	:	•	•	•	•	•	•	:
Cylinder mechanism	••••••	***************************************			• • • • • • • • • • • • • • • • • • • •	***************************************		
EXEC (EX)	•	•	•	•	•	•	•	
Protec (PT)	•	•	•	•	•	•	•	•
Sentry (SN)	•	•	•	•	•	•	•	•

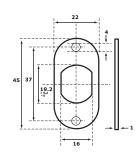
455328

Fitting plate for use on inside of wooden door to prevent lock rotating



466091

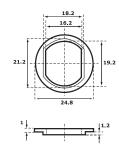
General purpose fitting plate



434613

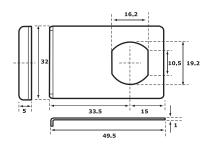
Fitting plate used mostly when replacing Scandinavian specification cam locks

CAM LOCKS / ACCESSORIES



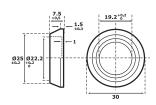
GL1

Fitting plate for glass doors



804757

Bezel protector



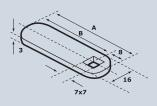
4841003

Plastic protection ring for fitting between cam lock and face of glass



Straight Cam

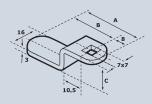
Nickel plated steel finish



DIMENSIONS	A	В
455608	26	18
434815	30.5	22.5
434869	33	25
455322	35	27
434609	38	30
434794	40	32
455556	45	37
455548	48	40
455494	53	45
455797	58	50
455606	68	60

Offset Cam

Nickel plated steel finish



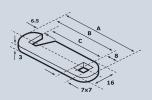
DIMENSIONS	A	В	С
455678	32	24	13.3
434959	33	25	26.5
455333	35	27	5
434928	35	27	6.5
455499	35	27	9.5
455525	35	27	10.5
434816	36	28	12
434799	36	28	22
455557	37	29	18.5
434766	38	30	15

DIMENSIONS	А	В	С
434667	38	30	7
435097	40	32	5
434702	40	32	19
434635	45	37	5
434700	45	37	8
434852	45	37	13.3
434757	48	40	19
434788	50	42	12.5
455461	61	53	18



Hooked Cam

Nickel plated steel finish



DIMENSIONS	A	В	C
455514	31	23	16.5
434605	32	24	17.5
455332	35	27	20.5
455492	42.5	34.5	28
434818	47.5	39.5	33
455780	58	50	43.5
455549	60.5	52.5	46

General

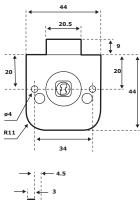
- Cylinder housing chrome plated zinc
- Lockcase, striker plate and bolt of nickel plated steel
- Latchbolt (OF217 and OF234) of brass

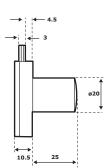
Ordering

• Please ensure that you quote cylinder mechanism, striker plate and escutcheon



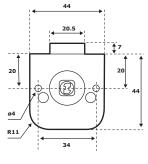


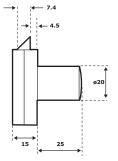




0F231 Spring latch

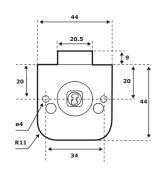


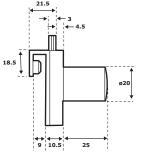




0F232 Flat bolt

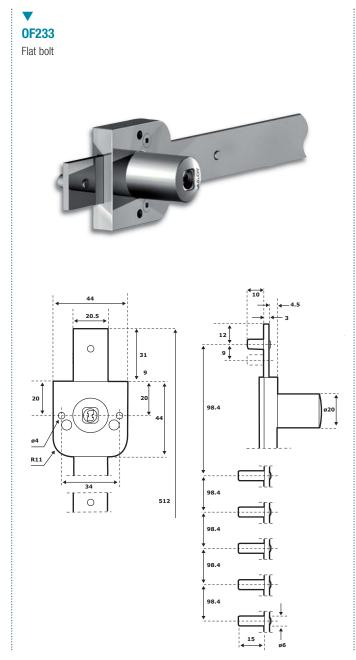


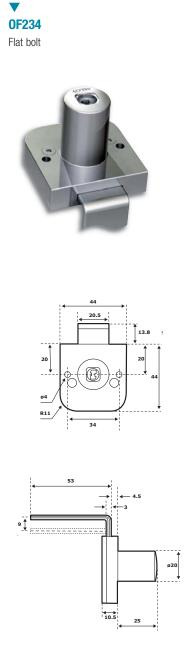


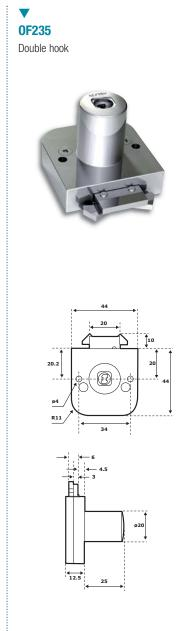


SPECIFICATION	0F230	0F231	0F232	0F233	0F234	0F235
No. of discs	11	11	11	11	11	11
Key removable locked position only		•		•	•	•
Key removable locked and unlocked position	•	***********	•	••••••	************	•
Cylinder length	25	25	25	25	25	25
Door thickness (mm)	25	25	8	25	25	25
Striker plate (to be ordered separately)	434980 434981 455365	434980 434981 455365	434980 434981 455365	434980 434981 455365	434980 434981 455365	802330
Cylinder mechanism Sentry (SN) EXEC (EX)	•	•	•	•	•	•

FURNITURE LOCKS





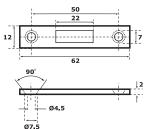


Striker plates for ABLOY furniture locks

Striker plates are made of nickel plated steel

802330

Striker plate for OF205





401746

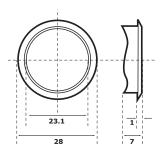
Escutcheon ring. Trim to cover drill hole

General

Chrome plated brass.

Please note: The diameter of the fitting hole must be 23-24mm.

Please add 4mm to the maximum door thickness measurement stated in chart.





413529

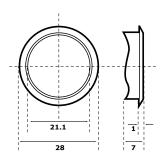
Escutcheon ring. Trim to cover drill hole

General

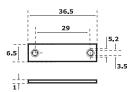
Chrome plated brass.

Please note: The diameter of the fitting hole must be 23-24mm.

Please add 4mm to the maximum door thickness measurement stated in chart.

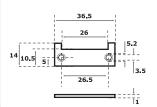


434980



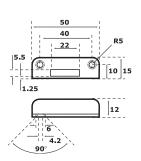


434981



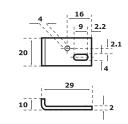


434987





455365



General

Cylinder housings and drums of chrome plated zinc.

Collars and cylinder rings of chrome plated brass.

Bolts of nickel plated steel.

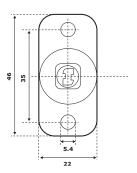
Ordering

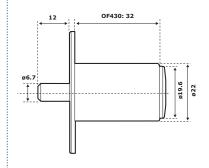
Please ensure that you quote the cylinder mechanism required.

0F430

Push button lock (general)



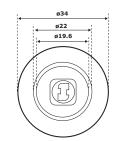


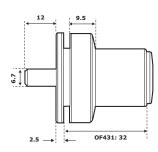




Push button lock (glass)



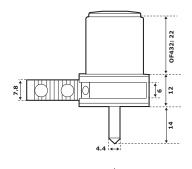


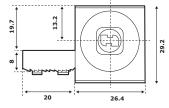


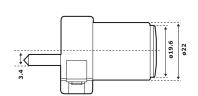
0F432

Push button lock (6mm glass)







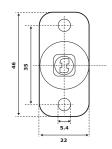


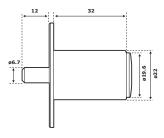
0F433

PUSH BUTTON LOCKS

Push button lock (general)







SPECIFICATION	0F430	0F431	0F432	0F433
No. of discs	11	11	11	11
Cylinder length	32	32	22	32
Overall length	44	46	48	44
Door thickness (mm)	32	2-9		32
Cylinder mechanism EXEC (EX) Protec (PT) Sentry (SN)	•	•	•	•



CL290

Spring loaded latch



CL291

Deadlocking latch

General

For vending/laundry machines or display cases with lift off or hinged tops.

Features

- Key removable in locked position only.
- Cylinder housing chrome plated steel.
- Latch bolt nickel plated steel and plug face of chrome plated case hardened steel.
- Available with EXEC and PROTEC 9 disc cylinders.



EP400

Key removable in on and off positions



on or off

Key removable in positions



EP402

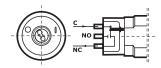
Momentary contact

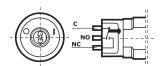


SECURITY RATING: HIGH





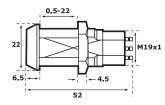


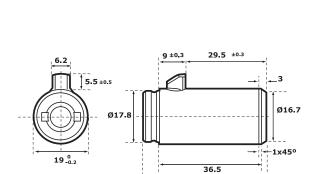




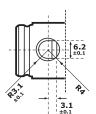








38.5 ^{+0.3} 44.3 +0.3





(max dimensions)

NB. Hole for bolt must be at least Ø7.5



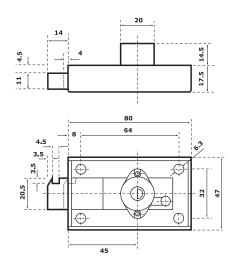
SC210

Single cylinder lock

Features

- Notch in the bolt can be used to engage an electric strike for deadlocking.
- Locking can be done with customer's key only.







SC211

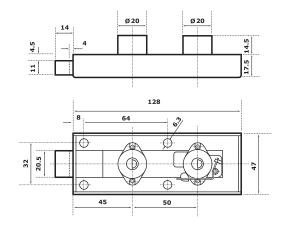
Dual cylinder lock

Features

- One cylinder is operated with customer's key and the other by the banker's
- Supplied complete with two keys for each cylinder.

• To open the lock both keys are needed but locking can be carried out using just the customer's





General

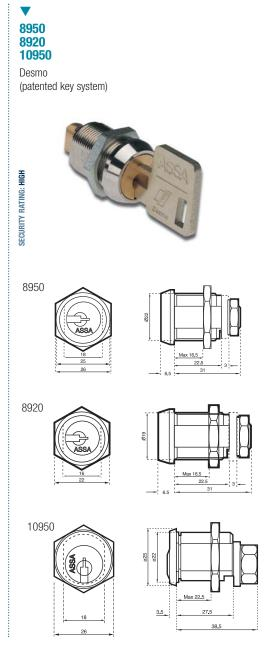
All cylinder housings are nickel plated brass. Cylinder drum of brass. Locking washer and nuts of zinc plated steel. Stop washer nickel plated brass.

Ordering

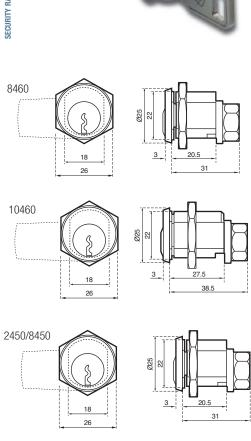
A wide selection of cam arms can be found on pages 18 and 19. Cam locks will be supplied right hand turning as standard, left hand is available on request. Drill protection is available as an additional cost.

Please note ASSA cam locks can only be master keyed with other cam locks or card/coin locks using the same mechanism. Padlocks can also form part of a master key system when all locks are on the DESMO short key.

DESMO is a patented system ideally suited to outdoor applications and harsh environments.



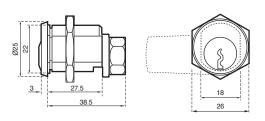




10450 13450

5 pin



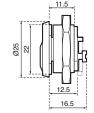


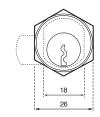
1451

3 pin for use where space is limited. Finish: bright nickel.









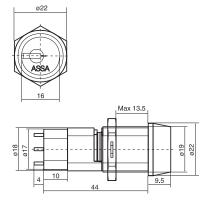
Switch lock

CAM LOCKS

8925

Key removable in off position only





1 451 8
8
•
•
•
•
• • • • • • • • • • • • • • • • • • • •
No

490583-000-57

4.5mm nut (M11)



490657-900-002

Front plate





491299-000-57

Nail on plate ø34





491439-000-57

6.5mm nut (M11)





417008-900-002

2mm square front plate ø34





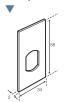
491449-000-57

Rear fixing plate



491450-900-002

Front plate





391053-000-00

Dust cap





490610-000-57

3.5mm mounting nut





490246-000-57

Locking washer





490271-900-002

7mm Brass Bezel ø30



490821-900-011

Front plate for counter sunk wood screws





492262-000-57

3.5mm mounting nut



Fitted by locking machine screws.

31



Cams for ASSA 1451 lock

Cams suitable for use with 1451 3-pin cam lock. Manufactured from 2mm thick zinc plated steel.

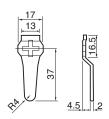




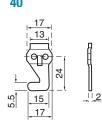
37



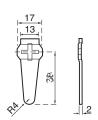
39



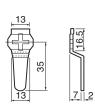
40







3164



CAMS

Cams for ASSA locker locks and cam locks

01	02	03	05	06	13	14	15
20 3	20 3	8 9	20, 3	20 3	3 - 5:12 - 20 - 8.5	3 9 9 9 9 9 9 9 9 9 9 9 9 9 9 9 9 9 9 9	3-1-1-1-1-1-1-1-1-1-1-1-1-1-1-1-1-1-1-1
16	17	18	20	56	64	66	68 3-H-
20, 3	20 3	45	3 1 1 1 1 1 1 1 1 1 1 1 1 1 1 1 1 1 1 1	3 0 0 0 0 0 0 0 0 0 0 0 0 0 0 0 0 0 0 0	3 92 92 92 93 93 93 93 93 93 93 93 93 93 93 93 93	8.5	47 8.5
69	71	74	75	76	78	80	84
28 8 1 1 1 1 1 1 1 1 1 1 1 1 1 1 1 1 1 1	20 3	3 22 3.5	3 20 13	3 8.5	5 02 3	20, 3	7 CS ST T T T T T T T T T T T T T T T T T
86 3-u-	87	88	95	99	103	106	108
20, 10	3-1-1-1-1-1-1-1-1-1-1-1-1-1-1-1-1-1-1-1	45	3	3 13	3-1-1-1-1-1-1-1-1-1-1-1-1-1-1-1-1-1-1-1	3-1-1-1-1-1-1-1-1-1-1-1-1-1-1-1-1-1-1-1	(3.551) 2013
109	113	119	3152	3155	3157	3161	3162
3-1-1-1-1-1-1-1-1-1-1-1-1-1-1-1-1-1-1-1	3 (a) (b) (c) (c	3 1 2 2 2 3 3 1 4 4 20	S S S S S S S S S S S S S S S S S S S	3 9 9 9 9 9 9 9 9 9 9 9 9 9 9 9 9 9 9 9	3-1-1-1-1-1-1-1-1-1-1-1-1-1-1-1-1-1-1-1	N N N N N N N N N N N N N N N N N N N	3 S S S S S S S S S S
3170	3171	49 13 17	49 13 45	49 13 96	49 14 45	49 14 98	49 15 59
3 10.5	10 28 01 16 25 25	3 16.5	3	10 3 10 10 10 10 10 10 10 10 10 10 10 10 10	20 5 4 4 6 6 4 4 6 6 6 6 6 6 6 6 6 6 6 6 6	3	10 3 8 8 8 14 12 12
49 15 96	49 19 25						
64 14 14 15 15 15 15 15 15 15 15 15 15 15 15 15	45'						



ASSA locker hasps

391350



391351

left

Oval locker hasp with cover

General

- For door thickness up to 16mm
- For use with padlocks maximum 6mm shackle diameter
- Includes integral oval cover

Finish

Constructed of zinc

492831



492832

left

Long steel locker hasp

General

- For door thickness up to 23mm
- For use with padlocks with maximum 8mm shackle diameter
- Includes integral long steel cover

Finishes

Zinc plated or brushed chrome plated steel

Yale locker padlocks



P110/40/123/1

Handy Padlock Brass

40mm brass keyed padlock

- Solid brass body
- Chrome plated hardened steel shackle
- Multiple packs keyed alike



P150/40/130/1

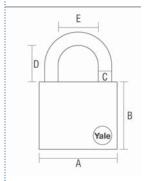
Combination Padlock

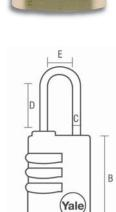
40mm 4-digit combination padlock

- · Solid brass body
- Chrome plated steel shackle
- Resettable combination lock





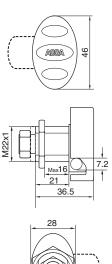




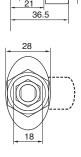


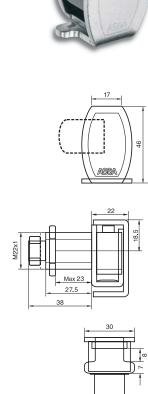
	DIME	DIMENSIONS (MM)					
PRODUCT CODE	A	В	C	D	Е		
P110/40/123/1	41	33	6	22	22		
P150/40/130/1	40	48	6	28	19		

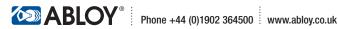














Unimille selector Coin retain or coin return? What coinage? £, € or other coin denominations available as well as tokens. Please specify when ordering. Deposit: coin return Use of the lockers can be provided free of **Choose the right** charge. A coin return lock solves the potential problem of users keeping the key on a **Unimille coin lock for** permanent basis by requiring a deposit. This is your needs returned once the key is put back in the lock. A plastic coin return tray is fitted to receive the


returned coin.

The ASSA Unimille series comes in seven basic versions. You can also choose between two levels of security of the lock cylinder, resulting in a total of 14 different versions. Perfect for any situation. And of course the lock is available for right and left-hung doors.

Use our selector to determine the usage of your lockers and the functions that the lock will need to accommodate. This will lead you to the right Unimille lock for you.

Lock handing guide





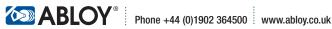
Payment: coin retained

A fee can be collected from users of the locker with a lockable box beneath the lock to collect the coins. Each can hold approximately 55-70 £1 coins; although for security reasons we recommend emptying them on a daily basis.

£, € or other coin denominations available as well as tokens. Please specify when ordering.







UNIMILLE LOCKER LOCKS

What functions do you need?

The Unimille variant suited to you

Now choose your security level

One coin slot and coin returned to user?





One coin slot, when the correct coin is deposited the lock becomes operational allowing key removal. The coin is automatically returned when the lock is opened

Two coin slots, only one needed to access locker and coin returned to user?



Two coin slots, but only one is needed for access to the locker. The user can choose to deposit, say, £1 or €1 euro coin, making the lock more user friendly. Other coinages available.

Two coin slots. both needed to access locker and coin returned to user?





Two coin slots and both coins are required for access to the locker. This larger deposit reduces the risk of keys "walking off

One coin slot and coin retained as payment?





One coin slot. when the correct coin is deposited the lock becomes operational allowing key removal. The coin is retained in the coin box

Two coin slots, only one needed to access locker and one coin retained as payment?



Two coin slots, but only one is needed for access to the locker. The user can choose to deposit, say, £1 or €1 euro coin, making the lock more user friendly. Other coinages available. One coin retained in coin box.

Two coin slots, both needed to access locker and both coins retained as payment?



Two coin slots and both coins are required for access to the locker. This larger deposit reduces the risk of keys "walking off". Both coins retained in coin box.

Two coin slots, user can open unlimited number of times, one coin returned, one retained as payment?





Two coin slots. User inserts two coins and can then open and close the locker an unlimited number of times without putting in additional coins. When the user leaves the locker for good, he presses the (R)eturn button and receives one coin in return, while the other drops into the coin box as payment

The ASSA Unimille is always delivered with interchangeable cylinders. This provides several advantages - for example, you can easily replace the cylinder of a coin lock if the key should disappear.

Locks are always supplied under a master key with a choice of cylinders as shown below, dependant on customer requirements and security concerns.



Medium security 8460 cylinder

ASSA 6-pin cylinders offer a medium level of security with a large number of possible combinations. The high-quality cylinder is very reliable in all types of environments.



Top security Desmo 8950 cylinder

The ASSA Desmo is a patented top-security lock cylinder. It offers an extremely large number of combinations, allowing you to build very large lock systems with it. Keys can only be copied at the factory, minimizing the risk of illicit copying. There are currently no known methods of manipulating

the ASSA Desmo cylinder. Its design ensures that the key is extremely strong.

The "penalty" function

The penalty function prevents users from "keeping" their locker by not returning the key after use. If you chose the Desmo cylinder for your Unimille lock, the penalty function is standard.

The lock owner has a special key that empties the deposit (the coin) from the lock, resetting locks in which the key was not returned. The person who kept the key must insert a new deposit when he/she returns to the locker in order to keep using it.

This function is standard on locks with the Desmo cylinder and is available as an option on the 6-pin cylinder.

Other properties

- · Adjustable to different coinage.
- · Automatic coin reject.
- All coin boxes in the same system have the same access lock.



1. Select your case

Variant A1

One coin slot Coin return

Variant B1

Two coin slots, only one needed to access locker Coin return

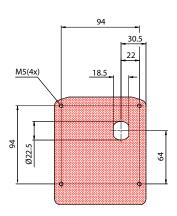
Variant C1

Two coin slots, both needed to access locker Coin return

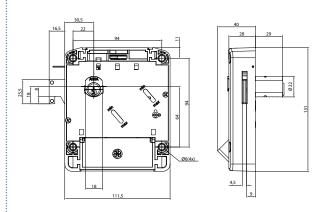




Hole preparation



Dimensions



PART NO	VERSION	RH/LH	COINBOX
290619	A1	RH	No
290620	A2	RH	Yes
290623	A1	LH	No
290624	A2	LH	Yes
290621	B1	RH	No
290622	B2	RH	Yes
290625	B1	LH	No
290626	B2	LH	Yes
290606	C1	RH	No
290607	C2	RH	Yes
290627	C1	LH	No
290628	C2	LH	Yes
290604	D	RH	Yes
290608	D	LH	Yes

Variant A2

One coin slot Coin retain



Variant B2

Two coin slots, only one needed to access locker

Coin deposit (when required) and coin retain

Variant C2

Two coin slots, both needed to access locker Coin deposit and coin retain

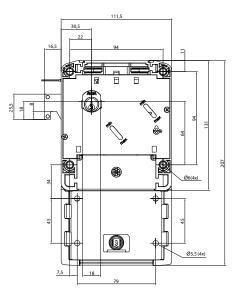


Variant D

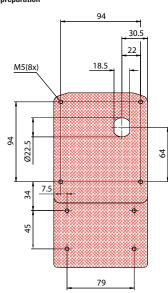
Two coin slots, user can open unlimited number of times Coin deposit and coin retain



Dimensions



Hole preparation



2. Select your cylinder

UNIMILLE LOCKER LOCKS

8460

Medium security 6-pin



8950 Desmo

Top security





	CYLIN	IDER TY	PE		KEY T	YPE				
PART NO	5 PIN	6 PIN	6 PIN PENALTY	DESMO PENALTY	MAXI	MINI	WRISTBAND	DESMO	вн/гн	CYLINDR LENGTH
493067	•				•				RH	29mi
493078	•					•	• • • • • • • • •	•••••	RH	29m
493082	•	•••••		•••••	•••••	•••••	•	••••••	RH	29mi
493077	•			•••••	•	•••••		••••••	LH	29mi
493080	•					•		•••••	LH	29mi
493084	•		•••••		•••••	•••••	•	•••••	LH	29m
493036		•		•••••	•	•••••	•••••	•••••	RH	29m
493079		•				•			RH	29m
493083		•					•		RH	29mı
493045		•			•				LH	29m
493081		•				•			LH	29m
493085		•					•		LH	29m
493086			•		•				RH	29mı
493088			•			•			RH	29m
493090			•				•		RH	29mi
493087			•		•				LH	29mi
493089			•			•			LH	29mi
493091			•				•		LH	29mi
493037				•				•	RH	29mı
493076				•				•	RH	29mi



Classic

Coin lock for dry environments



Classic+

Coin lock for wet environments

General

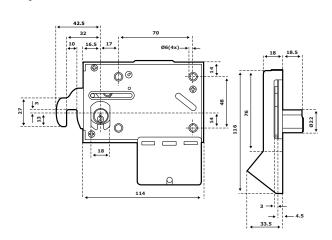
- Coin lock body of black polycarbonate
- Cylinder of chrome plated brass
- Keys are nickel plated brass. Supplied with 2 keys.

Features

- Four cylinder types, fixed 19 or 29mm, removable 29mm high security patented ASSA DESMO for clients concerned about key duplication
- CLASSIC and CLASSIC+ coin locks can operate with 10p, 20p, 50p, £1 or £2
- Convertible currency range can be used with any local currency and can be converted on site to accept €1 or €2 coins
- · Versions available for use with tokens
- Suitable for doors up to 20mm thick
- Locks can easily be set to operate as coin return or retain. For coin retain versions a coin box will be required.
- Supplied as coin return as standard comes complete with tray
- Left and right hand operation available



Right hand version



	STANDAF	STANDARD CURRENCY				CONVERTIBLE CURRENCY			
	CLASSIC	CLASSIC+ CLASSIC I			EURO 1		EURO 2		
DOOR HINGED	RIGHT	LEFT	RIGHT	LEFT	10460	2450	8450	10450	
19mm Fixed Cylinder	290237	290241	290230	290233	290311	290313	290421	290424	
29mm Fixed Cylinder	290251	290252	290245	290249	290323	290324	290434	290435	
Removable Cylinder (29mm)	290239	290243	290246	290247	290315	290317	290426	290428	
ASSA Desmo Cylinder (29mm)	290255	290256	n/a	n/a	290321	290322	n/a	n/a	

DOOR THICKNESS	10mm	13mm	15mm	18mm	22mm
19mm	10mm	6mm	2mm	0.75mm	
cylinder	escutcheon	escutcheon	front plate	front plate	
29mm cylinder		••••••	10mm escutcheon	10mm escutcheon	6mm escutcheon
Removable cylinder (29mm)	10mm	10mm	10mm	10mm	6mm
	escutcheon*	escutcheon*	escutcheon*	escutcheon*	escutcheon

ASSA coin locks can be fitted to lockers with varying door thickness. Depending on the cylinder length, an escutcheon or front plate should be used.

* 10mm escutcheon plate is supplied with removable cylinder locks

CLASSIC LOCKER LOCKS

SECURITY RATING: NORMAL, MEDIUM OR HIGH DEPENDING ON CYLINDER CHOSEN

Classic+

Card lock for wet environments

General

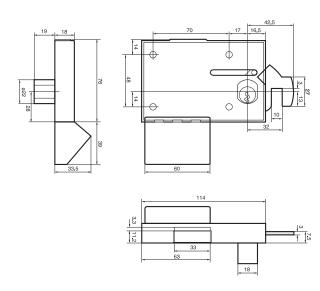
- CLASSIC+ card locks are suitable for use in humid or external use.
- Card lock body of black polycarbonate.
- Cylinder of chrome plated brass. Keys are nickel plated brass.
- · Supplied with 2 keys.

Features

- Four cylinder types, fixed 19 or 29mm, removable 29mm or high security ASSA DESMO 29mm
- Card locks are operated by a plastic card punched with a unique pattern of holes, the card is retained until the key is inserted
- Cards are credit card size (85.7mm x 54mm) and can be supplied with magnetic stripe, bar code or chip allowing them to be used as part of an access control system
- Suitable for doors up to 20mm thick
- · Left and right hand operation available



Left hand version



DOOR THICKNESS	10mm	13mm	15mm	17mm	20mm
19mm	10mm	6mm	2mm	2mm	
cylinder	escutcheon	escutcheon	front plate	front plate	
29mm cylinder	••••••	***************************************	10mm escutcheon	10mm escutcheon	6mm escutcheon
Removable cylinder (29mm)	10mm	10mm	10mm	10mm	6mm
	escutcheon*	escutcheon*	escutcheon*	escutcheon*	escutcheon

ASSA coin locks can be fitted to lockers with varying door thickness. Depending on the cylinder length, an escutcheon or front plate should be used.

* 10mm escutcheon plate is supplied with removable cylinder locks

DOOR HINGED	CLASSIC+ RIGHT	LEFT
19mm fixed cylinder	290287	290294
29mm fixed cylinder	290288	290295
Removable Cylinder (29mm)	290286	290293
ASSA desmo cylinder (29mm)	290299	290300

ASSA coin locks can be fitted to lockers with varying door thickness.

Depending on the cylinder length, an escutcheon or front plate should be used.

* 10mm escutcheon plate is supplied with removable cylinder locks NB. Use spacer plates behind the lock if the cylinder projection is too great



E-lite coin lock

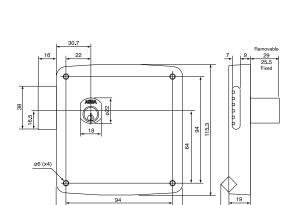
Cost effective solution

Features

- Low cost
- Corrosion resistant, for both wet and dry areas
- Two versions available accepting either £1 or €1 coins
- Coin return only with an integral coin tray
- Left and right hand operation available
- Available with fixed or removable cylinders

For door thickness see opposite page





111.3

Right hand version

	£1 COIN		1 EURO COIN		
DOOR HINGED	RIGHT	LEFT	RIGHT	LEFT	
25.5mm Fixed Cylinder	290491-125-087	290495-125-087	290491-111-087	290495-111-087	
29mm Removable Cylinder	290493-125-087	290497-125-087	290493-111-087	290497-111-087	

Accessories for use with ASSA Classic coin lock range only

For coin return lock

(for use with ASSA Coin lock range only)

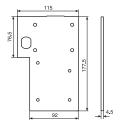
391264-900-084

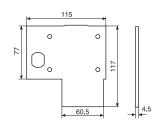
Long spacer plate



391238-900-084

Short spacer plate





39119-900-084

Coin tray



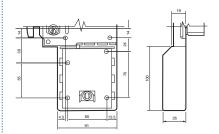


For coin retain lock

(for use with ASSA Coin lock range only)

391266-190-84

Coin box



ASSA coin lock accessories

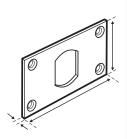


Spare removable cylinder RH



490821-900-011

Front plate for counter sunk screws



492882-000-85

Numbered disc for key fob - white with black numbers

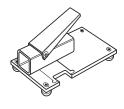


Assa card lock accessories



297369-019-00

Card Punch for ASSA card locks



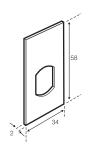
391231

Spare removable cylinder LH



491450-900-002

2mm front plate



492894-000-85

Round number plate. White with black numbers



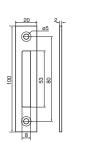
492474-000-084

6mm black plastic escutcheon



492941-000-57

Universal striking plate



492879-000-84

Rectangular number plate. Black with white numbers



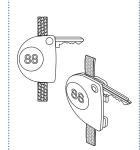
492130-000-084

10mm black plastic



492855-000-84

Key fob with 5-pin key



492880-000-84

Square number plate. Black with white numbers



LOCKER LOCKS ACCESSORIES

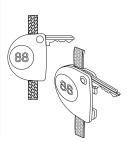
490657-900-002

0.75mm front plate



492858-000-54

Key fob with 6-pin key



492881-000-84 Oval number plate. Black with white numbers



417008-900-002

2mm front plate



492701-000-84

Braided strap for key fob



NB

Number plates are available in black with white numbers or white. gold and silver with black numbers. Colour options are not applicable to





E-motion

Offline electro mechanical lock

General

- A battery powered proximity-reading lock using Mifare technology
- Operated by means of a card or tag, e-motion is ideal for lockers where Mifare is already in operation with access control of other doors and included in the central control software on a PC

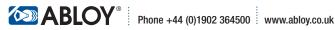
Features

- Easy to fit on existing lockers, replacing the lock
- If the batteries run out the rest of the data remains intact
- Can be used in wet or dry environments



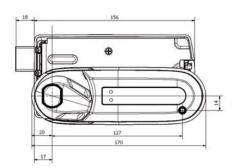
TECHNICAL DATA	
Technology	13.56MHz R/W touch less chip ISO 14443 A Phillips mifare Std 1K
Power	3 pcs 1.5V alkaline batteries, type LR03 AAA
Battery lifetime	> 20 000 openings or 3-4 years
Rating	IP55
Temperature	0-65°C

	DOOR FRAME		DOOR	SS (MM)	
ORDER NUMBER	LONG	SHORT	2-12	12-25	15-25
363756 101 084	•		•		
363756 102 084	•			•	
363756 103 084	•	••••••		••••••	•
363757 101 084		•	•	••••••	•••••
363757 102 084		•		•	•••••
363757 103 084		•		************	•

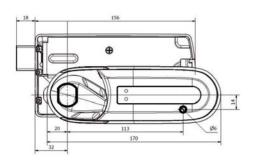


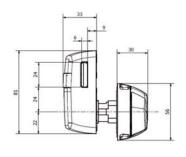
Dimensions

Right handed door - short



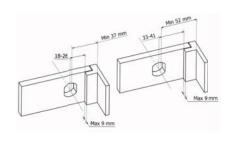
Right handed door - long





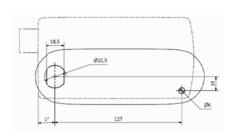
E-MOTION LOCKER LOCK

Cabinet dimension short/long

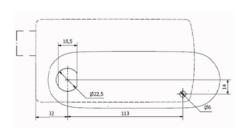


Hole preparation

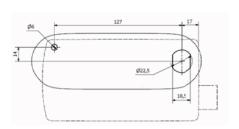
Right handed door - short



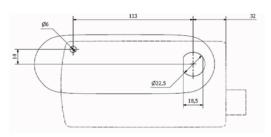
Right handed door - long



Left handed door - short



Left handed door - long







General

Suitable for use in wood or metal applications such as lockers and gaming machines.

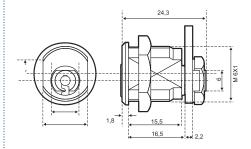
Ordering

Please refer to table to determine cam turn operation required and state choice when ordering

For compatible cams please see page 35.

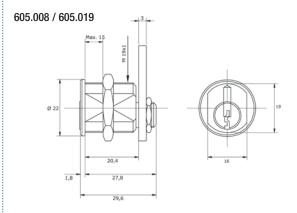


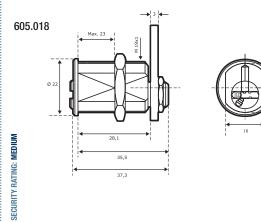




605.008 605.019 605.018

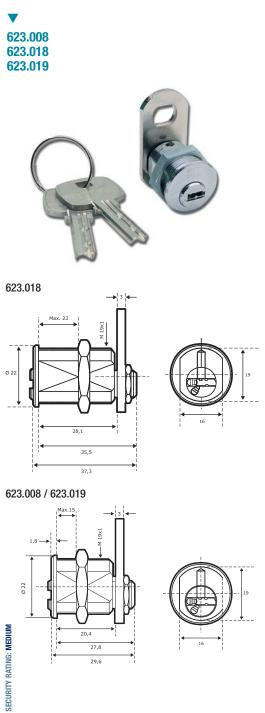


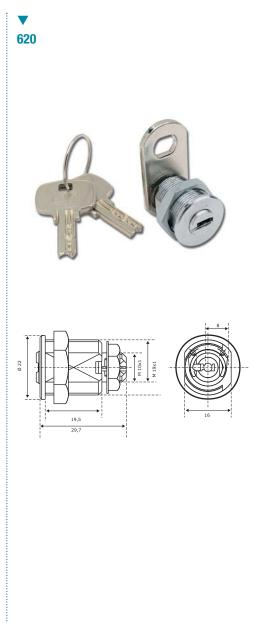




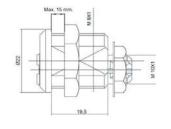
Mini 6

CAM LOCKS: STANDARD RANGE / MINI PLUS









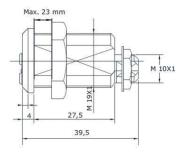
SECURITY RATING: MEDIUM

SPECIFICATION	607	605.008	605.018	605.019	MINI 6	623.008	623.018	623.019	620
Max door thickness mm	10	15	23	15	15	15	23	15	15 or 2
Key removable at 0°	•	•	• • • • • • • • • • • • • • • • • • • •			•	•		
Key removable at ±45°				•				•	
Cylinder mechanism:			_						
3 pin 5 pin	•	•	•	•	•		•	•	
6 pin 8 pin					•			•	•
Can be masterkeyed	No	Yes	Yes	Yes	Yes	No	Yes	No	No
can zo macionojou									



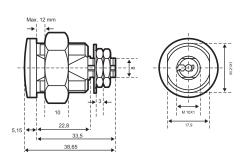






Mini CS

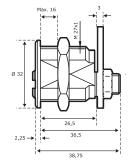


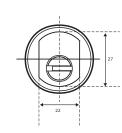


682iX









SECURITY RATING: HIGH

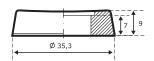
SECURITY RATING: HIGH

SPECIFICATION	MINI 8	Mini CS	682 iX
Max door thickness mm	23	12	16
Cylinder mechanism: 6 pin 8 pin 10 pin	•	•	•
Can be masterkeyed	Yes	Yes	Yes
Side pin version available	Yes	Yes	Yes

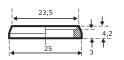
Spacer bushing



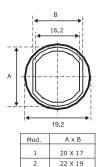
35.3 x 9mm



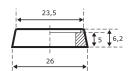
25 x 4.2mm



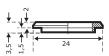
Mod1 20 x 17mm Mod2 22 x 19mm

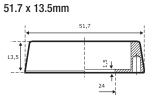


26 x 6.2mm



24 x 3.5mm

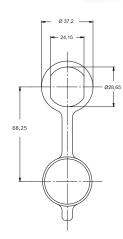




821071G00000

Watertight cap

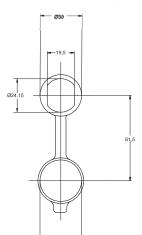




820571D22000

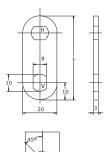
Watertight cap





Straight cam

Specials available on request (please see page 25 for options)

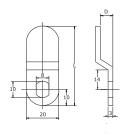


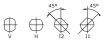
DIMENSION
84052327R0
84052327R
84052330R
840523R350

DIMENSIONS	L	v	н	ı
84052327R022	27		•	
84052327R012	27	•		
84052330R022	30		•	
840523R35042	35	•		
840523R00002	35		•	
840523R35022	35			•
84052337R002	37	•	•	
84052340R002	40	•	•	
840523940R02	40			•
84052343R022	43		•	
84052343R002	43	•	•	
84052343R012	43	•		
840523943R02	43			•
84052346R002	46	•	•	
840523946R02	46			•
84052349R002	49	•	•	
840523949R02	49			•
84052352R005	52	•	•	
84052352R002	52	•	•	
840523R52012	52		•	
840523952R02	52			•
84052355R002	55	•	•	
84052358R002	58	•	•	

Bent offset cam

Specials available on request (please see page 25 for options)





DIMENSIONS	D	L	v	н	
840523243022	2	43		•	
840523243012	2	43	•		
840523246012	2	46	•		•••••
840523249012	2	49	•		
840523250002	2	50	•		
840523252E02	2	52		•	•••••
840523441022	4	41		•	•••••
840523441012	4	41	•		
840523447022	4	47		•	
840523447012	4	47	•		
840523945002	4	50			•
840523451U02	4	51	•	•	••••••
840523542010	5	42	•	•••••	
840523639022	6	39	• • • • • • •	•	•••••
840523639012	6	39	•		•••••
840523642022	6	42		•	••••••
840523642012	6	42	•	•••••	•••••
840523964202	6	42			•
840523645012	6	45	•	•	
840523648022	6	48		•	••••••
840423006482	6	48		•	•••••
840523648012	6	48	•		
840523648042	6	48	•		
840523964802	6	48			•
840523837022	8	37		•	
840523837012	8	37	•		
840523840022	8	40		•	
840523843022	8	43		•	
840523846022	8	46		•	
840523846012	8	46	•		
840523984602	8	46			•
840523854002	8	54	•		
840523959022	9	59		•	



General

These are just a selection of STS locks available for vending machine applications. Whatever the requirement there is a lock to suit, from small coffee machines to large drink or snack machines.

If there is more than one machine to lock up you could benefit from a master key system, this is available depending on the application and choice of lock, please contact us for further details.



Café

For small coffee machines

Features

- 5 pins
- Cylinder housing of nickel plated brass
- Not masterkeyable



625

5 pins

Features

Cylinder housing of chrome or nickel plated brass Available 38mm or 41mm in length



Mini

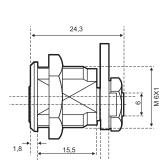
6 or 8 pins

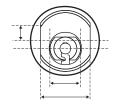
Features

Cylinder housing of chrome or nickel plated

Available 38mm or 41mm in length

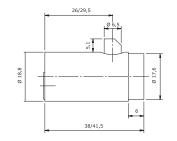






SECURITY RATING: MEDIUM

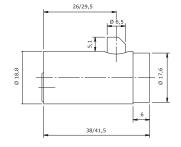






SECURITY RATING: MEDIUM



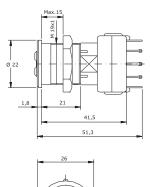




Switch locks provide a high quality solution for lift controls



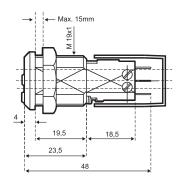






Mini 6

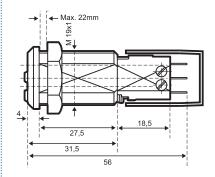






Mini 8





SPECIFICATION	EP400	EP401	EP402	8925	622.000	Mini 6	Mini 8	626.008 622.008	626.019 622.019
Door thickness mm	22	22	22	13.5	15	15	22	18	18
Cylinder housing	Case ha	rdened br	ass	Brass	Brass	Brass	Brass	Brass	
Hex nut	Zinc pla	ted steel		Zinc plated steel	Zinc plated steel	Zinc plated steel	Zinc plated steel	Zinc plated steel	Zinc plated stee
Switch actuator	Moulde	d plastic		Moulded plastic	Moulded plastic	Moulded plastic	Moulded plastic	Moulded plastic	Moulded plastic
Switch holder bracket	Moulde	d plastic	•••••	Moulded plastic	Moulded plastic	Moulded plastic	Moulded plastic	Moulded plastic	Moulded plastic
Mechanism	ABLOY	EXEC		ASSA DESMO	6 Pin	6 Pin	8 Pin	5 Pin	5 Pin
Microswitch	Honeyw	ell ISXI-H5	8	CK/MS	•••••	•••••	•••••		•••••
Electrical values	7A, 250 7A res, 4A ind,	28V DC	************	2A, 30V DC 3A, 125V AC	Dependant on mid	croswitch chosen see	e table over		
Masterkeyable	Yes			Yes	No	Yes	No	Yes	No
Finish	Chrome			Bright Nickel	Chrome	Chrome or nickel	Nickel	Chrome	Chrome

Depending on your requirements there is a choice of microswitch available, please see the table below and state your choice when ordering.

626.008

SECURITY RATING: MEDIUM

Key removable in on position

626.019

key removable in on and off positions

622.008

Key removable in on position

622.019

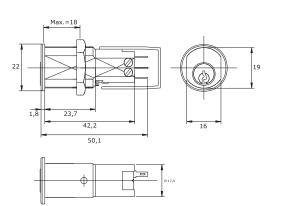
key removable in on and off positions

CK

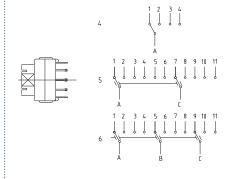
MS



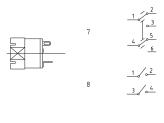












SPECIFICATION	СК	MS	F4T6
Contact rating	4A, 250V AC 3A, 12V DC	4A, 250V AC 3A, 12V DC	5A, 250V AC 3A, 30V DC
Contact resistance	20 m Ω max	20 m Ω max	20 m Ω max
Test voltage	3000V	3000V	1000V
Life cycles	15000	15000	1000000
Contact material	Silver	Silver	Silver
For use with	622.000	Mini 8	626.008, 626.019 622.008, 622.019 Mini 6

F4T6



1048-10

'Snap open', fail locked

1049-10

'Pull open', fail unlocked or fail locked (switchable)

General

Electro-mechanical locking units for showcases, desks, filing cabinets, medicine cupboards and other small door applications.

Features

- Versatile specification.
- Multiple locks can be controlled centrally.
- Can be operated by switch, keypad, card reader etc.
- Strong and compact.
- Monitored versions available:

1048-10RR 1049-10RR







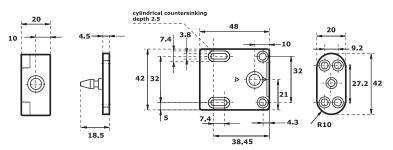




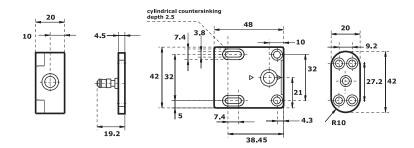




1048-10



1049-10



SPECIFICATION	1048-10	1049-10
Operating voltage	12V DC-900mA	12V DC (stab) -260mA
Current consumption	12V AC-500mA1 24V DC-450mA 24V AC-230mA	2V AC-140mA 24V DC (stab) -130mA 24V AC-70mA
Temperature range	-20 to +60°C	+10 to +40°C
Monitoring contact load capacity	V/1amp	V/1amp
Compressive tensile strength	1000N	1000N
Corrosion resistance (DIN 40050)	IP20	IP20