Facade



Aluminium Cladding Support System - Facades

Iteal®





dani alu ideas + aluminium = dani alu

dani alu: comprehensive Know-how in the fields of flat roof and facades

For more than 35 years, dani alu has become a European leader in flat roof and facade systems. Dani alu is a leader in the development, production and supply of aluminium building components. The company focuses on 4 areas of specialization: Flat Roof, Security, Facades and Facades & Structures. In particular the company is well known for the quality of its roof and balcony covers and protection, as well as edge protection systems and window cills to name a few of the product ranges.

dani alu: customer focused and innovative research and development

Innovation is at the heart of the dani alu philosophy and the whole team is orientated towards customer expectations and to anticipate the future requirements.

The development of new ideas is carried out in co-operation with experts from the industry. Our engineers develop technical innovations based around need assessments. The original designs by dani alu are protected by patents. With Iteal, dani alu offers a series of innovations in terms of the energy-efficiency of the buildings external envelope.

dani alu: specialist engineering services for your project.

dani alu will accompany you and your project from concept to construction

dani alu: an integrated manufacturer

With production always carried out in its own facilities, dani alu can always guarantee the highest quality and on schedule delivery.


dani alu The complete service for your project.

In addition to the planning and production of aluminium systems dani alu can also take care of any projects depending on your individual needs.

Take advantage of our full consultation and design service!

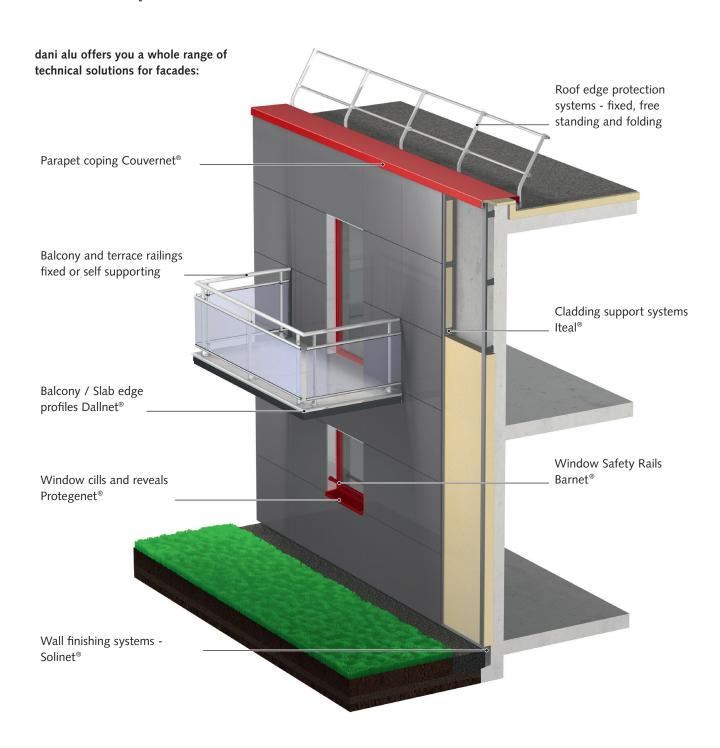
Why aluminum?

Aluminium is an essential construction material due to its mechanical properties. It is three times lighter than steel; very easy to process; is stainless and is 100% recyclable.





dani alu Your facade partner



System Elements

All Iteal system elements are made of aluminum 6106, which has a high mechanical strength of 250 MPa, enabling large centrespans.

The elements allow for free expansion (the vertical profile has one fixed and sliding mounts along the profile) or flanged (the profile is only attached to fixed points). The type of installation used is based on the technical specifications for the chosen exterior wall cladding.

Three Piece System









Bracket

Pre-assembled thermal break profiles

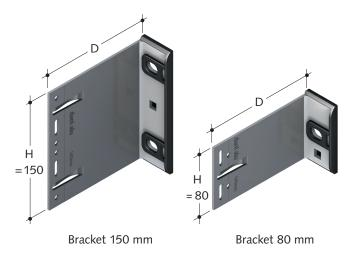
Vertical Profiles

Pre-assembled brackets with thermal break profiles.

The brackets contain fixed points and slots for installation flexibility.

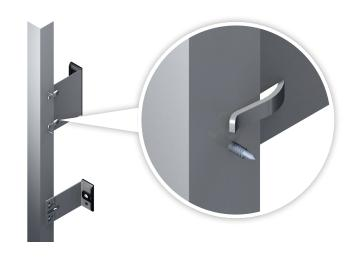
The reinforced brackets offer good strength against mechanical loads.

There are 2 heights (H) and 10 depths (D) available.



Spring clamps allow for vertical adjustment of the profiles.

Spring Clamps





Brackets and Vertical Profiles made of high strength alloy.

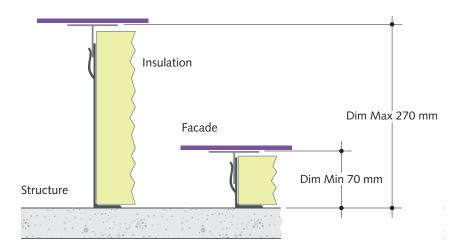


The thermal break profiles consist of reinforced synthetic material with low thermal conductivity.

Choice of Brackets

The bracket depths range from 80 mm to 260 mm depending on the cavity depth.

The thermal break profiles are factory assembled to the brackets.



Bracket Heights 80 and 150 mm

Bracket Depth (D)	60	80	100	120	140	160	180	200	220	240
Dim min.	70	90	110	130	150	170	190	210	230	250
Dim max.	90	110	130	150	170	190	210	230	250	270

Dim min: Minimum distance between structure and facade surfaces (mm) Dim max: Maximum between structure and facade surfaces (mm)

Vertical Profiles

The vertical profiles are available in 3 types.



T 110 x 52



T 80 x 52



L 50 x 52 (Edge Profile)

In order to open joints between the cladding or render panels whilst maximizing the aesthetic appearance, the vertical Profile can be supplied:

- with Iteal black adhesive tape, installed on-site.
- Polyester Powder Coated (Danilac® process, RAL-colours of choice).



The installation of the vertical Profile on the brackets is done with the help of a special self-drive fixing, by dani alu.



Thanks to the many bracket variations, the Iteal system offers the possibility to produce complex facades at a depth between 80 and 260 mm, excluding air gap.

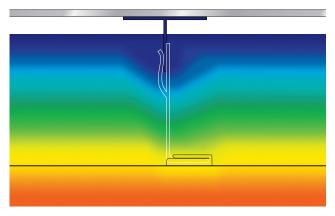


The Iteal system is completely demountable and fully recyclable.

The Iteal® Innovation

Pre-assembled with thermal break spacers

Why Thermally Broken?



The calculations were carried out using Trisco software. The reference software for the determination of the values of specific cold bridges.

-15% Thermal bridging*

compared to a conventional solution

Iteal-Facade without thermal break spacers: $U = 0.778 \text{ W/m}^2$.K

Iteal-Facade with thermal break spacers: $U = 0.663 \text{ W/m}^2$.K

Why you should choose dani alu thermal break spacers



To meet all the requirements in terms of low weight, durability and mechanical strength and its unique aluminium 'under construction system' with pre-assembled thermal break spacers is an unique system from dani alu.



This thermal break spacers combine three functions:

- Break the thermal path between aluminium structure and building.
- Break the thermal path between the fixings and the brackets.
- Avoid bi-metallic corrosion between brackets and structure.



The factory pre-assembled thermal break spacers speed up installation times. The spacers are clipped to the brackets and also prevent loss / seperation of the spacers during installation.



The Iteal thermal break spacers guarantees that the thermal bridges in the building are insulated and so improving the building heat loss calculations.

Installation Principle



Calculation

dani alu perform the necessary calculations for the system pre-construction.

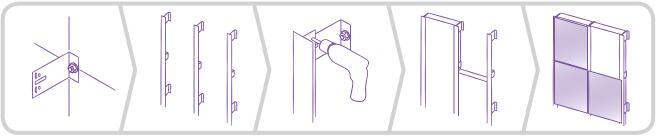


Attachment to support

Select the correct fixing to mount the brackets depending on the actual substrate (concrete, stone, brick etc.). dani alu include the loading calculations for the fixings to achieve.



Installation Phases



Install the brackets

Install the vertical profiles

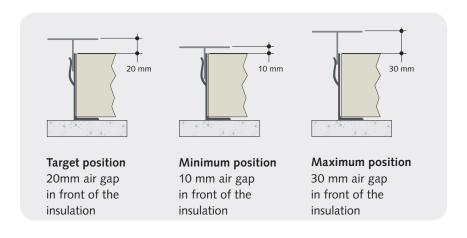
Secure the vertical profiles

Install the insulation

Mount the facade system

Depth Adjustment

The system allows for an adjustment of +/- 10 mm to compensate for unevenness of the supporting structure.



Iteal®

Quotation request										
			Date:							
Company (Address/	'Company stamp): _									
Contact: Mr/Mrs _										
Telephone:			Fax:							
Mobile:			E-Mail:							
necessary for proce this information we	rs you to identify the ssing of your reques will send you a free Juantities and the st	t. On receipt of	With delivery, your or Installation guide deta (document available a	ailing the recommende	ed installation					
Project Informa	tion									
Contact Details	Project Name	Adress		Town	Postcode					
Type of project	New build	Refurbishment	Concept	Trade						
Rainsreen	Manufacturer		Model		Weight (kg/m²)					
Facade										
Number of facade units	Height	Width	% Of opening	Support (concrete, brick,)						
Thickness of insu	ılation	mm								
System Charact	eristics									
Гуре		Flange	Free Expansion							
Length of Vertical Profiles:		3 m	☐ 6 m							
Finish of Vertical	Profiles:	3 options are availab	ole							
Mill finish Black Adhesive Masking (not installed)			PPC Aluminium							



© 05/2014 dani alu• Subject to modifi cations

Phone: 01865 595160 Fax: 01865 595161 E-mail: contact@danialu.co.uk

www.danialu.com