

Ecophon Solo™ Baffle ZigZag


Solo Baffle ZigZag is vertically installed unframed baffles. The zigzag-shaped baffle gives the room a special design and possibility to express design in shape and colour. Baffles are used primarily when natural light is brought into the room via skylight.



SYSTEM RANGE



Size, mm	1800x300	1800x600
Special Fixing	•	•
Thickness	40	40
Inst. Diagr.	M496, M417	M496, M417









Solo Baffle ZigZag

Solo Baffle/Anchor installation

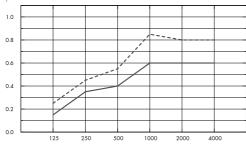
Acoustic



Sound Absorption:

Test results according to EN ISO 354:2003 NOTE: Results shown are not comparable with results according to older versions of this standard due to discrepancies in test method. Classification according to EN ISO 11654, and the single value ratings for Noise Reduction Coefficient, NRC and Sound Absorption Average, SAA according to ASTM C 423.

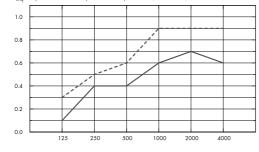
 $lpha_{\scriptscriptstyle D}$, Practical sound absorption coefficient



- Solo Baffle ZigZag 1800x300/200, spacing 600, direct mounting
- --- Solo Baffle ZigZag 1800x600/300, spacing 600, direct mounting
- o.d.s = overall depth of system

Frequency

 $A_{\rm eq}$, Equivalent absorption area per unit (m 2 sabin)



- Solo Baffle ZigZag 1800x300/200
- --- Solo Baffle ZigZag 1800x600/300
- o.d.s = overall depth of system

Frequency Hz

	THK	o.d.s. mm		$lpha_{ m p}$, Practical sound absorption coefficient						
mm	mm		125 Hz	250 Hz	500 Hz	1000 Hz	2000 Hz	4000 Hz	$\alpha^{\scriptscriptstyle{W}}$	
c600	40	300	0.15	0.35	0.40	0.60	0.60	0.60	0.50	
c600	40	600	0.25	0.45	0.55	0.85	0.80	0.80	0.65	

THK o.d.s. mm				otion area per unit (m² sabin)				
	mm	0.d.s. IIIII	125 Hz	250 Hz	500 Hz	1000 Hz	2000 Hz	4000 Hz
c600	40	300	0.1	0.4	0.4	0.6	0.7	0.6
c600	40	600	0.3	0.5	0.6	0.9	0.9	0.9

THK mm	o.d.s. mm	NRC	SAA
40	300	0.50	0.49
40	600	0.65	0.65



Indoor Air Quality

Certificate / Label	
Eurofins Indoor Air Comfort®	IAC
French VOC	А
Finnish M1	•









Environmental Footprint

	kg CO2 equiv/m²	Life-cycle stages A1 to C4 from EPD, in conformity with ISO 14025 / EN 15804
Solo Baffle ZigZag	11,13	— 14023 / EIN 13604



Circularity

Minimum post-consumer recycled content	57%
Recyclability	Fully recyclable



Fire safety

Country		Class	The glass wool core of the tiles is tested and classified as
Europe	EN 13501-1	A2-s1.d0	non-combustible according to EN ISO 1182.



Humidity Resistance

Class C, relative humidity 95% and 30°C, according to EN 13964:2014



Visual appearance

White Frost, nearest NCS colour sample S 0500-N, 85% light reflectance. Gloss < 1.



Cleanability

Daily dusting and vacuum cleaning. Weekly wet wiping.



Accessibility

The tiles are demountable.



Installation

Installed according to installation diagrams, installation guides and drawing aid. For information regarding minimum overall depth of system see quantity specification.



System weight

Approximate weight of system 2-4 kg/m $\,$



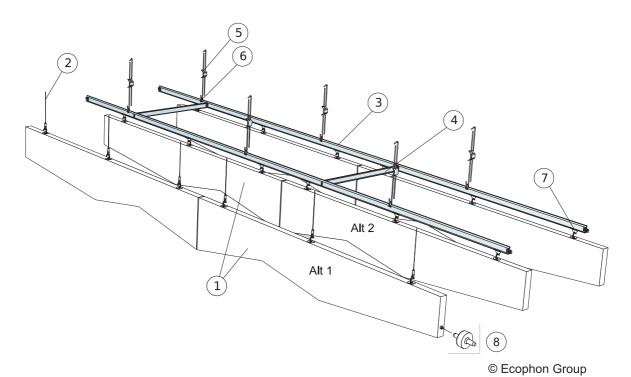
Mechanical properties

Additional live load has to be fixed to the soffit.

CE

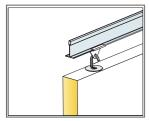


Ecophon ceiling systems are CE marked according to the European harmonized standard EN 13964:2014. CE marked construction products are covered by a Declaration of Performance (DOP) which enables customers and users to easily compare performance of products available on the European market.

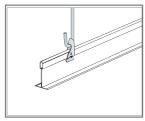


QUANTITY SPECIFICATION (EXCL. WASTAGE)

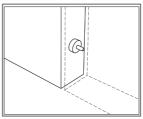
		Size, mm	
		1800×300	1800×600
1	Solo Baffle/Hook	0,9/m²	0,9/m²
2	Connect Adjustable wire hanger (Alt 1)	3/panel	3/panel
3	Connect T24 Main runner, installed at 600 mm centres	1,7m/m²	1,7m/m²
1	Connect T24 Cross tee, L=600 mm, installed at 1800 mm centres	0,6m/m²	0,6m/m²
5	Connect Adjustable hanger (Alt 2)	1,4/m²	1,4/m²
5	Connect Hanger clip (Alt 2)	1,4/m²	1,4/m²
7	Connect Baffle clip C3 [Alt 2]	2,8/m²	2,8/m²
8	Connect Guiding pin, installed at 1200 mm centres	0,9/m²	0,9/m²



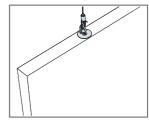




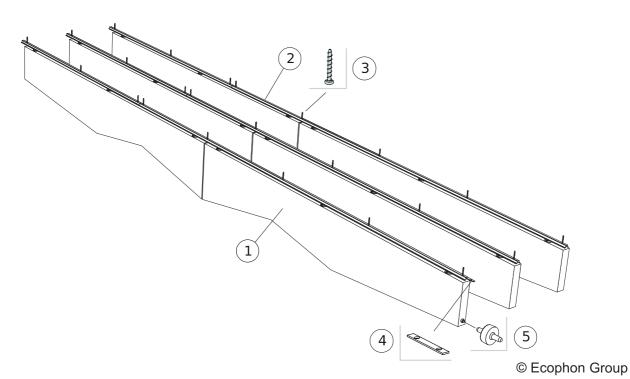
Suspension with adjustable hanger and clip



Connect Guiding pin, used to fix distance and level between panels

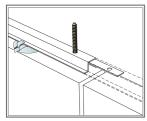


Suspension with Connect Adjustable wire hanger

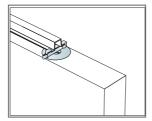


QUANTITY SPECIFICATION (EXCL. WASTAGE)

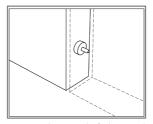
		Size, mm	
		1800×300	1800×600
1	Solo Baffle/Anchor	1,9/m²	1,9/m²
2	Connect Baffle Profile, installed at 300 mm centres	3,3m/m²	3,3m/m ²
3	Connect Anchor Screw, fixed at 1200 mm centres	2,8/m²	2,8/m²
ı	Connect Profile connector, installed at 2400 mm centres	1,4/m²	1,4/m²
5	Connect Guiding pin, installed at 1800 mm centres	1,9/m²	1,9/m²



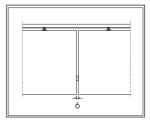
Fixing of Connect Profile connector



The baffles are secured with clips



Connect Guiding pin, used to fix distance and level between panels



Distinct gap of 6 mm between baffles with Connect Guiding pin