



A Leading-edge Perspective on Urban Space

What if we thought about urban spaces in a new way?

That's what Gustafson Guthrie Nichol (GGN) did in its design of UrbanEdge, a collection of site furniture elements quite unlike anything that's gone before. The award-winning landscape architecture practice looked at how people behave in public spaces and how cities might better leverage those spaces to support public activity and civic goals. UrbanEdge is an integrated collection of landscape framing and furniture elements. It is a tool by designers for designers that can turn dead corners into outward-oriented settings, create niches within the urban flow, and enliven social spaces in parks, plazas and malls. Innovative and expressive, UrbanEdge is a new resource for reclaiming and re-imagining urban space.

Multiple Possibilities for People-Centered Places

UrbanEdge offers possibilities for shaping public spaces that match the diversity of the people and activities they serve. It is itself a diverse family of seven members that work and play well together. Framing elements are Max Trellis, Jessie Railing and Gus Planter. Core furniture elements are Ollie Single Seat, Sophie Double Seat, Bernie Bar Stool, and Stella Table. Frames are strong, silent types. They delineate edges and define space in three dimensions. Furniture elements are social butterflies. They live within the spaces, activating them and enhancing experience. Together, UrbanEdge frames and furniture enable engagement in the urban environment with boundary and enclosure, amenity and comfort. UrbanEdge supports activities of many types: orienting and organizing, resting and reflecting, meeting and greeting, eating and working, watching and waiting. And it makes places of many stripes: curbside transit stops; sidewalk cafes and bars; informal outdoor rooms; "eddies" in the streetscape flow. UrbanEdge is a powerful tool for energizing the edges of the urban fabric and making spaces into people-centered places.





















A Family that Plays Together

UrbanEdge furniture elements

play – and work – together to create

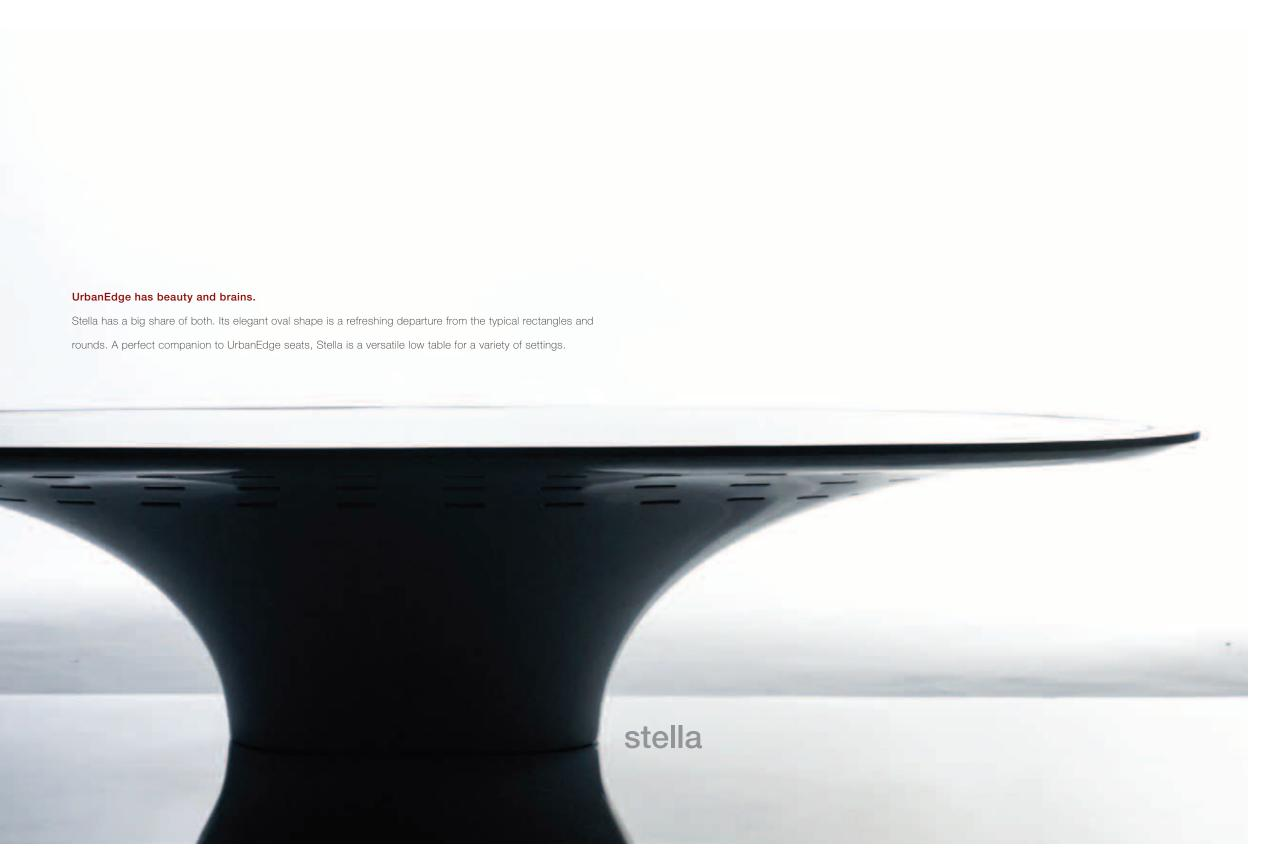
welcoming places that meet the

purpose and please the eye. Seats

and tables offer residential-like informality

and comfort. Configurations are left to


the designer's imaginative play.























bernie

How do we sit? Let us count the ways.

UrbanEdge includes a standard single seat, a large double seat and a tall bar-height stool to satisfy a wide range of activities. All are offered with backs or backless, and all swivel 360° to allow more or less interaction as the setting suggests and the mood suits.





A room with a view is an UrbanEdge tour de' force. Elements can be combined to create convivial outdoor rooms. Planters with bench seats make beautiful use of space at the edges.

Tables and chairs form a social enclave in the interior.










jessie

The rail is a stand-up performer.

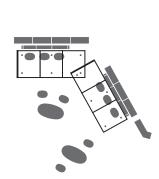
With the 3" top it is the perfect leaning rail at transit stops. With the 12" top it becomes a convenient café or bar counter. Standing alone, it stakes out space. With mesh infill, it provides separation and enclosure for restaurants with sidewalk seating.





max

The trellis defines spaces within spaces, creating focal points. Without plant covering, it filters light and provides a subtle sense of enclosure. Covered with vines it can provide protection from the sun. With the addition of a spacer pole, trellises can be configured in tiers to turn corners and delineate pathways.



UrbanEdge helps designers turn


spaces into places. The rectilinear and angular trellis, planter and rail combine with the more organic oval table, chairs, and stool to shape outdoor settings in new and interesting ways. UrbanEdge defines edges, activates spaces and enriches experience in outdoor space. It is a powerful new resource for the designer's toolbox: an integrated collection of frames and furniture for creating a sense of place.



Statement of line

Place Ideas

The possibilities are virtually endless. Here are some thought starters for how UrbanEdge frames and furniture might be configured to create places that address a variety of design concepts, site conditions and user requirements.













Join the conversation on our blog: insite.landscapeforms.com

landscapeforms.com


Visit our website for product details, color charts, technical sheets, sales office locations. Download JPG images, brochure PDF, CAD details, CSI specifications.

UrbanEdge is designed by Gustafson Guthrie Nichol. Specifications are subject to change without notice. UrbanEdge is manufactured in the U.S.A. Location photography: Orlando, FL Landscape Forms supports the Landscape Architecture Foundation at the Second Century level. ©2012 Landscape Forms, Inc. Printed in U.S.A.

Iandscapeforms®

800.521.2546 269.381.3455 fax 431 Lawndale Avenue, Kalamazoo, MI 49048







Landscape Forms is proud to specify FSC and Green-e certified paper. This paper meets the Forest Stewardship Council's stan-dards for responsible forest management and is made using certified renewable energy.