



Curious about how a brick can help to give your project a unique and characteristic look? Then rely on Vandersanden - the leading specialist in facing bricks.

We believe the best results are created by working together; by inspiring and challenging one another; by sharing ideas and by working in harmony to shape the future.

This brochure offers you an insight into our classic and innovative brick colours and textures. We have showcased the latest trends and highlighted the benefits of carefully combining materials and mortar joints.

Still need more ideas? Then visit www.vandersanden.com.

www.vandersanden.com



Always a unique mix of raw materials, designs and techniques

Each facing brick is made in a unique manner. You combine the right raw materials and use appropriate techniques to shape and fire the facing bricks in the correct dimensions. You can even use a finishing process. This has been demonstrated in Fig. 2.

Sound complicated? No need to worry; useful icons tell you exactly how each brick in this brochure received its specific shape and appearance. See page 6.

Raw materials

Types of clay and loam / Types of sand / Minerals

Design

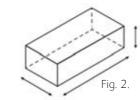
Handmade / Waterstruck / Wire-cut

Formate

M50 / WF / M65 / DF / LF40 / HF / XL45 / ZERO

Techniques

Engobing / Sprinkling with cinders / Ageing / Oxidisation or reduction firing / Smoking / Cementing / Impression / Application





Waterstruck

Wire-cut

Handmade 💜

Texture that ensures depth and flair

Before the brick sector was industrialised, all facing bricks were formed by hand. That's how this technique gets its name. The principle is simple: a ball of clay is rolled in a layer of sand and then expertly thrown into a mould. Once all excess clay has been cut away, the mould is turned over and the shaped brick is removed.

Folds are created when the clay is thrown into the mould and give handmade bricks their typical veined structure. The forming process still remains the same today, but machines now take care of the heavy-duty work, which means everything is a lot faster.



Waterstruck ()

Ultra-fine lines give your bricks character and a soft glaze

The clue is in the name: water plays a very important role in this special forming technique.

Unlike handmade bricks, clay is not rolled in sand before it is thrown into the mould. The mould has been moistened, which makes it easier to later remove the formed product. The use of water also helps to create the brick's typical structure, which is characterised by a smooth and slightly planed brick surface.

Wire-cut



Bricks produced by extruding presses are not formed brick by brick, as with handmade and waterstruck techniques. In this case, clay is compressed using a die with the same dimensions as the required brick. This die creates a continuous strip of stiff clay, which is then cut to size using a wire-cutter.

The die thus determines the length and width of extruded bricks, while the wire-cutter determines the height. These bricks have a recognisable, smooth and angular appearance. Special techniques can help to create extra effects on the front surface of bricks.





























Discover our comprehensive colour range

Are you passionate about bricks? So are we. That is why we have been offering a comprehensive range of facing bricks for the past three generations - each brick being produced with passion and expertise.

So, continue reading to discover bricks that perfectly match your project.




125 Perla





 Lima 65 mm available upon request











43 Argentis Berit 65 mm available upon request

 \otimes Z

Antro

"This brick has helped to make our home up-to-date and modern, while keeping it warm and humble. Exactly what we were looking for."









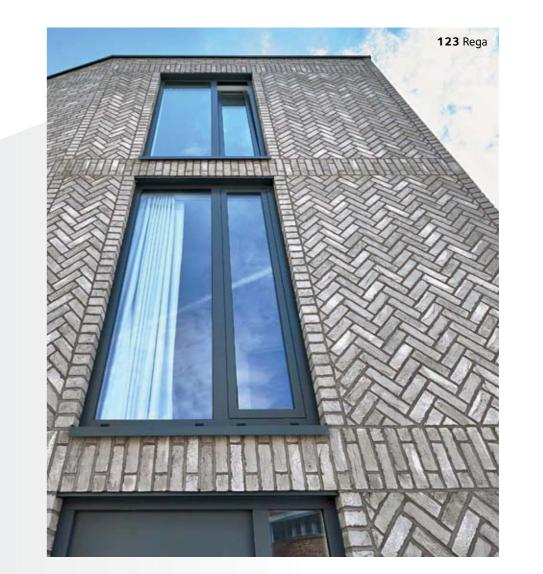


75 Quartis

Nicole & Hugo









Rega



"Because the bricks have been placed in different directions, the colour of the façade is whimsical yet still tranquil. Our home is contemporary and perfectly reflects our personal style."










123 Rega

Laura & James












Anicius

Imperia Available upon request





8 Lindebloem





64 Corum





101 Old Duxford











20 Old Sanderstead



Aging The appearance of a reclaimed brick with the quality of a new, contemporary brick


You can give your home authentic character by using old bricks in the façade. However, reclaimed bricks are rare and expensive. And they offer no quality guarantee whatsoever.

But there's no need to worry, because Vandersanden's aged range offers the same appearance without making concessions in quality. Our personally developed and patented forming procedure helps to create facing bricks that cannot be distinguished from reclaimed bricks. In essence, we add a finishing process to the handmade technique. After the drying process, extra pigment is added to the surface of unfired facing bricks, they are then tumbled in an industrial sized drum. Only then are bricks placed inside the kiln for firing.


This 'aging' looks very natural because the unfired product offers much higher plasticity than the fired version. Aged facing bricks are generally used in more rural styles of architecture. But recent realisations show they can also offer a creative twist in modern styles.
































Tumbled The cousin of our aged facing bricks

Not all bricks in our range with a reference to 'Old' are produced using the aging process. Old Victorian, Old Farmhouse and Old Coachousel are actually tumbled facing bricks.


What is the difference? Unlike aged facing bricks, they are tumbled after the firing process. For the Old Victorian, cement pulp is also added to the drum to create extra colour effects. Tumbled bricks have a slightly rougher structure compared to their aged cousins but have the same authentic and timeless appearance.








 Old Kapelle 65 mm available upon request 102 Old Forge














"We were determined to build our home in classic vicarage style.

This brick made it possible and the result perfectly matches our taste."






60 Old Farmhouse


Sarah & Jonathan












70 Old Coachhouse


599 Prado Available upon request

17 Gala











86 Boston

86 Boston

126 Floria














Engobing For original colour combinations


Our experienced brick-makers can create many colours by varying the choice of clay and sand. However, if we are unable to achieve the desired colour combination, we rely on another technique: engobing.

Engobes are colorants that primarily consist of clay minerals and oxides. When mixed with water, a liquid mass is created that can be spayed as a thin layer on unfired bricks using special spraying heads. Once in the kiln, these engobes harden on the brick surface. Engobe stains can cover all or part of the brick's surface. They exist in all colours of the rainbow.










23 Cottage Mixture








26 Alpenroos

18 Viola Light

27 Autumn Red







27 A4 Wickford Antique

24 A7 Maltings Antique












95 Scala



"We wanted to add a spa room to our single-family home. Both elements had to come together as a whole, so we decided to use the same style for our extension and our existing home. The result was in perfect harmony, but a change in mortar helped to create a subtle distinction between our private home and the spa area."









68 Safora

Valerie & Graham






























Brama

 \bigcirc Z










Cortona

Leto


45 Lithium

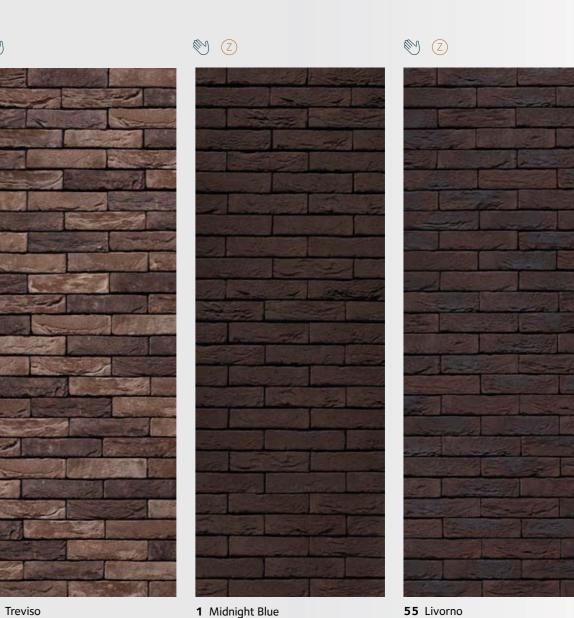




Flemming 65 mm available upon request


Herning 65 mm available upon request






Treviso

1 Midnight Blue









533 Morvan

533 Morvan Waterstruck












533 Morvan



Megan & Patrick



Brick basics

The effect of mortar

Already selected your favourite colour?
But remember: the look of your façade is greatly determined by how your selected brick is incorporated.



68 Safora ZERO°

Zero®

Pure, streamlined brick façade with a modern look, where the colour of the brick is not influenced by the colour of the joint. Zero allows you to create this joint-free effect using traditional brickwork. Choice of 13 colours. Unique and exclusively available from Vandersanden.



Brick basics

Size plays a major role in how brick façades are perceived.

Bricks with a bigger sizes increase the brickwork area while reducing the mortar area. And vice versa.

Most colours in the Vandersanden facing brick range are available in several of these sizes:











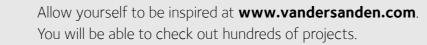
Brick basics

Mortar joints

The way in which a brick is laid - the mortar joint - also has a major impact on the look of a façade. A carefully selected mortar joint will add extra flair and character to your home.









For a sustainable future

Ever since 1924, Vandersanden has been producing facing bricks with respect for nature as well as people in and around our company. And we want to continue earning this respect; not just by saying the right things, but by also doing them!



Bricks are sustainable. Bricks become even more sustainable when they are produced, packaged and distributed by a sustainable company like Vandersanden.

- 1 This starts with the very basics, namely the raw materials used for our facing bricks. For instance, we obtain 50% of our clay from raw materials originating from construction and infrastructure projects. This helps to reduce mining activities.
- 2 Did you know that bricks are produced using 100% natural raw materials? The only thing we add to the clay is sand and natural pigments.
- 3 During production, every kilogram of raw material becomes a kilogram of bricks.
- 4 In addition, our production process does not create any waste.
- 5 By efficiently using rain and ground water in a closed circuit, we have even been able to eliminate the discharge of waste water.
- And, of course, we try to keep our CO₂ emissions to a minimum. Thanks to more energy-efficient kiln, better drying chambers, solar panels and heat recuperation, we now only need 50% of the energy we consumed in 1983.

In addition, facing bricks last for 100 years. But they can still be used for another purpose after this period. Thus, a truly sustainable product!

Discover our whole sustainability journey at

www.vandersanden.com



CONTENT CENTER

Mentioned quantities per m^2 apply to classic brickwork with joints of \pm 12 mm. For glued brickwork (joint 4 mm), bear in mind \pm 15% extra bricks per m^2 . The number of bricks per m^2 for the ZERO format applies when joints measure 3 to 4 mm. If joints measure 2 to 3 mm, you will need \pm 94 bricks per m^2 .

= only on request

SIZES			50 mm	65 mm	ZERO
Amount/m ²			± 72	± 58	± 90
NR.	NAME	Page			
26	Alpenroos	49		•	
79	Anicius	21	•	•	
152	Antro	12	•	•	
43	Argentis	13	•	•	•
27	Autumn Red	49		•	
15	Azalea	32		•	
221 BO	Becton Red Multi	42		•	
34	Benwick Blend	23		•	
503	Berit	13	•	•	
513	Billund	45	•	•	
B056	Blenheim Red Multi	52		•	
86	Boston	43	•	•	
122	Brama	61	•	•	
13	Bromley Red	53	•	•	
31	Cantley Mixture	23		•	
76	Carbon	58	•	•	
28	Caversham Mixture	28	•	•	
63	Cayenne	32		•	
71	Cortona	63	•	•	
64	Corum	24	•	•	
23	Cottage Mixture	48		•	
38	Crème	10	•	•	
107	Cronus Antik	20		•	
7	Drayton Cream	23		•	

		50 mm	65 mm	ZERO
nt/m²		± 72	± 58	± 90
NAME	Page			
Fenton Mix	32		•	
Flemish Antique	48	•	•	
Flemming	64	•	•	
Floria	43		•	
Gala	41		•	
Hagen	13	•	•	
Heathflower	32		•	
Herning	64	•	•	
Highbury	60	•	•	
Imperia	147		•	
Java	60	•	•	
Kentmere	33		•	
Ledbury	30	•	•	
Leto	63	•	•	•
Lima	10	•	•	
Lindebloem	22		•	
Lithium	62	•	•	•
Livorno	65	•	•	•
Maltings Antique	51			
Midnight Blue	65	•	•	•
Mistral	20	•	•	
Morvan	67	•	•	
Morvan Wassertrich	67	•		
Neo Magnolia	31		•	

SIZES			50 mm	65 mm	ZERO
Amount/m²			± 72	± 58	± 90
NR.	NAME	Page			
101	Old Duxford	26		•	
60	Old Farmhouse	37		•	
102	Old Forge	36		•	
20	Old Sanderstead	27		•	
90	Old Victorian	40	•	•	
70	Oud Herve	41		•	
103	Oud Kapelle	36		•	
33	Parma	58	•	•	•
125	Perla	9	•	•	
4	Platina	21	•	•	•
599	Prado	41		•	
75	Quartis	16	•	•	•
123	Rega	17	•	•	
6	Rosé	31		•	
68	Safora	53	•	•	•
35	Salvia	56	•	•	•
74	Sao Paulo	20	•	•	
95	Scala	52	•	•	
19	Sepia	57	•	•	•
74A4	Sunset Gold	23		•	
11	Terra Red	42		•	•
72	Treviso	65	•	•	
18	Viola Light	18	•	•	
27A4	Wickford Antique	51		•	

SIZES			50 mm	65 mm	ZERO
Amount/m²			± 72	± 58	± 90
NR.	NAME	Page			
40	Willingham Red	40	•	•	
52	Woodland Mixture	23		•	
14	Zena	9	•	•	







You are always welcome to visit our showroom to view, feel and compare our collection. Our staff will be pleased to offer you tips and information.

Do not hesitate to ask for a few free samples.

This will allow you to combine your preferred brick with the colour and material of your windows, doors, roof and other woodwork. We also highly recommend paying a visit to our inspirational reference projects.

Visit www.vandersanden.com.

UK OFFICE
Suite 1 Unity House
9 Stocks Bridge Way
Compass Point Business Park
St. Ives, Cambridgeshire PE27 5JL

Tel.: 01954 268075 Fax.: 01954 267398

sales@vandersanden.com www.vandersanden.com

Vandersanden[®], Signa[®], E-Brick[®], E-Board[®], Zero[®] and Esoleren[™] are registered trademarks of Vandersanden Group. Use of these trademarks is prohibited unless strictly authorized.

