

www.bohle-group.com

Bohle Vigo Walk-In Shower

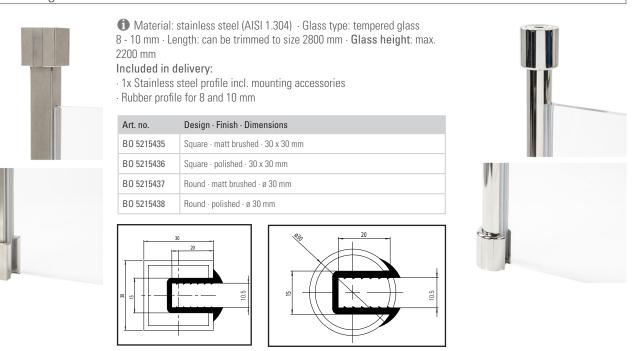
Simply walk through: The Vigo walk-in shower

Whether open to the front and fixed to the wall or detached and accessible from both sides: The Vigo walk-in shower does without a reinforcement bar. As a passage open to one or both sides, the shower is an elegant solution for a barrier-free bathroom. The stainless steel profiles stand out thanks to their minimalistic design for the greatest possible transparency. The glass pane is inserted into the profile, no glass cut-outs or bore holes are required.

The shower wall can be adjusted to suit requirements, the maximum possible ceiling height is 2800 mm with a glass height of 2200 mm. This guarantees the greatest possible flexibility when designing a bathroom.



Bohle Vigo - Walk-In Shower

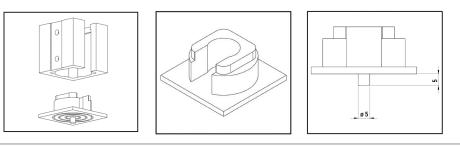


Bohle Vigo Bonding Plate square



Bonding plate for screwless floor mounting • with corrugated bottom surface for optimum distribution of the adhesive • only one stabilising bore hole in the floor needed 1 Material stainless steel AISI 304 · Shape square

Art. no.	Finish
B0 5215700	matt brushed
B0 5215701	polished



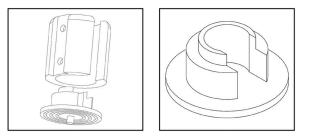
Bohle Vigo Bonding Plate round

Bonding plate for screwless floor mounting • with corrugated bottom surface for optimum distribution of the adhesive • only one stabilising bore hole in the floor needed

1 Material stainless steel AISI 304 · Shape round

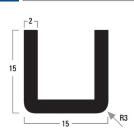


Art. no.	Finish
B0 5215702	matt brushed
B0 5215703	polished





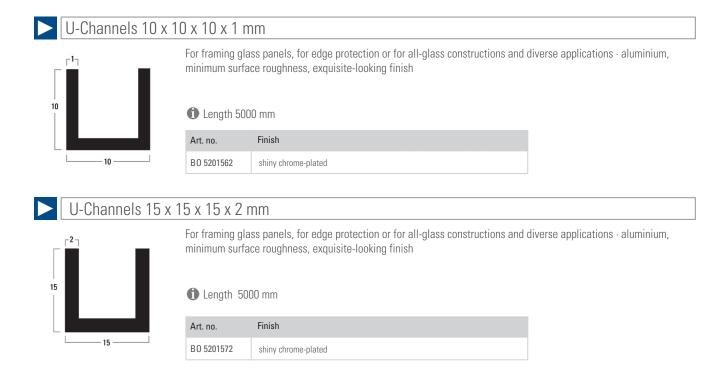
U-Channels V2A · 15 x 15 x 15 x 2 mm



For framing glass panels, for edge protection or for all-glass constructions and diverse applications \cdot minimum surface roughness, exquisite-looking finish

10 Tolerance ±100 mm · Material stainless steel V2A

Art. no.	Finish · Length
B0 5201574	polished · 5000 mm
B0 5201575	brushed · 5000 mm
B0 5201577	polished · 2150 mm
BO 5201576	brushed · 2150 mm



United Kingdom and Ireland

Bohle Ltd.

Fifth Avenue Tameside Park · Dukinfield Cheshire · SK16 4PP

T +44 161 342 1100 F +44 161 344 0111

info@bohle.ltd.uk