# SHELTERS







#### We are far from just a street furniture supplier

As designers, manufacturers and installers of street furniture, canopies and shelters, we pride ourselves on being the go-to experts that can offer you more.

We are determined to ensure that your outdoor space is vibrant, practical, aesthetically pleasing and functional, whilst offering you cost-effective solutions to your outdoor space planning.

As a company, we like to change the way people interact with the outdoor space, and how they view the landscape too.

We are determined to help organisations create outdoor environments that people enjoy walking through, interacting with or simply using it as a stopping and gathering point.

Our resources, flexibility and expertise often enables us to deliver more performance than your budget specifies and we will always go that extra mile for our clients when it comes to providing excellent customer service.

We are proud to have had over three decades of experience and expertise in our sector, allowing us to assist your organisation in choosing the right products for your individual scheme.

We are Bailey Streetscene



enquiries@baileystreetscene.co.uk www.baileystreetscene.co.uk





#### **Budget Aluminium Cycle Shelter**

If you're looking for a great, economical cycle shelter then this Budget Aluminium product from Bailey Streetscene is one of the most value-for-money cycle storage products available. With a frame structure made from anodised aluminium, with 50mm tubular uprights, and assembly with cast aluminium connectors, locked in place with self-tapping screws - this is an excellent choice for those wanting practicality on a budget.

It features translucent anti UV polycarbonate cladding to roof, rear and side panels, and matching extension units are available to increase capacity to 10, 15, 20 cycle racks. Installation assembly is quick and easy by one person. Roof and cladding sections are to be attached to the supporting structure through clips and rails.

Delivered pre-assembled in suitable packing. Self-stabilised structure. Ground anchoring not supplied.

L: 2460mm x D: 1976mm x H: 2150mm

**TECHNICAL DRAWINGS AVAILABLE ON REQUEST** 

PLEASE CONTACT **OUR SALES TEAM** 

#### Materials, Finishes & Options







Bespoke sizes





enquiries@baileystreetscene.co.uk www.baileystreetscene.co.uk





### **Moon Cycle Shelter**

Cool and contemporary, the Moon Cycle Shelter is a popular choice for a variety of outdoor spaces. Supporting members and crossbeams are made from tubular steel assembled with nuts, bolts caps and washers, whilst the aluminium profile cross members and rainwater gutter gives it a slightly futuristic feel.

The canopy is made of 6mm translucent cellular polycarbonate with UV protection, whilst the side claddings made from 10mm white expanded PVC, supplied in pairs. The bicycle stands colour is identical to the shelter, is included, and the steel tube (22mm x 1.2mm) is attached to crossbeam by stainless steel screws to give room to 6 bicycles.

Available in RAL colours. Assembly instructions supplied. Installed on base plates, expansion plugs supplied.

Manufactured to suit customer requirements



#### Materials, Finishes & Options











Bespoke sizes



enquiries@baileystreetscene.co.uk www.baileystreetscene.co.uk





### **Benfield Cycle Shelter**

The Benfield Cycle Shelter is one of our most versatile shelters due to the fact that we manufacture this to your specific requirements. Suitable for a wide variety of applications such as cycle and motorcycle parking, and waiting and smoking areas, the Benfield Cycle Shelter has a steel frame that is hot dipped galvanised as standard and can be powder coated in a wide range of colours.

Clad in 5mm 10 Year UV PETG clear view sheeting, like all our shelters the Benfield can be manufactured to be BREEAM compliant making it a flexible option when looking at cycle shelters for your outdoor space.

Manufactured to suit customer requirements

**TECHNICAL DRAWINGS AVAILABLE ON** REQUEST

PLEASE CONTACT **OUR SALES TEAM** 

#### Materials, Finishes & Options

Steel
Available in the options below;
for further details on our steel visit our materiality page >>



Galvanised







Plastic
Available in the options below;
for further details on our Plastic visit our materiality page >> Standard Premium



Coloured



Smoked Grey







Bespoke sizes





enquiries@baileystreetscene.co.uk www.baileystreetscene.co.uk





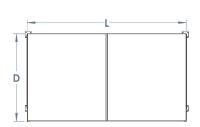
### **Bromley Cycle Shelter**

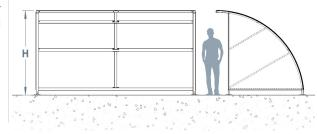
Absolutely perfect for when you are on a tight budget but you cannot compromise on quality, coverage or security, the Bromley Cycle Shelter is a great ideal option. This cycle shelter provides secure parking for 10 cycles, available with an integral cycle rack, and is available as a standalone shelter or extendable by 4 metre units to suit your requirements.

The steel frame is hot dipped galvanised to BS EN ISO 1461, can be powder coated, and clad with UV stable clear PET sheeting. PETG end panels are also available, and this shelter is now available in grade 304 stainless steel or 316 stainless steel for more aggressive environments such as industrial or coastal areas, with a brushed satin finish.

All our shelters can be manufactured to be BREEAM compliant.

L: 4100mm x H: 2100mm x Roof Coverage: 2210mm





## **Steel**Available in the options below; for further details on our **steel** visit our **materiality page >>**







#### Materials, Finishes & Options

Plastic
Available in the options below;
for further details on our Plastic visit our materiality page >>



80% light transmittance



Opaque

Smoked Grey

This product can be customised with a range of optional fixtures. If you have any futher bespoke requirements **get in touch**, our sales team will be happy to help.



Surface Mount / Root fixed





Bespoke sizes





enquiries@baileystreetscene.co.uk www.baileystreetscene.co.uk





#### Manchester Cycle Shelter

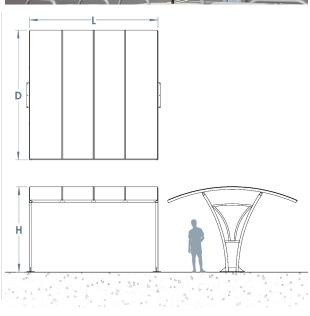
With its clean, stylish design the Manchester Cycle Shelter is a popular choice for a wide variety of uses including bike and motorcycle storage or as a parent or employee waiting area.

Available as a standalone shelter or extendable in both length and width to suit your requirements, this attractive shelter will complement any outdoor location and provide a contemporary, stylish solution to cycle storage whilst providing weather protection for bikes and promoting cycle usage.

The Steel frame is hot dip galvanised to BS EN ISO 1461, can be powder coated, clad in 5mm 10 year UV PETG clear view sheeting. Bespoke sizes available on request.

All our Shelters can be manufactured to be BREEAM compliant.

L: 8000mm x D: 4000mm



## **Steel**Available in the options below; for further details on our **steel** visit our **materiality page >>**





## Materials, Finishes & Options

Plastic
Available in the options below;
for further details on our Plastic visit our materiality page >>



80% light transmittance



Coloured



Opaque Smoked Grey



Surface Mount / Root fixed





Bespoke sizes





enquiries@baileystreetscene.co.uk www.baileystreetscene.co.uk





### Sandbach Cycle Canopy

The Sandbach Cycle Canopy is a truly versatile canopy and ideal for a wide variety of purposes including school outdoor classrooms or play areas, waiting areas, courtyard covers, entrance canopies and walkways. It comes available in standard 4 metre modules from stock, or as a tailored unit to suit your requirements.

The Sandbach has been installed for a variety of applications for many of our customers and is 100% wall mounted, giving clear access and is ideal for situations where floor space is restricted. The steel structure is hot dipped galvanised and then powder coated to your colour choice. The curved pitched roof is clad with 5mm PET clear view cladding.

All our Shelters can be manufactured to be BREEAM compliant.

L: 4000mm x D: 1800mm

**TECHNICAL DRAWINGS AVAILABLE ON** REQUEST

PLEASE CONTACT **OUR SALES TEAM** 

## Steel Available in the options below; for further details on our steel visit our materiality page >>







Premium

#### Materials, Finishes & Options

Plastic
Available in the options below;
for further details on our Plastic visit our materiality page >>



80% light transmittance



Opaque

Smoked Grey









Security additions



enquiries@baileystreetscene.co.uk www.baileystreetscene.co.uk





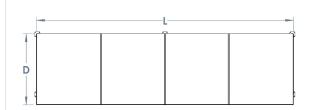
### 8M Bromley Cycle Shelter

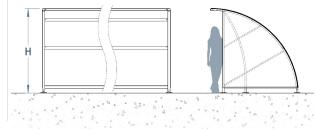
Absolutely perfect for when you are on a tight budget but you cannot compromise on quality, coverage or security, the 8M Bromley Cycle Shelter is a great solution. This cycle shelter provides secure parking for 20 cycles, available with an integral cycle rack, and is available as a standalone shelter or extendable by 4 metre units to suit your requirements.

The steel frame is hot dipped galvanised to BS EN ISO 1461, can be powder coated, and clad with UV stable clear PET sheeting. PETG end panels are also available, and this shelter is now available in grade 304 stainless steel or 316 stainless steel for more aggressive environments such as industrial or coastal areas, with a brushed satin finish.

All our shelters can be manufactured to be BREEAM compliant.

L: 8200mm x H: 2100mm x Roof Coverage: 2210mm





## **Steel**Available in the options below; for further details on our **steel** visit our **materiality page >>**







#### Materials, Finishes & Options

Plastic
Available in the options below;
for further details on our Plastic visit our materiality page >>



80% light transmittance



Coloured



Opaque

Smoked Grey



Surface Mount / Root fixed





Bespoke sizes





enquiries@baileystreetscene.co.uk www.baileystreetscene.co.uk





#### **Bromley Compound**

Absolutely perfect for when you are on a tight budget but you cannot compromise on quality, coverage or security, the Bromley Compound is a great option. This compound provides secure parking for as many cycles as you require, and integral bike racks are available.

Available as a standalone shelter or extendable by 4 metre units to suit your requirements, the steel frame 60mm x 40mm box section can be powder coated, and clad with 10 year UV stable PETG sheeting. Covered end panels also available. The gates are constructed from box section steel and 15mm steel infill bars.

All our shelters can be manufactured to be BREEAM compliant.

L: 4100mm x D: 5440mm x H: 2100mm x Roof Coverage: 2210mm

**TECHNICAL DRAWINGS AVAILABLE ON** REQUEST

PLEASE CONTACT **OUR SALES TEAM** 

#### Materials, Finishes & Options

Steel
Available in the options below;
for further details on our steel visit our materiality page >>





Plastic
Available in the options below;
for further details on our Plastic visit our materiality page >>



80% light transmittance



Coloured



Opaque



Smoked Grey



Surface Mount / Root fixed





Bespoke sizes





enquiries@baileystreetscene.co.uk www.baileystreetscene.co.uk





### Wilmslow Cycle Shelter

This is a truly versatile shelter, and can be manufactured to suit your requirements. The Wilmslow Cycle Shelter has a variety of applications including covered walkways, cycle parking, and motor cycle parking. The steel structure is hot dipped galvanised and then powder coated to your colour choice.

The curved pitched roof is clad with 5mm PETG clear view sheeting, and optional side cladding is available. This will complement any outdoor location and provide a contemporary, stylish solution to cycle and bike storage whilst providing weather protection and promoting cycle usage.

All our Shelters can be manufactured to be BREEAM compliant. Manufactured to suit customer requirements

**TECHNICAL DRAWINGS AVAILABLE ON** REQUEST

PLEASE CONTACT **OUR SALES TEAM** 

#### Materials, Finishes & Options

Steel
Available in the options below;
for further details on our steel visit our materiality page >>







Plastic
Available in the options below;
for further details on our Plastic visit our materiality page >> Standard Premium



Coloured Opaque



Smoked Grey







Bespoke sizes





enquiries@baileystreetscene.co.uk www.baileystreetscene.co.uk





### 12M Bromley Cycle Shelter

When you are on a tight budget but you cannot compromise on quality, coverage or security, the 12M Bromley Cycle Shelter is the ideal solution. This cycle shelter provides secure parking for 30 cycles, and can have an integral bike rack.

Available as a standalone shelter or extendable by 4 metre units to suit your requirements, the steel frame is hot dipped galvanised and clad with UV stable PETG sheeting, PETG end panels, a powder coat finish or a brushed satin finish are also available. It's now available in grade 304 stainless steel or 316 stainless steel for more aggressive environments such as industrial or coastal areas, with a brushed satin finish.

All our shelters can be manufactured to be BREEAM compliant.

L: 12300mm x H: 2100 x Roof Coverage: 2200mm

**TECHNICAL DRAWINGS AVAILABLE ON** REQUEST

PLEASE CONTACT **OUR SALES TEAM** 

#### Materials, Finishes & Options

Steel
Available in the options below;
for further details on our steel visit our materiality page >>







Plastic
Available in the options below;
for further details on our Plastic visit our materiality page >>



80% light transmittance



Coloured



Opaque





Surface Mount / Root fixed



Bespoke sizes





enquiries@baileystreetscene.co.uk www.baileystreetscene.co.uk





### **Bromley Cycle Shelter With Gates**

When you are on a tight budget but you cannot compromise on quality, coverage or security, the Bromley Cycle Shelter with Gates is the ideal solution. The Gated Bromley provides secure parking for 10 cycles, and can be available with an integral bike rack.

Available as a standalone shelter or extendable by 4 metre units to suit your requirements, the gates are constructed from box section steel and 15mm steel infill bars, whilst the steel frame is hot dipped galvanised to BS EN ISO 1461, can be powder coated, and clad with 10 year UV stable PETG sheeting. PETG end panels are also available.

It's now available in grade 304 stainless steel or 316 stainless steel for more aggressive environments such as industrial or coastal areas, with a brushed satin finish. All our Shelters can be manufactured to be BREEAM compliant.

L: 4100mm x H: 2100mm x Roof Coverage: 2210mm

**TECHNICAL DRAWINGS AVAILABLE ON** REQUEST

PLEASE CONTACT **OUR SALES TEAM** 

## Steel Available in the options below; for further details on our steel visit our materiality page >>





Plastic
Available in the options below;
for further details on our Plastic visit our materiality page >>

Materials, Finishes & Options



80% light transmittance



Coloured



Opaque Smoked Grey



Surface Mount / Root fixed





Bespoke sizes





enquiries@baileystreetscene.co.uk www.baileystreetscene.co.uk





### **Birley Canopy**

Manufactured to meet your exact requirements, the Birley Canopy is available in hardwood or softwood timbers. It comes complete with mild steel support legs hot dipped galvanised as standard and can be powder coated in a wide range of RAL or BS colours.

Great for a variety of outdoor uses, the canopy's roof is clad as standard with multiwall polycarbonate but can be clad with UV stable PET sheeting. It comes available as surface mounted or sub-surface fixed. Check out our range of cigarette bins to complement your shelter.

Manufactured to suit customer requirements

**TECHNICAL DRAWINGS AVAILABLE ON** REQUEST

PLEASE CONTACT **OUR SALES TEAM** 

#### Materials, Finishes & Options

Steel
Available in the options below;
for further details on our steel visit our materiality page >>







**Timber**Available in the options below; for further details on our **timber** visit our **materiality page >>** 



Douglas Fir



Iroko



Cumaru











enquiries@baileystreetscene.co.uk www.baileystreetscene.co.uk





#### Bespoke Deacon Cycle Shelter

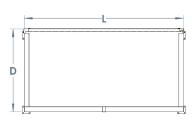
The Bespoke Deacon Cycle Shelter from Bailey Streetscene is one of our best sellers due to its versatility in being able to accommodate any number of bicycles: Plus it looks great and can fit seamlessly into many outdoor environments.

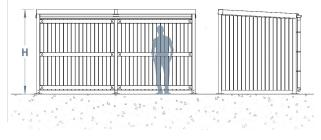
The timber cladding is available in hardwood or softwood options. The shelter comes complete with aluminium flashings to all sides and can also incorporate guttering to the rear, whilst it can also be powder coated to any standard RAL colour to suit your requirements.

As you can see in the images the Bespoke Deacon Cycle Shelter can also accommodate various front claddings eg. open fronted, mesh clad, timber clad or gated.....making it the perfect shelter for cycle coverage in schools, hospitals and public spaces.

Feel free to contact our sales team with your personal requirements and they will be happy to supply you a quote for your own bespoke solution.

Manufactured to suit customer requirements









### Steel Available in the options below; for further details on our steel visit our materiality page >> Premium

## **Timber**Available in the options below; for further details on our **timber** visit our **materiality page >>**

Materials, Finishes & Options





Premium





This product can be customised with a range of optional fixtures. If you have any futher bespoke requirements **get in touch**, our sales team will be happy to help.









Surface Mount / Root fixed

Bespoke sizes



enquiries@baileystreetscene.co.uk www.baileystreetscene.co.uk





### **Heron Cycle Shelter**

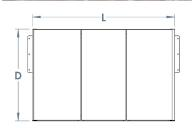
When you're after a simple, classic, robust and versatile design suitable for various applications.......The Heron Cycle Shelter has multi-uses, and that's one of the reasons why it's so popular. It can be used for a variety of outdoor areas such as a smoking shelter, walkway, canopy, cycle shelter or even a general waiting area.

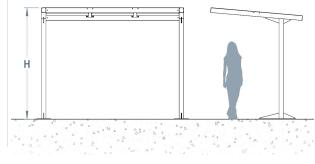
The Heron features a cantilevered design with a sturdy roof section featuring integral guttering for waste water discharge. The steel frame is hot dip galvanised to BS EN ISO 1461, can be powder coated, and clad. PET UV stable clear sheeting.

It's now available in grade 304 stainless steel or 316 stainless steel too, for more aggressive environments such as industrial or coastal areas, with a brushed satin finish.

All our Shelters can be manufactured to be BREEAM compliant.

L: 4000mm x D: 2000mm x H: 2100mm





## Steel Available in the options below; for further details on our steel visit our materiality page >>



Premium Powder coated

#### Materials, Finishes & Options

Plastic
Available in the options below;
for further details on our Plastic visit our materiality page >>



80% light transmittance



Coloured



Smoked Grey



Surface Mount / Root fixed





Bespoke sizes





enquiries@baileystreetscene.co.uk www.baileystreetscene.co.uk



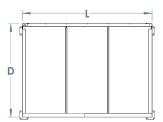


### **Brighton Shelter**

The Brighton is a functional, versatile steel frame and timber outdoor shelter, whose looks give it an appeal in a number of outdoor environments. It's made of galvanised steel and a powder coated frame, with timber cladding to the rear and two sides - giving it a classic, stylish look.

It has a PET roof with guttering to the rear with 1 outlet and is surface mounted, offering smokers protection from the wind and rain whilst at the same time complementing the landscape surrounding any building. Check out our range of cigarette bins to complement your shelter.

L: 3000mm x D: 2000mm x H: 2300mm to Front, 2100mm to Rear





## Steel Available in the options below; for further details on our steel visit our materiality page >>





### Materials, Finishes & Options **Timber**Available in the options below; for further details on our **timber** visit our **materiality page >>**



Douglas Fir



Iroko Sapele











Cigarette Bins Bespoke sizes



enquiries@baileystreetscene.co.uk www.baileystreetscene.co.uk





#### **Delaware Canopy**

Provide cover with the contemporary looking Delaware Canopy. This comes with a steel frame galvanised and powder coated, with PET roof sheeting. Ideal for protecting customers, employees, or pupils from the weather. The Delaware Canopy will help to transform any area, including previously unused areas, into attractive, welcoming and comfortable areas that can be utilised for whatever purpose you need.

This will complement any outdoor location and provide a modern, no-fuss solution to offering protection and covering. With regards to guttering, water drains through the legs and disperses above finished ground level. Sub surface fixed.

L: 12000mm x D: 4000mm x H: 3100mm

**TECHNICAL DRAWINGS AVAILABLE ON** REQUEST

PLEASE CONTACT **OUR SALES TEAM** 

## Materials, Finishes & Options

Steel
Available in the options below;
for further details on our steel visit our materiality page >>





Plastic
Available in the options below;
for further details on our Plastic visit our materiality page >>



80% light transmittance



Coloured



Smoked Grey











enquiries@baileystreetscene.co.uk www.baileystreetscene.co.uk





#### Stoke Shelter

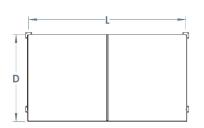
The Stoke Shelter is the latest addition to our range of economy shelters and it's a really popular one too due to its versatility. It suits all environments and offers an economical solution to your cycle parking requirements. Its modular design allows the shelter to be available in any length to suit your requirements, and the shelter can also be adapted to become a secure cycle compound.

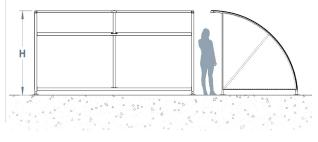
Manufactured in the UK, the robust design acts against vandalism and can be made to suit BREEAM requirements, and it's available from stock in multiples of 4 metre bays.

Hot dipped galvanised to BS EN ISO 1461:2009, 4mm Clear PET cladding available

both roof and end panels.

L: 4100mm x D: 2100mm x H: 2150mm





## **Steel**Available in the options below; for further details on our **steel** visit our **materiality page >>**



Galvanised



#### Materials, Finishes & Options

Plastic
Available in the options below;
for further details on our Plastic visit our materiality page >>



80% light transmittance



Coloured



Opaque

Smoked Grey



Surface Mount / Root fixed





Bespoke sizes





enquiries@baileystreetscene.co.uk www.baileystreetscene.co.uk





#### Moreton Gullwing Shelter

A contemporary and stylish looking outdoor bike storage solution, this is a great option whether your need is to house 20 or 200 cycles making the Moreton Gullwing Shelter a popular design of choice with our customers.

Its steel structure is hot dipped galvanised and powder coated and roof cladding can be in Plastisol or PET clear view sheets, whilst rainwater drains through uprights to soak away in ground. Leaf guards are available to protect guttering from obstructions.

Choice of cycle stands available.

All our Shelters can be manufactured to be BREEAM compliant.

L: 5000mm x D: 4000mm x H: 3100mm

**TECHNICAL DRAWINGS AVAILABLE ON** REQUEST

PLEASE CONTACT **OUR SALES TEAM** 

#### Materials, Finishes & Options

Steel
Available in the options below;
for further details on our steel visit our materiality page >>







Plastic
Available in the options below;
for further details on our Plastic visit our materiality page >>



80% light transmittance



Coloured



Opaque



Smoked Grey



Surface mount / Root fixed







enquiries@baileystreetscene.co.uk www.baileystreetscene.co.uk



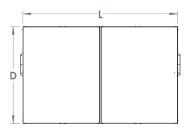


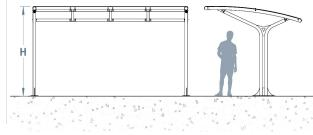
#### **Eastbrook Junior Shelter**

This is one of our best-selling shelters due to its contemporary design and versatility, plus it can be used for motorcycle parking too, making it a great all-round option. The Eastbrook Junior Shelter is available as a standalone shelter or extendable by 4 metre units to suit your requirements.

Steel frame is hot dip galvanised to BS EN ISO 1461, can be powder coated, and clad in 5 Year UV 5mm PET clear sheeting, and like all our shelters it can be manufactured to be BREEAM compliant.

L: 4140mm x D: 2590mm x H: 2305mm to front, 1970mm to rear





## **Steel**Available in the options below; for further details on our **steel** visit our **materiality page >>**



Galvanised



#### Materials, Finishes & Options

Plastic
Available in the options below;
for further details on our Plastic visit our materiality page >>



80% light transmittance



Opaque



Smoked Grey



Surface Mount / Root fixed





Bespoke sizes





enquiries@baileystreetscene.co.uk www.baileystreetscene.co.uk





#### **XL Bromley Compound**

If you are looking for secure and sheltered parking for up to 200 bicycles the XL Bromley Cycle Compound is a great option. The size makes it perfect for schools, leisure centres and business areas - indeed, any outside environment where there is a high number of cyclists.

Featuring 2 pad-lockable gates at the front of the compound for easy access (padlocks not provided), it has a vandal resistant steel frame which is hot dipped galvanised to BS EN ISO 1461:2009 as standard, and can be polyester powder-coated in a range of RAL colours and clad in clear 4mm PET plastic.

UV stable, scratch resistant, and typical light transmittance is 80-88% - this is a modern classic cycle compound.

L: 20360mm x D: 11000mm x H: 2685mm

**TECHNICAL DRAWINGS AVAILABLE ON** REQUEST

PLEASE CONTACT **OUR SALES TEAM** 

#### Materials, Finishes & Options

Steel
Available in the options below;
for further details on our steel visit our materiality page >>







Plastic
Available in the options below;
for further details on our Plastic visit our materiality page >>



80% light transmittance



Coloured



Opaque





Surface Mount / Root fixed





Bespoke sizes





enquiries@baileystreetscene.co.uk www.baileystreetscene.co.uk





#### **Eastbrook Senior Shelter**

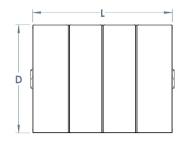
The Eastbrook is one of our best-selling shelter ranges due to its contemporary design and versatility. The Eastbrook Senior features an extended roof allowing space for an extra row of cycle stands and can be used for motorcycle parking.

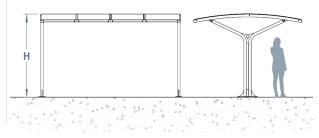
Available as a standalone shelter or extendable by 4 metre units to suit your requirements.

Steel frame is hot dip galvanised to BS EN ISO 1461, can be powder coated, clad in 5 Year UV 5mm PET clear sheeting.

All our shelters can be manufactured to be BREEAM compliant.

L: 5000mm x D: 3200mm x H: 2305mm to front, 1970mm to rear





## **Steel**Available in the options below; for further details on our **steel** visit our **materiality page >>**







#### Materials, Finishes & Options

Plastic
Available in the options below;
for further details on our Plastic visit our materiality page >>

Standard

80% light transmittance



Coloured



Opaque



Smoked Grey



Surface Mount / Root fixed





Bespoke sizes





enquiries@baileystreetscene.co.uk www.baileystreetscene.co.uk





#### **Chichester Shelter**

Manufactured from powder coated steel box section and clad in 4mm PET Plastic, UV stable, scratch resistant and typical light transmittance is 80-88%

Surface fixed with base plates. Optional ground fixing.

Angled roof for rainwater run off.

Doors with handles for easy access

Ideal for semi-vertical cycle stands

Storage for bikes that is protected from the elements Manufactured to suit customer requirements

**TECHNICAL DRAWINGS AVAILABLE ON** REQUEST

**PLEASE CONTACT OUR SALES TEAM** 

#### Materials, Finishes & Options

**Steel**Available in the options below; for further details on our **steel** visit our **materiality page >>** 







Plastic
Available in the options below;
for further details on our Plastic visit our materiality page >>



80% light transmittance





Coloured



Opaque



Smoked Grey



Surface Mount / Root fixed





Bespoke sizes





enquiries@baileystreetscene.co.uk www.baileystreetscene.co.uk





#### **Hollins Shelter**

The Hollins Shelter has multi-uses. It can be used for a variety of outdoor areas such as Playgrounds, walkways, cycle parking bays and bus stops.

The Hollins features a cantilevered design with a sturdy roof section featuring integral guttering for waste water discharge. The steel frame is hot dip galvanised to BS EN ISO 1461, can be powder coated.

Sides and rear clad in perforated Galvanised and Powder Coated steel panels.

Roof clad in coloured multiwall polycarbonate sheets

All our Shelters can be manufactured to be BREEAM compliant.

L: 2310mm x D: 1480mm x H: 2200mm

**TECHNICAL DRAWINGS AVAILABLE ON** REQUEST

PLEASE CONTACT **OUR SALES TEAM** 

#### Materials, Finishes & Options

Steel
Available in the options below;
for further details on our steel visit our materiality page >>





Plastic
Available in the options below;
for further details on our Plastic visit our materiality page >>



80% light transmittance



Coloured



Smoked Grey









Bespoke sizes





enquiries@baileystreetscene.co.uk www.baileystreetscene.co.uk





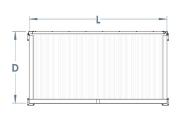
#### **Deacon Junior 4Mtr**

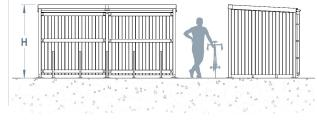
The Deacon Junior 4mtr Shelter is part of a range of shelters that offer a wide range of uses. From cycle storage to bin storage or as a smoking/vaping/waiting shelter this is a simple and modest shelter that is hard to beat on value.

The steel framework is hot dipped galvanised as standard to BSEN ISO 1461:2009 and can also be powder coated in any standard RAL colour if required. The timber cladding as standard is Treated Redwood; other materials available are Douglas fir or Iroko Hardwood. The Deacon Junior comes complete with Aluminium Flashings to all sides and can also incorporate guttering to the rear. This Shelter can be easily extended in 4mtr bays, and if you require custom sizes we offer a bespoke version.

Pair of Treated Redwood Gates - £1,195.00 Pair of Mesh clad gates to front - £750.00 Extra Over for Powder Coating - £250.00 Iroko Timber Cladding - Price on application - £0.00 Douglas Fir Timber Cladding - Price on application - £0.00

L: 4000mm x D: 2100mm x H: 2150mm





## **Steel**Available in the options below; for further details on our **steel** visit our **materiality page >>**

# Standard

Galvanised

Powder coated

Premium

Materials, Finishes & Options

**Cladding**Available in the options below;
For further detail on our **cladding** options contact a member of our sales team >>>







Corrugated metal Sedum Roof

Surface Mount / Root fixed









enquiries@baileystreetscene.co.uk www.baileystreetscene.co.uk





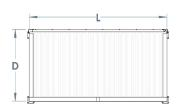
#### **Deacon Junior 8Mtr**

The Deacon Junior 8mtr Shelter is part of a range of shelters that offer a wide range of uses. From cycle storage to bin storage or as a smoking/vaping/waiting shelter this is a simple and modest shelter that is hard to beat on value.

The steel framework is hot dipped galvanised as standard to BSEN ISO 1461:2009 and can also be powder coated in any standard RAL colour if required. The timber cladding as standard is Treated Redwood; other materials available are Douglas fir or Iroko Hardwood. The Deacon Junior comes complete with Aluminium Flashings to all sides and can also incorporate guttering to the rear. This Shelter can be easily extended in 4mtr bays, and if you require custom sizes we offer a bespoke version.

Pair of red cedar timber clad gates to front - £2,345.00 Pair of Mesh clad gates to front - £1,550.00 Extra Over for Powder Coating - Price on application - £0.00 Iroko Timber Cladding - Price on application - £0.00 Douglas Fir Timber Cladding - Price on application - £0.00

L: 8000mm x D: 2100mm x H: 2150mm





## **Steel**Available in the options below; for further details on our **steel** visit our **materiality page >>**



Galvanised

Premium Powder coated

#### Materials, Finishes & Options

**Cladding**Available in the options below;
For further detail on our **cladding** options contact a member of our sales team >>>







Corrugated metal Sedum Roof







Bespoke sizes





enquiries@baileystreetscene.co.uk www.baileystreetscene.co.uk





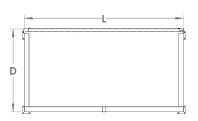
#### **Deacon Senior 5mtr**

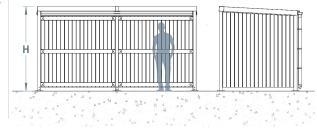
The Deacon Senior 5mtr Shelter is part of a range of shelters that offer a wide range of uses. From cycle storage to bin storage or as a smoking/vaping/waiting shelter this is a simple and modest shelter that is hard to beat on value.

The steel framework is hot dipped galvanised as standard to BSEN ISO 1461:2009 and can also be powder coated in any standard RAL colour if required. The timber cladding as standard is Treated Redwood; other materials available are Douglas fir or Iroko Hardwood. The Deacon Senior comes complete with Aluminium Flashings to all sides and can also incorporate guttering to the rear. This Shelter can be easily extended in 5mtr bays, and if you require custom sizes we offer a bespoke version.

Pair of Treated Redwood timber clad gates to front - £1,395.00 Pair of Mesh clad gates to front - £895.00 Extra Over for Powder Coating - Price on application - £0.00 Iroko Timber Cladding - Price on application - £0.00 Douglas Fir Timber Cladding - Price on application - £0.00

L: 5000mm x D: 3100mm x H: 2150mm



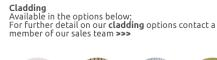


#### Materials, Finishes & Options

**Steel**Available in the options below; for further details on our **steel** visit our **materiality page >>** 













Corrugated metal Sedum Roof

This product can be customised with a range of optional fixtures. If you have any futher bespoke requirements **get in touch**, our sales team will be happy to help.





Surface Mount / Root fixed



Bespoke sizes





enquiries@baileystreetscene.co.uk www.baileystreetscene.co.uk





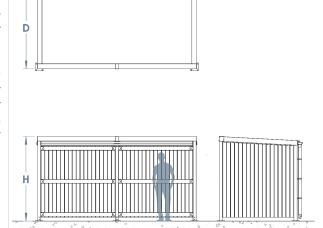
#### **Deacon Senior 8mtr**

The Deacon Senior 8mtr Shelter is part of a range of shelters that offer a wide range of uses. From cycle storage to bin storage or as a smoking/vaping/waiting shelter this is a simple and modest shelter that is hard to beat on value.

The steel framework is hot dipped galvanised as standard to BSEN ISO 1461:2009 and can also be powder coated in any standard RAL colour if required. The timber cladding as standard is Treated Redwood; other materials available are Douglas fir or Iroko Hardwood. The Deacon senior comes complete with Aluminium Flashings to all sides and can also incorporate guttering to the rear. This Shelter can be easily extended in 4mtr bays, and if you require custom sizes we offer a bespoke version.

Pair of Treated Redwood timber clad gates to front - £2,370.00 Pair of Mesh clad gates to front - £1,585.00 Extra Over for Powder Coating - Price on application - £0.00 Iroko Timber Cladding - Price on application - £0.00 Douglas Fir Timber Cladding - Price on application - £0.00

L: 8000mm x D: 3100mm x H: 2150mm



#### Materials, Finishes & Options

## **Steel**Available in the options below; for further details on our **steel** visit our **materiality page >>**



Galvanised



**Cladding**Available in the options below;
For further detail on our **cladding** options contact a member of our sales team >>>









Corrugated metal Sedum Roof









Bespoke sizes





enquiries@baileystreetscene.co.uk www.baileystreetscene.co.uk





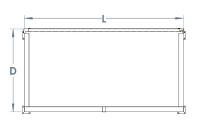
#### Bespoke Deacon Bin Store

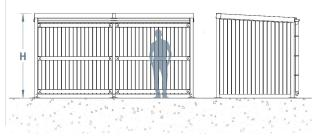
The Bespoke Deacon Bin Store from Bailey Streetscene is one of our best sellers due to its versatility. This is a quality shelter that can be made to accommodate any number of bins, including wheelie Bins.

The timber cladding is available in hardwood or softwood, giving you a choice of materials. The shelter comes complete with aluminium flashings to all sides and can also incorporate guttering to the rear. The shelter can also be powder coated to any standard RAL colour to suit your requirements.

If you want even more versatility and flexibility, the Deacon can also accommodate various front claddings eg. open fronted, mesh clad, timber clad or gated, can also have Bin Barriers installed which help protect the timber panelling from any potential damage caused by the wheelie bins colliding on the inside. The Deacon really is the perfect shelter for waste storage in schools, hospitals, and public spaces.

Manufactured to suit customer requirements





## Steel Available in the options below; for further details on our steel visit our materiality page >>



Premium Powder coated

#### Materials, Finishes & Options

**Timber**Available in the options below; for further details on our **timber** visit our **materiality page** >>



Douglas Fir











Bespoke sizes





enquiries@baileystreetscene.co.uk www.baileystreetscene.co.uk





#### Classic Smoking Shelter

It's called the Classic Smoking Shelter for a reason.....

With a main frame constructed from 80 mm box section galvanised steel with a powder coat finish, this is your guintessential smoking shelter and very popular ideal for organisations of all sizes - from offices to pubs and restaurants. The roof frame comprises of two aluminium crossbeams (40mm x 60mm) and two aluminium profile rainwater gutters. Curved aluminium profile bows.

The canopy is made of translucent cellular impact and fire-resistant polycarbonate, thickness 6mm, with UV protection and is inserted in the two gutters and between the bows. The side and back cladding is shatter-resistant toughened has safety glass with a thickness of 8mm, with a safety signage etched into the glass.

Fixed by cast aluminium clamping device for easy replacement of the safety glass panels in the event of vandalism, this suits many outdoor environments and is the perfect solution to prevent smoking at entrances or undesirable locations.

Various seating options available. Assembly and installation instruction supplied. L: 2500mm x D: 1560mm x H: 2680mm

**TECHNICAL DRAWINGS AVAILABLE ON** REQUEST

PLEASE CONTACT **OUR SALES TEAM** 

#### Materials, Finishes & Options

Steel
Available in the options below;
for further details on our steel visit our materiality page >>





Plastic
Available in the options below;
for further details on our Plastic visit our materiality page >> Standard Premium





Coloured



Opaque Smoked Grey



Surface Mount / Root fixed





Bespoke sizes





enquiries@baileystreetscene.co.uk www.baileystreetscene.co.uk





#### **Dudley Smoking Shelter**

If you're on the look-out for an aesthetically pleasing smoking shelter with a classic design, the Dudley Smoking Shelter is a great option. Especially as it can be manufactured to suit your specific requirements.

The steel frame is galvanised and can be powder coated in a range of RAL colours. Cladding is 4mm PET clear view as standard. Roof end sections are perforated steel to allow greater air flow, and an extension unit available. Optional seating and cigarette bins are available, too. This shelter offer smokers protection from the wind and rain whilst at the same time complementing the landscape surrounding any building.

All our Shelters can be manufactured to be BREEAM compliant.

L: 2500mm x D: 2100mm x H: 2100mm

**TECHNICAL DRAWINGS AVAILABLE ON** REQUEST

PLEASE CONTACT **OUR SALES TEAM** 

### Materials, Finishes & Options

Steel
Available in the options below;
for further details on our steel visit our materiality page >>







Plastic
Available in the options below;
for further details on our Plastic visit our materiality page >>



80% light transmittance



Coloured



Opaque



Smoked Grey



Surface Mount / Root fixed



Cigarette Bins



Bespoke sizes





enquiries@baileystreetscene.co.uk www.baileystreetscene.co.uk





#### Ash Smoking Shelter

The Ash Smoking Shelter is a robust shelter constructed from galvanised steel, built to last in aggressive environments. The legs are 80mm square section steel mounted on base plates, galvanised and painted in a range of colours, whilst the barrel shape roof and side claddings are 10mm fire and impact resistant translucent cellular polycarbonate with UV protection.

This is a solid, durable shelter that complies with the new smoking legislation, with seating and cigarette waste disposal options available.

L: 5000mm x D: 2170mm x H: 2635mm



## **Steel**Available in the options below; for further details on our **steel** visit our **materiality page >>**







#### Materials, Finishes & Options

Plastic
Available in the options below;
for further details on our Plastic visit our materiality page >>



80% light transmittance



Coloured



Opaque

Smoked Grey







Cigarette Bins



Bespoke sizes





enquiries@baileystreetscene.co.uk www.baileystreetscene.co.uk





### **Universal Buggy Shelter**

Absolutely perfect for nursery schools, public parks or any outdoor space that hosts buggies, the Universal Buggy Shelter makes an ideal buggy storage station capable of holding up to 10 buggies. The 2180mm internal head height allows users clear access to the entire shelter, and added security comes from the integral lock rail to which buggies can be secured.

It's constructed from steel box section and the entire unit is hot dipped galvanised to BS EN ISO 1461 as standard, can be powder coated. The structure is clad with 10 year UV stable PETG sheeting, ensuring you get a dependable, durable shelter.

The standard 4m shelters can be extended using the modular 4m extension units to suit your requirements. All our Shelters can be manufactured to be BREEAM compliant.

L: 4100mm x D: 2040mm x H: 2180mm

### TECHNICAL DRAWINGS **AVAILABLE ON REQUEST**

PLEASE CONTACT OUR **SALES TEAM** 

#### Materials, Finishes & Options

Steel
Available in the options below;
for further details on our steel visit our materiality page >>





Plastic
Available in the options below;
for further details on our Plastic visit our materiality page >> Standard Premium



80% light transmittance



Coloured



Opaque Smoked Grey This product can be customised with a range of optional fixtures. If you have any futher bespoke requirements **get in touch**, our sales team will be happy to help.



Surface mount / Root fixed







enquiries@baileystreetscene.co.uk www.baileystreetscene.co.uk






### **Brighton Shelter**

The Brighton is a functional, versatile steel frame and timber outdoor shelter, whose looks give it an appeal in a number of outdoor environments. It's made of galvanised steel and a powder coated frame, with timber cladding to the rear and two sides - giving it a classic, stylish look.

It has a PET roof with guttering to the rear with 1 outlet and is surface mounted, offering smokers protection from the wind and rain whilst at the same time complementing the landscape surrounding any building. Check out our range of cigarette bins to complement your shelter.

L: 3000mm x D: 2000mm x H: 2300mm to Front, 2100mm to Rear





## Steel Available in the options below; for further details on our steel visit our materiality page >>





### Materials, Finishes & Options **Timber**Available in the options below; for further details on our **timber** visit our **materiality page >>**



Douglas Fir



Iroko Sapele











Cigarette Bins Bespoke sizes



enquiries@baileystreetscene.co.uk www.baileystreetscene.co.uk





#### **Hollins Shelter**

The Hollins Shelter has multi-uses. It can be used for a variety of outdoor areas such as Playgrounds, walkways, cycle parking bays and bus stops.

The Hollins features a cantilevered design with a sturdy roof section featuring integral guttering for waste water discharge. The steel frame is hot dip galvanised to BS EN ISO 1461, can be powder coated.

Sides and rear clad in perforated Galvanised and Powder Coated steel panels.

Roof clad in coloured multiwall polycarbonate sheets

All our Shelters can be manufactured to be BREEAM compliant.

L: 2310mm x D: 1480mm x H: 2200mm

**TECHNICAL DRAWINGS AVAILABLE ON** REQUEST

PLEASE CONTACT **OUR SALES TEAM** 

#### Materials, Finishes & Options

Steel
Available in the options below;
for further details on our steel visit our materiality page >>







80% light transmittance



Coloured



Opaque



Smoked Grey



Surface Mount / Root fixed





Bespoke sizes





enquiries@baileystreetscene.co.uk www.baileystreetscene.co.uk





### **School Shelters**

Bailey Streetscene have a number of quality playground designers meaning that bespoke in-house capacity playground shelters and canopies can be tailor made to provide your school with the perfect outdoor shelter solution.

Children are kept safe, dry and protected from the sun due to the roofing panels which filter out harmful UV sunlight, protecting them all year long. All our shelters and canopies are designed to allow full visibility, avoiding unwanted potential hiding places.

Outdoor classrooms for play and curriculum work can be designed with the provision of roller shutter doors and panels fitted to basic canopies providing the ultimate flexibility of a warm and pleasant classroom protected against inclement weather and a fresh air environment when the weather allows during school time. After-school time with the shutters closed and locked, the area becomes part of a secure establishment.

Shelters offer affordable protection from the elements not only for outdoor learning but also for parents collecting their children from school too. Most playground shelters include seating but this is optional.

Varying Heights and Styles



Materials, Finishes & Options



enquiries@baileystreetscene.co.uk www.baileystreetscene.co.uk





### **Hollins Shelter**

The Hollins Shelter has multi-uses. It can be used for a variety of outdoor areas such as Playgrounds, walkways, cycle parking bays and bus stops.

The Hollins features a cantilevered design with a sturdy roof section featuring integral guttering for waste water discharge. The steel frame is hot dip galvanised to BS EN ISO 1461, can be powder coated.

Sides and rear clad in perforated Galvanised and Powder Coated steel panels.

Roof clad in coloured multiwall polycarbonate sheets

All our Shelters can be manufactured to be BREEAM compliant.

L: 2310mm x D: 1480mm x H: 2200mm


**TECHNICAL DRAWINGS AVAILABLE ON** REQUEST

PLEASE CONTACT **OUR SALES TEAM** 

### Materials, Finishes & Options

Steel
Available in the options below;
for further details on our steel visit our materiality page >>







Plastic
Available in the options below;
for further details on our Plastic visit our materiality page >>



80% light transmittance



Coloured



Opaque



Smoked Grey



Surface Mount / Root fixed





Bespoke sizes





enquiries@baileystreetscene.co.uk www.baileystreetscene.co.uk





### **Douro Bus Shelter**

The Douro Bus Shelter is available as a 2.5 metre version or a 5.0 metre version; both versions include shatter resistant safety glass on the back and one side. The frame is 76mm diameter aluminium tube with additional decorative features. The glass is fixed with cast aluminium clamping devices for easy replacement.

The roof comprises of three curved aluminium profile arcs, two aluminium cross beams 40mm x 60mm x 3mm and two aluminium profiled rain water gutters. The canopy is 6mm translucent cellular polycarbonate that is impact and fire resistant with a UV protection. The canopy is inserted in to the gutters and between the curved aluminium profile roof bows.

Available painted in any of our RAL colours. Assembly and installation instructions supplied.

L: 2500mm / 5000mm

**TECHNICAL DRAWINGS AVAILABLE ON** REQUEST

PLEASE CONTACT **OUR SALES TEAM** 

### Materials, Finishes & Options







Bespoke sizes





enquiries@baileystreetscene.co.uk www.baileystreetscene.co.uk





### **Universal Buggy Shelter**

Absolutely perfect for nursery schools, public parks or any outdoor space that hosts buggies, the Universal Buggy Shelter makes an ideal buggy storage station capable of holding up to 10 buggies. The 2180mm internal head height allows users clear access to the entire shelter, and added security comes from the integral lock rail to which buggies can be secured.

It's constructed from steel box section and the entire unit is hot dipped galvanised to BS EN ISO 1461 as standard, can be powder coated. The structure is clad with 10 year UV stable PETG sheeting, ensuring you get a dependable, durable shelter.

The standard 4m shelters can be extended using the modular 4m extension units to suit your requirements. All our Shelters can be manufactured to be BREEAM compliant.

L: 4100mm x D: 2040mm x H: 2180mm

### TECHNICAL DRAWINGS **AVAILABLE ON REQUEST**

PLEASE CONTACT OUR **SALES TEAM** 

### Materials, Finishes & Options

Steel
Available in the options below;
for further details on our steel visit our materiality page >>





Plastic
Available in the options below;
for further details on our Plastic visit our materiality page >> Standard Premium



80% light transmittance



Coloured



Opaque Smoked Grey This product can be customised with a range of optional fixtures. If you have any futher bespoke requirements **get in touch**, our sales team will be happy to help.



Surface mount / Root fixed







enquiries@baileystreetscene.co.uk www.baileystreetscene.co.uk





### **Bromley Bus Shelter**

When you are on a tight budget but you cannot compromise on quality or coverage the Bromley Bus Shelter is the ideal solution.

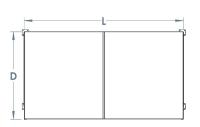
The Bromley Bus shelter's steel frame is hot dipped galvanised, can be powder coated, and clad with 10 year UV stable 4mm PET clear sheeting. PETG end panels are also available.

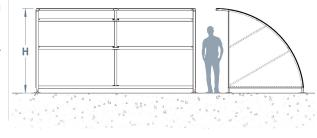
Now available in grade 304 stainless steel or 316 stainless steel for more aggressive environments such as industrial or coastal areas with a brushed satin finish.

Available as a standalone shelter or extendable by 4 metre units to suit your requirements, includes an integral perch bench.

All our Shelters can be manufactured to be BREEAM compliant.

L: 4100mm x H: 2100mm x Roof Coverage: 2210mm





## **Steel**Available in the options below; for further details on our **steel** visit our **materiality page >>**







### Materials, Finishes & Options

Plastic
Available in the options below;
for further details on our Plastic visit our materiality page >>

Standard

80% light transmittance



Coloured



Opaque



Smoked Grey



Surface mount / Root fixed



Notice Boards



Bespoke sizes





enquiries@baileystreetscene.co.uk www.baileystreetscene.co.uk





### Stoke Shelter


The Stoke Shelter is the latest addition to our range of economy shelters and it's a really popular one too due to its versatility. It suits all environments and offers an economical solution to your cycle parking requirements. Its modular design allows the shelter to be available in any length to suit your requirements, and the shelter can also be adapted to become a secure cycle compound.


Manufactured in the UK, the robust design acts against vandalism and can be made to suit BREEAM requirements, and it's available from stock in multiples of 4 metre bays.

Hot dipped galvanised to BS EN ISO 1461:2009, 4mm Clear PET cladding available

both roof and end panels.

L: 4100mm x D: 2100mm x H: 2150mm





### **Steel**Available in the options below; for further details on our **steel** visit our **materiality page >>**



Galvanised



### Materials, Finishes & Options

Plastic
Available in the options below;
for further details on our Plastic visit our materiality page >>



80% light transmittance



Coloured



Opaque

Smoked Grey



Surface Mount / Root fixed





Bespoke sizes







enquiries@baileystreetscene.co.uk www.baileystreetscene.co.uk





### **Hollins Shelter**

The Hollins Shelter has multi-uses. It can be used for a variety of outdoor areas such as Playgrounds, walkways, cycle parking bays and bus stops.

The Hollins features a cantilevered design with a sturdy roof section featuring integral guttering for waste water discharge. The steel frame is hot dip galvanised to BS EN ISO 1461, can be powder coated.

Sides and rear clad in perforated Galvanised and Powder Coated steel panels.

Roof clad in coloured multiwall polycarbonate sheets

All our Shelters can be manufactured to be BREEAM compliant.

L: 2310mm x D: 1480mm x H: 2200mm


**TECHNICAL DRAWINGS AVAILABLE ON** REQUEST

PLEASE CONTACT **OUR SALES TEAM** 

### Materials, Finishes & Options

Steel
Available in the options below;
for further details on our steel visit our materiality page >>







Plastic
Available in the options below;
for further details on our Plastic visit our materiality page >>



80% light transmittance



Coloured



Opaque



Smoked Grey



Surface Mount / Root fixed





Bespoke sizes





enquiries@baileystreetscene.co.uk www.baileystreetscene.co.uk





### **Eco Cycle Stand**

Manufactured to suit your requirements, this is a hard-wearing and space-saving product and really popular with our clients and customers. The Eco Cycle Stand is manufactured from galvanised steel tubing and is useable from both sides, making it great for schools or any other environment where lots of cycles are stored.

It's suitable for all types of bikes including mountain bikes, and can be freestanding or anchored to the ground using the pre-drilled 13mm holes on end plates.

Manufactured to suit customer requirements

**TECHNICAL DRAWINGS AVAILABLE ON** REQUEST

PLEASE CONTACT **OUR SALES TEAM** 

### Materials, Finishes & Options

Steel
Available in the options below;
for further details on our steel visit our materiality page >>



Galvanised







Colours

Jet black



Available in a huge range of RAL colours.









enquiries@baileystreetscene.co.uk www.baileystreetscene.co.uk



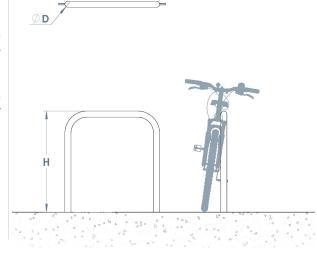


### Stainless Steel Sheffield Cycle Stand

Simplicity is the key here, as our massively popular root fixed Stainless Steel Sheffield Cycle Stand's basic design allows it to be used in any urban and rural landscape. It's a really cost-effective way to cater for your cycle users. It comes manufactured from grade 304 stainless steel or 316 stainless steel for more aggressive environments such as industrial or coastal areas.

Named after the Steel City, this cycle stand features a brushed satin finish as standard or has the option of a bright polish finish; it's also root fixed as standard or base plated for surface fixing.

H: 800mm x L: 715mm x Dia: 48mm



## Materials, Finishes & Options **Fixtures**This product can be customised with a range of optional fixtures. If you have any futher bespoke requirements **get in touch**, our sales team will be happy to help.

Stainless steel
Available in the options below; for further details on our stainless steel visit our materiality page >>



Brushed satin









Surface Mount / Root fixed





Custom decals





enquiries@baileystreetscene.co.uk www.baileystreetscene.co.uk





### Infinite Modular Cycle Stand

If you want a durable, cost-efficient cycle stand, then the Infinite Modular Cycle Stand is a great solution to your cycle storage requirements. The 3-space standard module can be infinitely extended using additional 2-space modules as required, giving you continuity of look and feel within your outdoor or sheltered space.

The Infinite Modular Cycle Stand is surface mounted and manufactured from mild steel and then galvanised. Horizontal rails are 35mm with 16mm diameter stand in tubes, and there is a space of 50mm which allows all types of bikes to be used.

L: 786mm x Dia: 35mm



# **Steel**Available in the options below; for further details on our **steel** visit our **materiality page >>**

# Standard

Galvanised Powder coated







### Materials, Finishes & Options

### Colours

Available in a huge range of RAL colours.

Our most popular colours are;







White



enquiries@baileystreetscene.co.uk www.baileystreetscene.co.uk





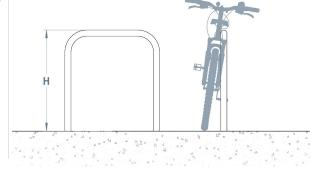
### **Sheffield Cycle Stand**

Simplicity is the key here, as our massively popular root fixed Sheffield Cycle Stand's basic design allows it to be used in any urban and rural landscape. It's a really cost-effective way to cater for your cycle users.

Named after the Steel City, you won't be surprised to hear that this is manufactured from mild steel and hot dipped galvanised as standard - and with powder coating to most BS or RAL colours available, as well as the option of being surface mounted.

H: 800mm x L: 750mm x Dia: 48mm





### **Steel**Available in the options below; for further details on our **steel** visit our **materiality page >>**



Galvanised







### Materials, Finishes & Options

### Colours

Available in a huge range of RAL colours.

Our most popular colours are;









Fixtures
This product can be customised with a range of optional fixtures. If you have any futher bespoke requirements get in touch, our sales team will be happy to help.









Surface Mount / Root fixed

Custom decals

Midrail

### **→** +44(0)1625 855 900



enquiries@baileystreetscene.co.uk www.baileystreetscene.co.uk






### Sheffield Toastrack Cycle Stand

The Sheffield Toastrack is our most popular cycle rack. It holds 10 bikes as standard and can be used as a stand-alone product or installed within a cycle shelter, which is always a popular choice to save space.

Manufactured from mild steel and hot dipped galvanised as standard, and optional powder coating to most BS or RAL colours, this is available in grade 304 stainless steel or 316 stainless steel for when you need a cycle stand to battle the elements or be placed in more aggressive environments such as industrial or coastal areas. Brush satin finish.

L: 3070mm x D: 750mm x H: 800mm x Dia: 48mm



### Materials, Finishes & Options

**Steel**Available in the options below; for further details on our **steel** visit our **materiality page >>** 



Powder coated





Available in a huge range of RAL colours. Our most popular colours are;



Colours









enquiries@baileystreetscene.co.uk www.baileystreetscene.co.uk





### Stainless Sheffield Cycle Stand Surface Mounted

Named after the Steel City, simplicity is the key here, as our massively popular surface mounted Sheffield Cycle Stand is manufactured from grade 304 stainless steel or 316 stainless steel for more aggressive environments such as industrial or coastal areas, both with a brushed satin finish as standard or a bright polished finish.

The design allows this cycle stand to be used in any urban and rural landscape. It's a really cost-effective way to cater for your cycle users.

H: 800mm x L: 715mm x Dia: 48mm

**TECHNICAL DRAWINGS AVAILABLE ON REQUEST** 

PLEASE CONTACT **OUR SALES TEAM** 

### Materials, Finishes & Options

**Fixtures**This product can be customised with a range of optional fixtures. If you have any futher bespoke requirements **get in touch**, our sales team will be happy to help.

Stainless steel Available in the options below; for further details on our stainless steel visit our materiality page >>









Surface Mount / Root fixed





Custom decals





enquiries@baileystreetscene.co.uk www.baileystreetscene.co.uk





### Fin Cycle Stand

The Fin Cycle Stand is manufactured from 48mm grade 304 stainless steel, or grade 316 stainless steel for more aggressive environments such as industrial or coastal areas, and hot dipped galvanised as standard. Brushed satin finish available.

Whilst tough and heard-wearing, this fin shaped cycle stand comes root fixed as standard with the option of surface mounted, and can be powder coated to most BS or RAL colours.

L: 935mm x H: 800mm x Dia: 48mm

**TECHNICAL DRAWINGS AVAILABLE ON** REQUEST

PLEASE CONTACT **OUR SALES TEAM** 

### Materials, Finishes & Options

**Steel**Available in the options below; for further details on our **steel** visit our **materiality page >>** 



Galvanised















White



Surface mount / Root fixed



enquiries@baileystreetscene.co.uk www.baileystreetscene.co.uk





### **Sheffield Cycle Stand Surface Mounted**

The Surface Mounted Sheffield Cycle Stand is one of the most popular cycle stands, simple design allows this cycle stand to be used in urban and rural landscapes.

Manufactured from mild steel and the hot dipped galvanised as standard. Powder coating to most BS or RAL colours available.

H: 800mm x I: 750mm x Dia: 48mm

**TECHNICAL DRAWINGS AVAILABLE ON** REQUEST

**PLEASE CONTACT OUR SALES TEAM** 

### Materials, Finishes & Options

**Steel**Available in the options below; for further details on our **steel** visit our **materiality page >>** 



Galvanised

Powder coated







Colours

Jet black



Available in a huge range of RAL colours.












Custom decals



Midrail



enquiries@baileystreetscene.co.uk www.baileystreetscene.co.uk





### 6 Space Cycle Stand

If you're looking for a cost-effective, multi-cycle storage option, then the 6 Space Cycle Stand is an excellent choice. Manufactured from galvanised steel as standard complete with black painted cast aluminium post caps, the 6 racks give an excellent wheel grip and are evenly positioned apart which allows for optimum use of space.

You also get the option of either the product being free standing or anchored to the ground via 10mm pre-drilled (bolts not supplied), and it also has the optional extras of being manufactured as a double-sided version offering 12 cycle spaces.

L: 2152mm x H: 465mm

**TECHNICAL DRAWINGS AVAILABLE ON** REQUEST

PLEASE CONTACT **OUR SALES TEAM** 

### Materials, Finishes & Options

Steel
Available in the options below;
for further details on our steel visit our materiality page >>



Galvanised









Available in a huge range of RAL colours.

Jet black Graphite



Ultramarine White



Surface mount / Root fixed



enquiries@baileystreetscene.co.uk www.baileystreetscene.co.uk





### **Extreme Plastic Lockers**

Suitable for both indoor and outdoor use, our Extreme Plastic Lockers will save you valuable indoor space and utilise outdoor space. These are absolutely ideal for outdoor shelter applications as they are manufactured from a high-density polyethylene material making them robust, hygienic and vandal resistant.

Available in various colours and sizes, a sloping top deters accumulation of litter, while all lockers have a grey body and are fitted with either cam lock with two keys or hasp and staple lock as standard, with three lock types available. They also come complete with a strong hinge and can easily be stacked.

L: 320mm x D: 460mm x H: 450mm / 600mm / 900mm

**TECHNICAL DRAWINGS AVAILABLE ON** REQUEST

PLEASE CONTACT **OUR SALES TEAM** 

Materials, Finishes & Options



enquiries@baileystreetscene.co.uk www.baileystreetscene.co.uk





### Stainless Steel Fin Cycle Stand

The Stainless Steel Fin Cycle Stand is manufactured from 48mm grade 304 stainless steel or grade 316 for more aggressive environments such as industrial or coastal areas. Whilst tough and heard-wearing, this fin shaped cycle stand comes with a brushed satin finish as standard, and there is a bright polished finish available too.

Root fixed, also available as surface mounted.

H: 800mm x D: 935mm x Dia: 48mm



### Materials, Finishes & Options

**Fixtures**This product can be customised with a range of optional fixtures. If you have any futher bespoke requirements **get in touch**, our sales team will be happy to help.

Stainless steel Available in the options below; for further details on our stainless steel visit our materiality page >>













enquiries@baileystreetscene.co.uk www.baileystreetscene.co.uk





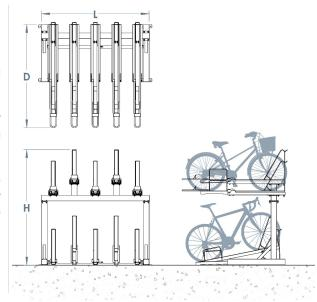
### Newborough Two Tier System

Where space really is a premium and you need a cycle rack to accommodate a higher number of bikes into a limited space without compromising on security and safety - then you need the Newborough Two Tier System.

It's an extremely cost-effective system, especially popular within high density population areas such as inner city apartment blocks, offices and stations, and can be used to help demonstrate compliance with BREEAM, too.

Manufactured from mild steel and the hot dipped galvanised as standard, the racks are designed for a long tough life of heavy use, with minimum maintenance required; and with a unique patented safety feature it ensures the racks are safe, secure and easy to use.

L: 1950mm x D:1800mm x H: 2200mm



### **Steel**Available in the options below; for further details on our **steel** visit our **materiality page >>**

### Standard



Galvanised

### Materials, Finishes & Options









enquiries@baileystreetscene.co.uk www.baileystreetscene.co.uk



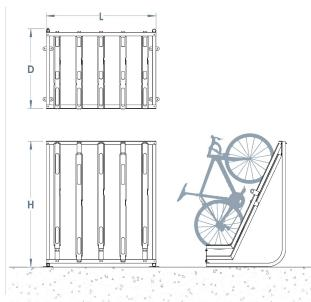


### Semi Vertical Cycle Rack

A superb space-saver, the Semi Vertical Cycle Rack is a simple space saving product ideal for high-density population areas such as stations, offices, shopping centres, car parks, universities and high streets - and can be used to help demonstrate compliance with BREEAM.

The racks are designed for a long tough life of heavy use, with minimum maintenance required and the bicycles can be secured with both front and rear wheels as well as a central locking loop. The Semi Vertical Cycle Rack is manufactured from mild steel and then hot dipped galvanised as standard, making it a flexible and extremely durable cycle storage solution.

L: 305mm x D: 1052mm x H: 1870mm



## **Steel**Available in the options below; for further details on our **steel** visit our **materiality page >>**

# Standard

Galvanised







### Materials, Finishes & Options

### Colours

Available in a huge range of RAL colours.

Our most popular colours are;











enquiries@baileystreetscene.co.uk www.baileystreetscene.co.uk





### 6 Space High Low Cycle Stand

If you want a cycle stand which provides optimum use of space then this is a great choice. The 6 Space High Low Cycle Stand allows access from both sides to ensure the handlebars do not entangle, and it comes galvanised as standard with optional powder coated finish in our range of RAL colours, and has excellent wheel grip too.

This cycle stand gives the safety and security that cycle users are looking for, whilst you are providing an attractive, durable product to offer just that. There is a real need for outdoor spaces to provide the products to ensure increased security for cycle owners, and the 6 Space High Low Cycle Stand allows you to do this.

L: 1980mm x D: 550mm x H: 338mm

**TECHNICAL DRAWINGS AVAILABLE ON** REQUEST

PLEASE CONTACT **OUR SALES TEAM** 

### Materials, Finishes & Options

Steel
Available in the options below;
for further details on our steel visit our materiality page >>



Powder coated









Available in a huge range of RAL colours.





White

**Fixtures**This product can be customised with a range of optional fixtures. If you have any futher bespoke requirements **get in touch**, our sales team will be happy to help.











Midrail

Colours

Jet black